

Building evidence for conservation globally



Open Access

10.11609/jott.2021.13.12.19675-19886 www.threatenedtaza.org

26 October 2021 (Online & Print) Vol. 13 | No. 12 | Pages: 19675–19886

> 155N 0974-7907 (Online) 155N 0974-7893 (Print)



Publisher

Wildlife Information Liaison Development Society www.wild.zooreach.org

Host **Zoo Outreach Organization** www.zooreach.org

No. 12, Thiruvannamalai Nagar, Saravanampatti - Kalapatti Road, Saravanampatti, Coimbatore, Tamil Nadu 641035, India

Ph: +91 9385339863 | www.threatenedtaxa.org

Email: sanjay@threatenedtaxa.org

#### EDITORS

#### Founder & Chief Editor

Dr. Sanjay Molur

Wildlife Information Liaison Development (WILD) Society & Zoo Outreach Organization (ZOO), 12 Thiruvannamalai Nagar, Saravanampatti, Coimbatore, Tamil Nadu 641035, India

## **Deputy Chief Editor**

Dr. Neelesh Dahanukar Noida, Uttar Pradesh, India

#### Managing Editor

Mr. B. Ravichandran, WILD/ZOO, Coimbatore, India

#### Associate Editors

Dr. Mandar Paingankar, Government Science College Gadchiroli, Maharashtra 442605, India Dr. Ulrike Streicher, Wildlife Veterinarian, Eugene, Oregon, USA Ms. Privanka Iver. ZOO/WILD. Coimbatore. Tamil Nadu 641035. India Dr. B.A. Daniel, ZOO/WILD, Coimbatore, Tamil Nadu 641035, India

#### **Editorial Board**

Dr. Russel Mittermeier

Executive Vice Chair, Conservation International, Arlington, Virginia 22202, USA

#### Prof. Mewa Singh Ph.D., FASc, FNA, FNASc, FNAPsy

Ramanna Fellow and Life-Long Distinguished Professor, Biopsychology Laboratory, and Institute of Excellence, University of Mysore, Mysuru, Karnataka 570006, India; Honorary Professor, Jawaharlal Nehru Centre for Advanced Scientific Research, Bangalore; and Adjunct Professor, National Institute of Advanced Studies, Bangalore

#### Stephen D. Nash

Scientific Illustrator, Conservation International, Dept. of Anatomical Sciences. Health Sciences Center, T-8, Room 045, Stony Brook University, Stony Brook, NY 11794-8081, USA

**Dr. Fred Pluthero** 

#### Toronto, Canada

Dr. Priya Davidar

Sigur Nature Trust, Chadapatti, Mavinhalla PO, Nilgiris, Tamil Nadu 643223, India

#### **Dr. Martin Fisher**

Senior Associate Professor, Battcock Centre for Experimental Astrophysics, Cavendish Laboratory, JJ Thomson Avenue, Cambridge CB3 OHE, UK

#### **Dr. John Fellowes**

Honorary Assistant Professor, The Kadoorie Institute, 8/F, T.T. Tsui Building, The University of Hong Kong, Pokfulam Road, Hong Kong

#### Prof. Dr. Mirco Solé

Universidade Estadual de Santa Cruz, Departamento de Ciências Biológicas, Vice-coordenador do Programa de Pós-Graduação em Zoologia, Rodovia Ilhéus/Itabuna, Km 16 (45662-000) Salobrinho. Ilhéus - Bahia - Brasil

#### Dr. Rajeev Raghavan

Professor of Taxonomy, Kerala University of Fisheries & Ocean Studies, Kochi, Kerala, India

## **English Editors**

Mrs. Mira Bhojwani, Pune, India Dr. Fred Pluthero, Toronto, Canada Mr. P. Ilangovan, Chennai, India

#### Web Maintenance

Mrs. Latha G. Ravikumar, ZOO/WILD, Coimbatore, India Typesetting

### Mr. Arul Jagadish. ZOO, Coimbatore, India Mrs. Radhika, ZOO, Coimbatore, India

Mrs. Geetha, ZOO, Coimbatore India

Fundraising/Communications Mrs. Payal B. Molur, Coimbatore, India Subject Editors 2018–2020

#### Fungi

Dr. B. Shivaraju, Bengaluru, Karnataka, India

- Dr. R.K. Verma, Tropical Forest Research Institute, Jabalpur, India
- Dr. Vatsavaya S. Raju, Kakatiay University, Warangal, Andhra Pradesh, India

Dr. M. Krishnappa, Jnana Sahyadri, Kuvempu University, Shimoga, Karnataka, India Dr. K.R. Sridhar, Mangalore University, Mangalagangotri, Mangalore, Karnataka, India

Dr. Gunjan Biswas, Vidyasagar University, Midnapore, West Bengal, India

#### Plants

- Dr. G.P. Sinha, Botanical Survey of India, Allahabad, India
- Dr. N.P. Balakrishnan, Ret. Joint Director, BSI, Coimbatore, India
- Dr. Shonil Bhagwat, Open University and University of Oxford, UK Prof. D.J. Bhat, Retd. Professor, Goa University, Goa, India
- Dr. Ferdinando Boero, Università del Salento, Lecce, Italy
- Dr. Dale R. Calder, Royal Ontaro Museum, Toronto, Ontario, Canada
- Dr. Cleofas Cervancia, Univ. of Philippines Los Baños College Laguna, Philippines
- Dr. F.B. Vincent Florens, University of Mauritius, Mauritius
- Dr. Merlin Franco, Curtin University, Malaysia
- Dr. V. Irudayaraj, St. Xavier's College, Palayamkottai, Tamil Nadu, India
- Dr. B.S. Kholia, Botanical Survey of India, Gangtok, Sikkim, India
- Dr. Pankaj Kumar, Kadoorie Farm and Botanic Garden Corporation, Hong Kong S.A.R., China
- Dr. V. Sampath Kumar, Botanical Survey of India, Howrah, West Bengal, India
- Dr. A.J. Solomon Raju, Andhra University, Visakhapatnam, India Dr. Vijayasankar Raman, University of Mississippi, USA
- Dr. B. Ravi Prasad Rao, Sri Krishnadevaraya University, Anantpur, India Dr. K. Ravikumar, FRLHT, Bengaluru, Karnataka, India
- Dr. Aparna Watve, Pune, Maharashtra, India
- Dr. Qiang Liu, Xishuangbanna Tropical Botanical Garden, Yunnan, China
- Dr. Noor Azhar Mohamed Shazili, Universiti Malaysia Terengganu, Kuala Terengganu, Malaysia
- Dr. M.K. Vasudeva Rao, Shiv Ranjani Housing Society, Pune, Maharashtra, India
- Prof. A.J. Solomon Raju, Andhra University, Visakhapatnam, India
- Dr. Mandar Datar, Agharkar Research Institute, Pune, Maharashtra, India
- Dr. M.K. Janarthanam, Goa University, Goa, India
- Dr. K. Karthigevan, Botanical Survey of India, India
- Dr. Errol Vela, University of Montpellier, Montpellier, France
- Dr. P. Lakshminarasimhan, Botanical Survey of India, Howrah, India
- Dr. Larry R. Noblick, Montgomery Botanical Center, Miami, USA
- Dr. K. Haridasan, Pallavur, Palakkad District, Kerala, India
- Dr. Analinda Manila-Fajard, University of the Philippines Los Banos, Laguna, Philippines
- Dr. P.A. Sinu, Central University of Kerala, Kasaragod, Kerala, India
- Dr. Afroz Alam, Banasthali Vidyapith (accredited A grade by NAAC), Rajasthan, India
- Dr. K.P. Rajesh, Zamorin's Guruvayurappan College, GA College PO, Kozhikode, Kerala, India Dr. David E. Boufford, Harvard University Herbaria, Cambridge, MA 02138-2020, USA
- Dr. Ritesh Kumar Choudhary, Agharkar Research Institute, Pune, Maharashtra, India
- Dr. Navendu Page, Wildlife Institute of India, Chandrabani, Dehradun, Uttarakhand, India

#### Invertebrates

- Dr. R.K. Avasthi, Rohtak University, Haryana, India
- Dr. D.B. Bastawade, Maharashtra, India
- Dr. Partha Pratim Bhattacharjee, Tripura University, Suryamaninagar, India
- Dr. Kailash Chandra, Zoological Survey of India, Jabalpur, Madhya Pradesh, India
- Dr. Ansie Dippenaar-Schoeman, University of Pretoria, Queenswood, South Africa Dr. Rory Dow, National Museum of natural History Naturalis, The Netherlands
- Dr. Brian Fisher, California Academy of Sciences, USA Dr. Richard Gallon, llandudno, North Wales, LL30 1UP
- Dr. Hemant V. Ghate, Modern College, Pune, India
- Dr. M. Monwar Hossain, Jahangirnagar University, Dhaka, Bangladesh
- Mr. Jatishwor Singh Irungbam, Biology Centre CAS, Branišovská, Czech Republic.

continued on the back inside cover

- Dr. Jan J. Kitching, Natural History Museum, Cromwell Road, UK
- Dr. George Mathew, Kerala Forest Research Institute, Peechi, India
- Dr. John Noyes, Natural History Museum, London, UK

For Focus, Scope, Aims, and Policies, visit https://threatenedtaxa.org/index.php/JoTT/aims\_scope For Article Submission Guidelines, visit https://threatenedtaxa.org/index.php/JoTT/about/submissions For Policies against Scientific Misconduct, visit https://threatenedtaxa.org/index.php/JoTT/policies\_various

Caption: Stripe-backed Weasel Mustela strigidorsa. Medium-digital, Software-procreate, Device-iPad + Apple pencil © Dhanush Shetty. 
 Journal of Threatened Taxa | www.threatenedtaxa.org | 26 October 2021 | 13(12): 19791–19798

 ISSN 0974-7907 (Online) | ISSN 0974-7893 (Print)

 https://doi.org/10.11609/jott.7018.13.12.19791-19798

 #7018 | Received 22 December 2020 | Final received 14 February 2021 | Finally accepted 15 September 2021



## Population status of *Heritiera fomes* Buch.-Ham., a threatened species from Mahanadi Mangrove Wetland, India

## Sudam Charan Sahu<sup>1</sup>, Manas Ranjan Mohanta<sup>2</sup> & N.H. Ravindranath<sup>3</sup>

<sup>1,2</sup> Maharaja Sriram Chandra Bhanjadeo University (Erstwhile North Orissa University), Baripada, Odisha 757003, India.
<sup>3</sup> Centre for Sustainable Technologies, Indian Institute of Science, Bengaluru, Karnataka 560012, India.
<sup>1</sup> sudamsahu.bdk@gmail.com (corresponding author), <sup>2</sup> manasranjan.mrm@gmail.com, <sup>3</sup> ravi@ces.iisc.ernet.in

**Abstract:** *Heritiera fomes* Buch.-Ham. is assessed as an endangered mangrove species by IUCN, and information on population status is lacking. The present study assesses the status of *H. fomes* in Mahanadi Mangrove Wetland on the east coast of India. Three forest blocks were selected and sampled for this study. Among these, the mean girth at breast height (GBH) of *H. fomes* was the highest in Hetamundia (HD) forest block. GBH of *H. fomes* was inversely proportional to the cumulative disturbance index (R<sup>2</sup>= 0.7244, p value <0.005). The relative density was maximum for *H. fomes* (56%) at Bhitarkharnasi (BK), and for *Excoecaria agallocha* at Hetamundia (HD; 35%) & Kansaridia (KD; 54%), respectively. *Excoecaria agallocha* is a dominant species possibly impacting natural populations of *H. fomes*. Climate change and rising sea levels may also negatively affect the existence of this species. Therefore, appropriate strategies should be taken for conservation of this globally threatened mangrove species prior to its extinction.

Keywords: Conservation, disturbance index, diversity indices, East Coast of India, relative density, threatened mangroves.

#### Editor: Anonymity requested.

Date of publication: 26 October 2021 (online & print)

Citation: Sahu, S.C., M.R. Mohanta & N.H. Ravindranath (2021). Population status of *Heritiera fomes* Buch.-Ham., a threatened species from Mahanadi Mangrove Wetland, India. *Journal of Threatened Taxa* 13(12): 19791–19798. https://doi.org/10.11609/jott.7018.13.12.19791-19798

**Copyright:** © Sahu et al 2021. Creative Commons Attribution 4.0 International License. JoTT allows unrestricted use, reproduction, and distribution of this article in any medium by providing adequate credit to the author(s) and the source of publication.

Funding: SERB, Department of Science and Technology, Government of India [Project file No. SB/FT/LS- 122/2012].

Competing interests: The authors declare no competing interests.

Author details: SUDAM CHARAN SAHU, MSc, PhD, F.I.A.T. is working as an assistant professor in the Department of Botany, Maharaja Sriram Chandra Bhanjadeo University, Baripada (Odisha), India. His specialization and research fields include plant taxonomy, ethnobotany, forest ecology, climate change and biodiversity conservation. He is recognized as Fellow of Indian Association for Angiosperm Taxonomy. MANAS RANJAN MOHANTA (MSc, MPhil in Botany) is doing his PhD in botany at Maharaja Sriram Chandra Bhanjadeo University, Odisha, since 2017. He is an active researcher in the field of biodiversity, ecology and climate change. PROF. N.H. RAVINDRANATH is working as professor (Retd.) in the Centre for Sustainable Technologies, Indian Institute of Science Bangalore, India. He focused his research, advocacy and publications on various dimensions of climate change -mitigation assessment, impact of climate change and vulnerability assessment in forest and agro-ecosystems, adaptation and climate resilience, forest ecology, CDM and REDD+ Projects.

Author contribution: Study design: NHR, SCS. Fieldwork: SCS, MRM. Data analysis: SCS Writing: SCS, MRM Feedback: NHR, SCS.

Acknowledgements: We are thankful to the SERB, Department of Science and Technology, Government of India for necessary funding and the forest department, Government of Odisha, for allowing to work inside the forest.



## INTRODUCTION

Mangrove ecosystems are important with respect to their contribution towards biodiversity, carbon storage, ecosystem balance, prevention of soil erosion, economic development, health care and protection against natural calamities (Ellison 2008). Mangrove flora are major reservoirs of biological carbon that contribute significantly towards mitigation of climate change (Mohanta et al. 2020). The social economy in coastal areas is highly dependent on vegetation directly or indirectly through fishing activity, tourism, and medication (Alongi 2008).

Lack of conservation and protection of mangrove habitats in recent decades has resulted in sparse distribution of species and regional extinctions; 35% of mangrove area was lost between 1980–1990 alone worldwide (Valiela et al. 2001). However, an increase in land cover by mangroves has been observed over the last few years in some Indian states, including Maharashtra, Gujrat, Odisha, and Andhra Pradesh (ISFR 2017; Khare & Shah 2019). Odisha has 243 km<sup>2</sup> under mangrove vegetation in the coastal districts of Balasore, Bhadrak, Jagatsinghpr, Kendrapara, and Puri (ISFR 2017).

Information on threatened species is needed for formulation of conservation policies helpful in defining marine protected areas and resource utilization for coastal development (Polidoro et al. 2010). Studies of distribution, ecology, adaptation, and threat assessment are all prerequisites for effective management of resources in general, and threatened species in particular (Lewis et al. 2016; George et al. 2019). Recent global assessment reveals that 16% of total species of mangrove (70) are under threat of extinction.

In India, two species, Heritiera fomes Buch.-Ham. (Endangered) and Sonneratia griffithii Kurz (Critically Endangered) are under the IUCN category of threatened species (Polidoro et al. 2010). H. fomes (Sterculiaceae) is native to India, Bangladesh, Malaysia, Myanmar, and Thailand. In India, it is found only in the Sundarbans in West Bengal, and Bhitarkanika (abundant) and Mahanadi Mangrove Wetland (MMW; rare) in Odisha. H. fomes is locally called 'Bada Sundari' in Odisha. It mostly grows towards landward in low saline (5–15 PSU) habitats with fresh water association in upstream estuarine zones and in high intertidal regions. Climate change, sea level rise and salinification of coastal habitats have had adverse effects on sustainability of this species in different habitats. Hence, it can be taken as an indicator of global climate change and sea level rise.

H. fomes is an important traditional medicinal plant,

with reported activity to treat infections and diseases including goiter, skin diseases, gastrointestinal disorders, diabetes, and cancer (Mahmud et al. 2014; Islam et al. 2019). Timbers of the plant have high utility due to their hard and elastic nature. The timbers are used as constructive material for bridges, houses, boats, and hard boards (Ghosh et al. 2004). Locally, the timber is used as fire wood as well. However, the species is disappearing due to absence of fresh water and low seed viability (Kathiresan 2010). There is chance of local extinction of H. fomes in India as populations are declining rapidly due to anthropogenic and natural pressures (Kathiresan 2010). In Bangladesh, the species is facing the problem of dieback causing a severe loss of mangroves (Hussain & Acharya 1994). Due to its threat of extinction and lack of data regarding its population structure, it is essential to assess the population status of H. fomes for further planning to conserve and manage this species.

## MATERIALS AND METHODS

### Study area

The Mahanadi mangrove wetland is located on the eastern coast of India in Kendrapara district of Odisha, which lies between 20.30-20.53 N and 86.66-86.80 E. The area is covered with dense mangrove forest which extends from Hukitola Bay (North) to Paradip Port (South). The climate of the area is generally tropical monsoon in nature, with about 2,000 mm of rainfall annually. The area faces severe cyclonic storms each year peaking during May–July and October–November. The tidal amplitude ranges as high as 6 m during monsoon and as low as 1.2 m. in dry seasons. The combination of fresh water streams and tidal water in the inter-tidal regions of the Mahanadi river mouth provide luxuriant habitats for mangrove flora. However, there is variation in the salinity level at different seasons, and areas based on the precipitation and distance from sea to river and creeks, respectively. The salinity level of water becomes higher as 11.5 to 19.9 pptv near the sea and becomes lower at interior mangrove regions (landward) as 0.3 to 0.7 pptv (Ravishankar et al. 2004). The wet land is divided into eight forest blocks, i.e., Kansaridia (KD), Bhahar Kharnasi (BK), Bhitar Kharnasi (BK), Hukitola, Jambu, Kantilo, Kendrapatia, and Hatamundia. In these forest blocks two important species Heriteira fomes and Sonneratia griffithii are found which are considered as globally threatened plant species.

### Population status of Heritiera fomes in Mahanadi Mangroves

Figure 1. Study area showing forest blocks of Mahanadi Mangrove Wetland (MMW) (Adapted from Atlas of mangrove wetlands of India, part-3, Odisha).

## Data collection

Field surveys were carried out to study the population status of H. fomes in MMW from 2013 to 2016. After searching all the forest blocks of MMW, this species was found only in three reserve forests: Bhitarkharnasi (BK), Hetamundia (HD), and Kansaridia (KD). We laid nine quadrats (20 × 20 m) in total, three in each forest block. Woody trees with GBH ≥10 cm were considered for the study. The size class wise distribution of plants was estimated considering three levels, i.e., <10 cm (lower GBH class), 10–20 cm (mid GBH class), and  $\geq$  20 cm (higher GBH class). Distributions of plants in these classes were compared to understand the future trend of distribution of the species. To study the regeneration status of H. fomes, stems <10 cm girth were counted and recorded under each plot. For studying the stem size class distribution, plants with <10 cm GBH were treated as seedlings and those of ≥10 cm GBH as trees (Pascal 1988). The global positioning system (GPS-Garmin Oregon-600) was used to record spatial location (latitude, longitude, and altitude) of each quadrat.

The data were analyzed through different diversity indices (Shannon-Weiner index and Simpson's index) and other diversity parameters (Menhinick's species richness and evenness) following Magurran (2004).

Relative density was also calculated following the formula,

Relative Density = 100\* (Density of one species/ Density of all species)

where, density was calculated as number of individuals of the species/ha.

Each forest block was observed to determine the type and level of disturbance following Tadwalkar et al. (2012). Observations were based on disease infection, cut stumps, and salinity of tidal water. These three features were measured through four levels, i.e., 0= no impact, 1= low impact, 2= moderate impact, and 3= high impact (Patwardhan et al. 2016). Cut stumps were taken as a sign of active anthropogenic disturbance whereas salinity of tidal water and disease infections were as natural disturbances. The salinity of the water was determined by following standard methodology given by APHA (2005). A cumulative disturbance index (CDI) was estimated for different forest blocks by adding these three scores. The estimated CDI were compared against other diversity parameters and mean GBH values of H. fomes in different forest blocks to evaluate the correlation between them.

Sahu et al. 🖉 🎆

## **RESULTS AND DISCUSSION**

Among eight studied forest blocks, H. fomes was found only in three: Bhitarkharnasi (BK), Hetamundia (HD), and Kansaridia (KD) reserve forests. These forest blocks comparatively represented with low salinity conditions due to absence of continuous tidal water. The cumulative species richness of all the studied plots was 10, including a single herb species named Acanthus ilicifolius L. The other woody species were H. fomes, Excoecaria agallocha L., Cynometra iripa Kostel., Xylocarpus granatum J.Koenig., Avicennia officinalis L., Phoenix palludosa Roxb., Ceriops tagal (Perr.) C.B.Rob., Pongamia pinnata (L.) Pierre, and Rhizophora apiculata Blume. H. fomes was found to occur at an altitude of 6-25 m. The detailed ecological information of sampling sites is given in Table 1. The Shannon diversity index varied among the three forest blocks as HD having the highest diversity index (1.32 ± 0.18) followed by KD  $(1.26 \pm 0.01)$  and BK  $(1.16 \pm 0.20)$  (Table 2). The overall Shannon diversity index was 1.25 ± 0.15. Simpson's Index was highest at HD (0.70  $\pm$  0.04) followed by KD (0.64 ± 0.01) and BK (0.60 ± 0.09). Here, the HD seems to have better diversity than BK but closer to the KD. The visible variation in the diversity indices values is may be due to the differences in potential threat effects or soil nutrient status or both. However, the lower diversity indices of mangrove forest compared to other tropical forests ecosystem is quite common due to lower species richness (Gevana & Pampolina 2009; Stanley & Lewis 2009; Joshi & Ghose 2014).

The total number of individuals of *H. fomes* recorded in nine plots (0.36 ha) of three forest blocks was 482, including 398 trees and 84 regenerating individuals (Seedlings). BK possessed 231 individuals followed by Sahu et al.

HD (133) and KD (118). The values of tree number in the region is quite satisfactory but number of seedlings was very low, indicated towards reduction of population size in future because the number of juveniles must exceed the number of trees to ensure population expansion (Upadhyay & Mishra 2014). Similarly, for a stable population size these numbers should be equal or nearly equal to satisfy one to one replacement condition (Upadhyay & Mishra 2014). But the cumulative result of these nine studied plots put the ratio near 5 : 1 (Tree : Seedlings), which indicates poor regeneration status of the species in the area and urgent need for conservation.

The distribution of GBH class revealed that in BK, 25 individuals had stems less than 10 cm GBH (seedlings), 78 had stems between 10-20 cm, and 128 had stems greater than 20 cm (mature trees), indicating a healthy population structure with good representation of individuals of all size classes. In HD, stems less than 10 cm GBH (seedlings) was 39 individuals followed by stems between 10-20 cm at 78 individuals and stems greater than 20 cm (mature trees) at 16 individuals. In KD, stems less than 10 cm GBH (seedlings) was 20 individuals followed by stems between 10-20 cm at 64 individuals and stems greater than 20 cm (mature trees) at 34 individuals (Figure 2). Among these three forest blocks, there was a visible difference among of matured tree numbers. BK was bearing the highest number whereas it was lowest in HD, indicating the difference in the level of potential threat among two blocks. The reason evaluated for less number of mature trees in HD was the more anthropogenic activities in the region (Highest CDI, Table 1). KD showed less number of seedlings than other forest blocks indicating poor regeneration status of H. fomes in this block. It may be due to more salinity  $(6.8 \pm 1.2 \text{ pptv})$ and disease infection. The lowest salinity level (4.7 ± 1.5

Forest block/ Plot no.	Latitude (degree, minute)	Longitude (degree minute)	Altitude (meter)	Density (ha <sup>-1</sup> )	Mean GBH	CDI
BK-1	20.393	86.719	21	2475	19.49	4
BK-2	20.364	86.719	25	1200	31.02	3
BK-3	20.371	86.726	23	2100	22.96	4
HD-1	20.352	86.767	13	1000	14.55	6
HD-2	20.355	86.768	9	1275	10.45	7
HD-3	20.35	86.765	6	1050	16.26	5
KD-1	20.368	86.763	17	1040	18.90	5
KD-2	20.369	86.719	16	925	15.40	6
KD-3	20.37	86.719	15	975	15.79	4

#### Table 1. Ecological information of study sites.

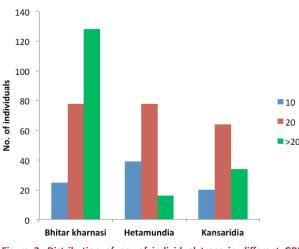
BK—BhitarKharnasi | HD—Hetamundia | KD—Kansaridia (1, 2, 3 represents sampling plots).

## Population status of Heritiera fomes in Mahanadi Mangroves

#### Table 2. Diversity indices in three forest blocks.

Diversity index	Bhitarkharnasi (BK)	Hetamundia (HD)	Kansaridia (KD)	Overall
Shannon-Weiner	1.16±0.20	1.32±0.18	1.26±0.01	1.25±0.15
Simpson	0.60±0.09	0.70±0.04	0.64±0.01	0.65 ±0.06
Evenness	0.61±0.08	0.72±0.09	0.58±0.01	0.64±0.09
Menhinick	0.45±0.03	0.43±0.10	0.51±0.01	0.46±0.06

Note: mean ± standard deviation are presented.





pptv) and moderate anthropogenic disturbance in BK supposed to support highest tree density and seedling density among blocks. Different parameters like viable seed number, germination, establishment, and growth are the indicators of regeneration of plant community and also structurally reforms the community based on the age group distribution to the habitat (Cunningham 2001). The relative density was highest for *H. fomes* (56%) at Bhitarkharnasi and *Excoecaria agallocha* at HD (35%) and KD (54%), respectively (Figure 3). This indicates that *Excoecaria agallocha* is invading and dominating in a very fast rate due to its more ecological adaptations to the existing environmental conditions.

The mean CDI for the three forest blocks were: 3.36 (BK), 6 (HD), and 5 (KD). In the analysis, the CDI was found to be negatively correlated with mean GBH of each plot ( $R^2$ = 0.7244, p value <0.005) (Figure 4). However, there was a clear indication cumulative disturbances in the distribution of higher GBH class individuals in HD. Similarly, the lowest mean CDI value in BK supported the maximum distribution of trees with higher GBH class. The CDI value did not show any significant correlation with other variables like density and altitude. However, it was found that CDI value was highest in the forest



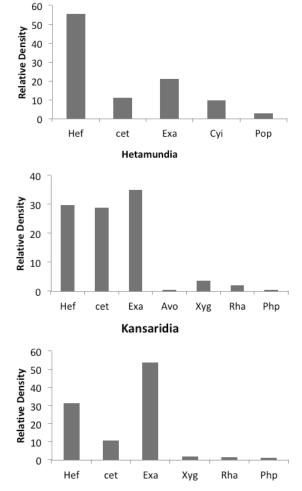


Figure 3. Relative density of *H. fomes* and its associated species. Hef—*H. fomes* | Exa—*Excoecaria agallocha* | Cyi—*Cynometra iripa* | Xyg—*Xylocarpus granatum* | Avo—*Avicennia officinalis* | Php— Phoenix palludosa | Cet—*Ceriops tagal* | Pop—*Pongamia pinnata* | Rha—*Rhizophora apiculata*.

block at lower altitude and similarly it was less in higher altitude. This was clearly showing the tidal effect on habitat modification and distribution of flora. The density among study plots showed high variability, ranging from 925 to 2,475 individuals/hectare. Variation was also observed among plots within forest blocks,

Sahu et al. 🦯 👬



Image 1. H. fomes infected with gall cankers. © Sudam Charan Sahu.

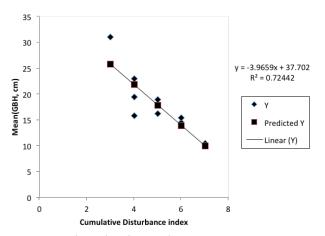


Figure 4. Cumulative disturbance index versus mean GBH.

being highest in BK and lowest in KD. These variations are common due to uneven distribution of plants due to tidal effects and variations in soil nutrient status (Xin et al. 2013). The role of human disturbances cannot also not be ignored.

## Threats

*H. fomes* grows well in low salinity condition about 2–5 PSU (Mitra et al. 2004; Ravishankar et al. 2004). Growth of mangroves is impacted by salinity level (Mitra et al. 2004). The higher salinity level in water affects the concentration of chlorophyll pigments a and b in leaves that decreases chances of sustainability of low salt tolerant plants in those regions (Clough 1985). Hence, salinity level can be a cause for stunted and rare distribution of flora or even to their regional extinction. In our study, lowest mean GBH was found in HD forest block indicating highest Cumulative Disturbance Index

(CDI) due to high salinity (5.4  $\pm$  1.3 pptv) and disease infection. In Bangladesh Sundarban, about 20% of the entire forests have been affected due to top dying disease in *H. fomes* (Kathiresan 2010). Natural conditions like excessive flooding, increased soil salinity, sedimentation, imbalance in soil nutrients, and cyclone induced threats are the known factors for the disease. In the present study we observed some *H. fomes* trees were infected with gall cankers (Image 1).

Biological invasion is a major threat to biodiversity (Biswas 2003; IUCN 2003). In the present study no known invasive species was reported, but the domination of some true mangrove species and their associates was observed which might be giving inter-specific competition to H. fomes in different aspects. These species of MMW might have impacts on the natural population of H. fomes in competing for light and nutrients to suppress natural regeneration and cause physical damage. We recorded seven such species belonging to seven families and seven genera. Out of seven species, Excoecaria agallocha L., Acanthus ilicifolius L., and Ceriops decandra (Griff.) W.Theob. are pre-dominating the study area. The distribution of E. agallocha and C. decandra in the region may also have negative impact over the H. fomes. It is because a previous study at Sundarban mangrove reported a negative association between H. fomes with E. agallocha and C. decandra (Ellison et al. 2000). Further, we assumed that the future environmental conditions may support extensive growth of Excoecaria agallocha in the region because the species is highly salt tolerant, faster growing, and have high ability to colonize in degraded habitats (Harun-or-Rashid et al. 2009). The other important species were Derris trifoliate Lour., Clerodendru minerme (L.) Gaertn., Eichhornia crassipes

## Population status of Heritiera fomes in Mahanadi Mangroves

(Mart.) Solms, and *Saccharum spontaneum* L. Although, the relationship *H. fomes* with these species is not clear but there must be a negative interaction in them that supposed to affect the regeneration of the species due to inter specific competitions. Hence, the nature of relationship between *H. fomes* and other invasive species is the part of future research.

The unscientific utilization and management of resources is a major threat to biodiversity. Globally, there is not been a single policy that ensures sustainable use and conservation of mangrove resources (Romanach et al. 2018). Repeated logging and unscientific exploitation of plant species force distributions to be sparse. However, the present condition in the study areas are much organized and restricted for logging and other activities due to active involvement of forest department. But extensive logging of large trees for construction and firewood in these areas was guite frequent in the past. The interaction with local people revealed that the information about the threat status of the species was completely unknown by the local communities. There was complete absence of awareness programs regarding environmental education and threatened species in the area among tribes. This was the one among the valid reasons for disperse distribution of the species.

The study site is located in the eastern coast of India where tropical cyclonic storms are very common, specifically the coast of Odisha state. Disastrous tsunamis with high tidal force and above 150 km/hr wind speed severely affect coastal mangrove vegetation almost each year. Recent examples of such natural calamities are cyclone Phailin (2013), cyclone Hudhud (2014), and cyclone Fani (2019). The disastrous effect of the super cyclone in 1999 to the coastal areas of Odisha is well known. Apart from immediate damage, post-cyclonic changes in habitat create issues such as increased infections and temperature reduction (Shengyan et al. 2019). Thus it is a major challenge for forest managers to protect mangrove diversity and effectively implement conservation strategies. In these conditions, the regeneration and sustainability of H. fomes is highly affected due increase in habitat salinity levels and disease after cyclones.

## **Conservation measures**

Effective conservation measures are essential for the sustainability of *H. fomes* in the region. This can be achieved by supply of fresh water to high salinity areas, for better growth and regeneration. Preparation of specialized habitats and plantation areas with optimal salinity condition for *H. fomes* may aid conservation in the area. Further, plantation areas could be established at a safe distance from the sea so that required amounts of fresh and saline water can be channeled, and arrival of high tidal water during cyclones and other natural calamities prevented. The present policies of plantation of mangrove flora are quite successful in the area, but the active and effective participation of local people is lacking. Here, it can be suggested that the population strength of *H. fomes* in the area can be achieved through active participation of local people and taking the species at high priority.

*H. fomes* has been reported to be infected by different pests and diseases that directly affect regeneration. Hence, effective research to the problem is required to overcome this issue in an eco-friendly way. Use of artificial pesticides may be an option, but use of bio pesticides will be better for healthy ecosystem development. Germination of this species is low, and seedlings are few. Further study of germination and seed viability of this species in different environmental conditions is required.

Inter-specific competition is common in natural ecosystems, and it is a major determinant of population structures. Further study is needed to observe the impact of Excoecaria agallocha and other species on the life cycle of *H. fomes*. The awareness programs regarding importance of biodiversity and sustainable utilization of the resources to be conducted in regular intervals in the coastal areas. Government and local community should involve in plantation of H. fomes in suitable areas where the salinity level is low and sufficient supply of fresh water is available. Tree cutting should be completely avoided providing alternative livelihood for the local communities. The Coconut plantation, oil extraction, tourism promotion, and small scale industry development can be seen as alternatives for livelihood development for the associate communities. Further, climate change and sea level rise may negatively affect existence of this species (increase in salinity level) and appropriate adaption strategies may be taken for conservation of the globally threatened mangrove species *H. fomes* prior to its extinction in the region.

In summary, well-organized and coordinated efforts of researchers, forest managers, and administrators are needed to achieve the goal of *H. fomes* conservation. Fruitful investment of funds, effective implication of policies, continuous supervision, and evaluation are key to effective conservation strategies.

## REFERENCES

- Alongi, D.M. (2008). Mangrove forests: resilience, protection from tsunamis, and responses to global climate change. *Estuarine Coastal* and Shelf Science 76(1): 1–13.
- **APHA (2005).** Standard methods for the examination of water and waste water. 21<sup>st</sup> edition, American Public Health.
- Biswas, S.R. (2003). Invasive plants of Sundarbans. In: Interim report under SBCP project, IUCN Bangladesh, 34 pp.
- Clough, B.F. (1985). Effect of nutrient supply on photosynthesis in mangroves, pp. 80–88. In: Bhosale, L.J. (ed.). The Mangroves. Proceeding of National Symposium on Biological Utilization and Conservation of Mangroves. Shivaji University, Kohlapur, India.
- **Cunningham, A.B. (2001).** People, wild plant use and conservation. People and Plants conservation Manual. Appl. Ethnobotanique, Earthscan, 300 pp.
- Mukherjee, B. & A. Karim (2000). Testing patterns of zonation in mangroves: Scale dependence and environmental correlates in the Sundarbans of Bangladesh. *Journal of Ecology* 88(5): 813–824.
- Ellison, A.M. (2008). Managing mangroves with benthic biodiversity in mind: moving beyond roving banditry. *Journal Sea Research* 59(1– 2): 2–15.
- George, G., P. Krishnan, K.G. Mini, S.S. Salim, P. Ragavan, S.Y. Tenjing,
   R. Muruganandam, S.K. Dubey, A. Gopalkrishnan, R. Purvaja &
   R. Ramesh (2019). Structure and regeneration status of mangrove patches along the estuarine and coastal stretches of Kerala, India. *Journal of Forestry Research* 30: 507–518.
- Gevana, D.T. & N.M. Pampolina (2009). Plant diversity and carbon storage of a Rhizopora stand in Verde Passage, San Juan, Batangas, Philippines. Journal of Environmental Science and Management 12(2): 1–10.
- Ghosh, S.C., A.K.M.A. Bosunia, M.A. Islam & A.K. Lahiry (2004). Physical properties variation of sound and top dying affected Sundri wood (*Heritiera fomes*) in mangrove forest of Bangladesh. International Research Group on Wood Preservation: 35<sup>th</sup> Annual Meeting.
- Harun-or-Rashid, S., S.R. Biswas, R. Böcker & M. Kruse (2009). Mangrove community recovery potential after catastrophic disturbances in Bangladesh. Forest Ecology and Management 257(3): 923–930.
- Hussain, K. & G. Acharya (2010). Mangroves of the Sundarbans. Volume 2: Bangladesh. IUCN Wetlands Programme, Bangkok, Thailand.
- ISFR (2017). Indian State of Forest Report. Forest Survey of India, Dehradun.
- Islam, M.E., K.M.D. Islam, M.M. Billah, R. Biswas, M.H. Sohrab & S.M.M. Rahman (2019). Antioxidant and anti-inflammatory activity of *Heritiera fomes* (Buch.-Ham), a mangrove plant of the Sundarbans. Advanced Traditional Medicine 20: 189–197. https:// doi.org/10.1007/s13596-019-00401-0
- **IUCN (2003).** Status of the ecological integrity of the Sundarbans. IUCN Bangladesh Country Office, 80 pp.
- Joshi, H.G. & M. Ghose (2014). Community structure, species diversity and above ground biomass of the Sundarbans mangrove swamp. *Tropical Ecology* 55(3): 283–303.
- Kathiresan, K. (2010). Globally threatened mangrove species in India. *Current Science* 98(12): 15–51.
- Khare S.S. & D.G. Shah (2019). Mangrove vegetation change in Vagra Taluka, Bharuch district, Gujarat, India from 1978–2012. Indian Journal of Geo Marine Sciences 48(4): 504–510.

- Lewis, R.R., E.C. Milbrandt, B. Brown, K.W. Krauss, A.S. Rovai, J.W. Beever & L.L. Flynn (2016). Stress in mangrove forests: early detection and pre-emptive rehabilitation are essential for future successful worldwide mangrove forest management. *Marine Pollution Bulletin* 109(2): 764–771.
- Magurran, A.E. (2004). Ecological diversity and its measurement. Blackwell Science Ltd. USA.
- Mahmud, I., M.K. Islam, S. Saha, A.K. Barman, M.M. Rahman, M. Anisuzzman, T. Rahman, A. Al-Nahain, R. Jahan & M. Rahmatullah (2014). Pharmacological and Ethnomedicinal Overview of Heritiera fomes: Future Prospects. International Scholarly Research Notices 1–12. http://doi.org/10.1155/2014/938543
- Mitra, A., K. Banerjee & D.P. Bhattacharyya (2004). *The Other Face* of Mangroves. Department of Environment, Govt. of West Bengal, India.
- Mohanta, M.R., B.K. Pradhan & S.C. Sahu (2020). Assessment of species diversity and physicochemical characteristics of mangrove vegetation in Odisha, India, pp. 135–151. In: Patra, J.K., R.S. Mishra & H. Thatoi (eds). *Biotechnological Utilization of Mangrove Resources*. Chapter 6. Academic Press, Elsevier, 490pp.
- Pascal, J.P. (1988). Wet Evergreen Forests of the Western Ghats of India: Ecology, Structure, Floristic Composition and Succession. Institut Francais de Pondichery, India.
- Patwardhan, A., M. Pimputkar, P. Agarwal, N. Barve, R. Gunaga, A. Mirgal, C. Salunkhe & R. Vasudeva (2016). Distribution and population status of threatened medicinal tree Saraca asoca (Roxb.) De Wilde from Sahyadri-Konkan corridor. Current Science 111(9): 1500–1506.
- Polidoro, B.A., K.E. Carpenter, L. Collins, N.C. Duke, A.M. Ellison, J.C. Ellison, E.J. Farnsworth, E.S. Fernando, K Kathiresan, N.E. Koedam, S.R. Livingstone, T. Miyagi, G.E. Moore, V.N. Nam, J.E. Ong, J.H. Primavera, S.G. Salmo III, J.C. Sanciangco, S. Sukardjo, Y Wang & J.W.H. Yong (2010). The loss of species: mangrove extinction risk and geographic areas of global concern. *PLoS ONE* 5(4): e10095. https://doi.org/10.1371/journal.pone.0010095
- Ravishankar, T., M. Navamuniyammal, L. Gnanappazham, S.S. Nayak, G.C. Mahapatra & V. Selvam (2004). Atlas of mangrove wetland of India (part-3, Orissa). MS Swaminathan Research Foundation, India.
- Romanach, S., D. Deangelis, R.B. Sulaiman & L. Zhai (2018). Conservation and restoration of mangroves: Global status, perspectives, and Prognosis. *Ocean and Coastal Management* 154: 72–82.
- Shengyan, Y., Z. Juncheng & M.V. Subrahmanyam (2019). Sea surface temperature cooling induced by Tropical cyclone Hudhud over Bay of Bengal. *Indian Journal of Geo Marine Sciences* 48(1): 9–17.
- Stanley, O.D. & R.R. Lewis III (2009). Strategies for mangrove rehabilitation in an eroded coastline of Selangor, peninsular Malaysia. *Journal of Coastal Development* 12(3): 144–156.
- Tadwalkar, M., A. Joglekar, M. Mhaskar, R. Kanade, B. Chavan, A. Watve, K.N. Ganeshaiah & A. Patwardan (2012). Dispersal modes of woody species from the northern Western Ghats, India. *Tropical Ecology* 53(1): 53–67.
- Upadhyay, V.P. & P.K. Mishra (2014). An ecological analysis of mangroves ecosystem of Odisha on the eastern coast of India. *Proceedings of the National Academy of Sciences* 80(3): 647–661.
- Valiela, I., J.L. Bowen & J.K. York (2001). Mangrove forests: one of the world's threatened major tropical environments. *BioScience* 51(10): 807–815.
- Xin, P., L. Li & D.A. Barry (2013). Tidal influence on soil conditions in an intertidal creek-marsh system. *Water Resource Research* 49: 137–150.



#### Dr. Albert G. Orr, Griffith University, Nathan, Australia

- Dr. Sameer Padhye, Katholieke Universiteit Leuven, Belgium Dr. Nancy van der Poorten, Toronto, Canada
- Dr. Kareen Schnabel, NIWA, Wellington, New Zealand
- Dr. R.M. Sharma, (Retd.) Scientist, Zoological Survey of India, Pune, India
- Dr. Maniu Siliwal, WILD, Coimbatore, Tamil Nadu, India
- Dr. G.P. Sinha, Botanical Survey of India, Allahabad, India
- Dr. K.A. Subramanian, Zoological Survey of India, New Alipore, Kolkata, India
- Dr. P.M. Sureshan, Zoological Survey of India, Kozhikode, Kerala, India
- Dr. R. Varatharajan, Manipur University, Imphal, Manipur, India Dr. Eduard Vives, Museu de Ciències Naturals de Barcelona, Terrassa, Spain
- Dr. James Young, Hong Kong Lepidopterists' Society, Hong Kong Dr. R. Sundararaj, Institute of Wood Science & Technology, Bengaluru, India
- Dr. M. Nithyanandan, Environmental Department, La Ala Al Kuwait Real Estate. Co. K.S.C.,
- Kuwait
- Dr. Himender Bharti, Punjabi University, Punjab, India
- Mr. Purnendu Roy, London, UK
- Dr. Saito Motoki, The Butterfly Society of Japan, Tokyo, Japan
- Dr. Sanjay Sondhi, TITLI TRUST, Kalpavriksh, Dehradun, India
- Dr. Nguyen Thi Phuong Lien, Vietnam Academy of Science and Technology, Hanoi, Vietnam
- Dr. Nitin Kulkarni, Tropical Research Institute, Jabalpur, India Dr. Robin Wen Jiang Ngiam, National Parks Board, Singapore
- Dr. Lional Monod, Natural History Museum of Geneva, Genève, Switzerland.
- Dr. Asheesh Shivam, Nehru Gram Bharti University, Allahabad, India
- Dr. Rosana Moreira da Rocha, Universidade Federal do Paraná, Curitiba, Brasil
- Dr. Kurt R. Arnold, North Dakota State University, Saxony, Germany
- Dr. James M. Carpenter, American Museum of Natural History, New York, USA
- Dr. David M. Claborn, Missouri State University, Springfield, USA
- Dr. Kareen Schnabel, Marine Biologist, Wellington, New Zealand
- Dr. Amazonas Chagas Júnior, Universidade Federal de Mato Grosso, Cuiabá, Brasil
- Mr. Monsoon Jyoti Gogoi, Assam University, Silchar, Assam, India
- Dr. Heo Chong Chin, Universiti Teknologi MARA (UITM), Selangor, Malaysia
- Dr. R.J. Shiel. University of Adelaide. SA 5005. Australia
- Dr. Siddharth Kulkarni, The George Washington University, Washington, USA
- Dr. Priyadarsanan Dharma Rajan, ATREE, Bengaluru, India
- Dr. Phil Alderslade, CSIRO Marine And Atmospheric Research, Hobart, Australia
- Dr. John E.N. Veron, Coral Reef Research, Townsville, Australia
- Dr. Daniel Whitmore, State Museum of Natural History Stuttgart, Rosenstein, Germany.
- Dr. Yu-Feng Hsu, National Taiwan Normal University, Taipei City, Taiwan
- Dr. Keith V. Wolfe, Antioch, California, USA
- Dr. Siddharth Kulkarni, The Hormiga Lab, The George Washington University, Washington, D.C., USA
- Dr. Tomas Ditrich, Faculty of Education, University of South Bohemia in Ceske Budejovice, Czech Republic
- Dr. Mihaly Foldvari, Natural History Museum, University of Oslo, Norway
- Dr. V.P. Unival, Wildlife Institute of India, Dehradun, Uttarakhand 248001, India
- Dr. John T.D. Caleb, Zoological Survey of India, Kolkata, West Bengal, India
- Dr. Priyadarsanan Dharma Rajan, Ashoka Trust for Research in Ecology and the Environment (ATREE), Royal Enclave, Bangalore, Karnataka, India
- Fishes
- Dr. Neelesh Dahanukar, IISER, Pune, Maharashtra, India
- Dr. Topiltzin Contreras MacBeath, Universidad Autónoma del estado de Morelos, México
- Dr. Heok Hee Ng, National University of Singapore, Science Drive, Singapore
- Dr. Rajeev Raghavan, St. Albert's College, Kochi, Kerala, India
- Dr. Robert D. Sluka, Chiltern Gateway Project, A Rocha UK, Southall, Middlesex, UK
- Dr. E. Vivekanandan, Central Marine Fisheries Research Institute, Chennai, India
- Dr. Davor Zanella, University of Zagreb, Zagreb, Croatia
- Dr. A. Biju Kumar, University of Kerala, Thiruvananthapuram, Kerala, India
- Dr. Akhilesh K.V., ICAR-Central Marine Fisheries Research Institute, Mumbai Research Centre, Mumbai, Maharashtra, India
- Dr. J.A. Johnson, Wildlife Institute of India, Dehradun, Uttarakhand, India

#### Amphibians

- Dr. Sushil K. Dutta, Indian Institute of Science, Bengaluru, Karnataka, India
- Dr. Annemarie Ohler, Muséum national d'Histoire naturelle, Paris, France

#### Reptiles

cal Records.

NAAS rating (India) 5.64

- Dr. Gernot Vogel, Heidelberg, Germany
- Dr. Raju Vyas, Vadodara, Gujarat, India
- Dr. Pritpal S. Soorae, Environment Agency, Abu Dubai, UAE.
- Prof. Dr. Wayne J. Fuller, Near East University, Mersin, Turkey
- Prof. Chandrashekher U. Rivonker, Goa University, Taleigao Plateau, Goa. India
- Dr. S.R. Ganesh, Chennai Snake Park, Chennai, Tamil Nadu, India
- Dr. Himansu Sekhar Das, Terrestrial & Marine Biodiversity, Abu Dhabi, UAE

Journal of Threatened Taxa is indexed/abstracted in Bibliography of Systematic Mycology, Biological Abstracts, BIOSIS Previews, CAB Abstracts, EBSCO, Google Scholar, Index Copernicus, Index Fungorum, JournalSeek,

National Academy of Agricultural Sciences, NewJour, OCLC WorldCat,

SCOPUS, Stanford University Libraries, Virtual Library of Biology, Zoologi-

#### Birds

- Dr. Hem Sagar Baral, Charles Sturt University, NSW Australia
- Dr. Chris Bowden, Royal Society for the Protection of Birds, Sandy, UK
- Dr. Priya Davidar, Pondicherry University, Kalapet, Puducherry, India
- Dr. J.W. Duckworth, IUCN SSC, Bath, UK
- Dr. Rajah Jayapal, SACON, Coimbatore, Tamil Nadu, India
- Dr. Rajiv S. Kalsi, M.L.N. College, Yamuna Nagar, Haryana, India
- Dr. V. Santharam, Rishi Valley Education Centre, Chittoor Dt., Andhra Pradesh, India
- Dr. S. Balachandran, Bombay Natural History Society, Mumbai, India
- Mr. J. Praveen, Bengaluru, India Dr. C. Srinivasulu, Osmania University, Hyderabad, India
- Dr. K.S. Gopi Sundar, International Crane Foundation, Baraboo, USA
- Dr. Gombobaatar Sundev, Professor of Ornithology, Ulaanbaatar, Mongolia
- Prof. Reuven Yosef, International Birding & Research Centre, Eilat, Israel
- Dr. Taej Mundkur, Wetlands International, Wageningen, The Netherlands
- Dr. Carol Inskipp, Bishop Auckland Co., Durham, UK
- Dr. Tim Inskipp, Bishop Auckland Co., Durham, UK
- Dr. V. Gokula, National College, Tiruchirappalli, Tamil Nadu, India Dr. Arkady Lelej, Russian Academy of Sciences, Vladivostok, Russia
- Dr. Simon Dowell, Science Director, Chester Zoo, UK
- Dr. Mário Gabriel Santiago dos Santos, Universidade de Trás-os-Montes e Alto Douro,
- Quinta de Prados, Vila Real, Portugal
- Dr. Grant Connette, Smithsonian Institution, Royal, VA, USA
- Dr. M. Zafar-ul Islam, Prince Saud Al Faisal Wildlife Research Center, Taif, Saudi Arabia

#### Mammals

- Dr. Giovanni Amori, CNR Institute of Ecosystem Studies, Rome, Italy
- Dr. Anwaruddin Chowdhury, Guwahati, India
- Dr. David Mallon, Zoological Society of London, UK
- Dr. Shomita Mukherjee, SACON, Coimbatore, Tamil Nadu, India Dr. Angie Appel, Wild Cat Network, Germany
- Dr. P.O. Nameer, Kerala Agricultural University, Thrissur, Kerala, India Dr. Ian Redmond, UNEP Convention on Migratory Species, Lansdown, UK
- Dr. Heidi S. Riddle, Riddle's Elephant and Wildlife Sanctuary, Arkansas, USA
- Dr. Karin Schwartz, George Mason University, Fairfax, Virginia.

Dr. Nishith Dharaiya, HNG University, Patan, Gujarat, India

Dr. Dan Challender, University of Kent, Canterbury, UK

- Dr. Lala A.K. Singh, Bhubaneswar, Orissa, India
- Dr. Mewa Singh, Mysore University, Mysore, India Dr. Paul Racey, University of Exeter, Devon, UK

Dr. Paul Bates, Harison Institute, Kent, UK

Altobello", Rome, Italy

**Other Disciplines** 

Delhi, India

Reviewers 2018-2020

The Managing Editor, JoTT,

ravi@threatenedtaxa.org

Dr. Honnavalli N. Kumara, SACON, Anaikatty P.O., Coimbatore, Tamil Nadu, India

Dr. Justus Joshua, Green Future Foundation, Tiruchirapalli, Tamil Nadu, India

Dr. Jim Sanderson, Small Wild Cat Conservation Foundation, Hartford, USA

Dr. David Mallon, Manchester Metropolitan University, Derbyshire, UK

Dr. Brian L. Cypher, California State University-Stanislaus, Bakersfield, CA Dr. S.S. Talmale, Zoological Survey of India, Pune, Maharashtra, India

Prof. Karan Bahadur Shah, Budhanilakantha Municipality, Kathmandu, Nepal

Dr. Hemanta Kafley, Wildlife Sciences, Tarleton State University, Texas, USA

Dr. Aniruddha Belsare, Columbia MO 65203, USA (Veterinary)

Dr. Ulrike Streicher, University of Oregon, Eugene, USA (Veterinary)

Dr. Jamie R. Wood, Landcare Research, Canterbury, New Zealand Dr. Wendy Collinson-Jonker, Endangered Wildlife Trust, Gauteng, South Africa

Dr. Hari Balasubramanian, EcoAdvisors, Nova Scotia, Canada (Communities) Dr. Rayanna Hellem Santos Bezerra, Universidade Federal de Sergipe, São Cristóvão, Brazil

Dr. Rajeshkumar G. Jani, Anand Agricultural University, Anand, Gujarat, India

Dr. Rupika S. Rajakaruna, University of Peradeniya, Peradeniya, Sri Lanka

Due to pausity of space, the list of reviewers for 2018–2020 is available online.

The opinions expressed by the authors do not reflect the views of the Journal of Threatened Taxa, Wildlife Information Liaison Development Society, Zoo Outreach Organization, or any of the partners. The journal, the publisher, the host, and the partners are not responsible for the accuracy of the political

Dr. Bahar Baviskar, Wild-CER, Nagpur, Maharashtra 440013, India

boundaries shown in the maps by the authors.

Print copies of the Journal are available at cost. Write to:

c/o Wildlife Information Liaison Development Society, No. 12, Thiruvannamalai Nagar, Saravanampatti - Kalapatti Road,

Saravanampatti, Coimbatore, Tamil Nadu 641035, India

Dr. Susan Cheyne, Borneo Nature Foundation International, Palangkaraja, Indonesia

Dr. Mandar S. Paingankar, University of Pune, Pune, Maharashtra, India (Molecular)

Dr. Jack Tordoff, Critical Ecosystem Partnership Fund, Arlington, USA (Communities)

Dr. O.N. Tiwari, Senior Scientist, ICAR-Indian Agricultural Research Institute (IARI), New

Dr. L.D. Singla, Guru Angad Dev Veterinary and Animal Sciences University, Ludhiana, India

Dr. H. Raghuram, The American College, Madurai, Tamil Nadu, India

Dr. Spartaco Gippoliti, Socio Onorario Società Italiana per la Storia della Fauna "Giuseppe





The Journal of Threatened Taxa (JoTT) is dedicated to building evidence for conservation globally by publishing peer-reviewed articles online every month at a reasonably rapid rate at www.threatenedtaxa.org. All articles published in JoTT are registered under Creative Commons Attribution 4.0 International License unless otherwise mentioned. JoTT allows allows unrestricted use, reproduction, and distribution of articles in any medium by providing adequate credit to the author(s) and the source of publication.

## ISSN 0974-7907 (Online) | ISSN 0974-7893 (Print)

## October 2021 | Vol. 13 | No. 12 | Pages: 19675–19886 Date of Publication: 26 October 2021 (Online & Print) DOI: 10.11609/jott.2021.13.12.19675-19886

## www.threatenedtaxa.org

#### Articles

Roosting habits and habitats of the Indian Flying Fox Pteropus medius Temminck, 1825 in the northern districts of Tamil Nadu, India – M. Pandian & S. Suresh, Pp. 19675–19688

#### Diversity and distribution of avifauna at Warathenna-Hakkinda Environmental Protection Area in Kandy, Sri Lanka

 – Dinelka Thilakarathne, Tithira Lakkana, Gayan Hirimuthugoda, Chaminda Wijesundara & Shalika Kumburegama, Pp. 19689–19701

Grass species composition in tropical forest of southern India

- M. Ashokkumar, S. Swaminathan & R. Nagarajan, Pp. 19702–19713

#### Communications

Habitat use and conservation threats to Wild Water Buffalo Bubalus arnee (Mammalia: Artiodactyla: Bovidae) in Koshi Tappu Wildlife Reserve, Nepal – Reeta Khulal, Bijaya Neupane, Bijaya Dhami, Siddhartha Regmi, Ganesh Prasad Tiwari & Manita Parajuli, Pp. 19714–19724

## Get my head around owls: people perception and knowledge about owls of Andaman Islands

– Shanmugavel Sureshmarimuthu, Santhanakrishnan Babu, Nagaraj Rajeshkumar & Honnavalli Nagaraj Kumara, Pp. 19725–19732

Abundance and diversity of threatened birds in Nangal Wetland, Punjab, India – Rajwinder Kaur & Onkar Singh Brraich, Pp. 19733–19742

Evaluation of fish diversity and abundance in the Kabul River with comparisons between reaches above and below Kabul City, Afghanistan

– Ugyen Kelzang, Ahmad Farid Habibi & Ryan J. Thoni, Pp. 19743–19752

New record of *Myrmarachne melanocephala* MacLeay, 1839 (Araneae: Salticidae) from Jharkhand, India and biogeographical implications of the co-occurrence of its ant model *Tetraponera rufonigra* Jerdon, 1851

- Rahul Kumar, Mirtunjay Sharma & Ajay Kumar Sharma, Pp. 19753-19761

Diversity of spiders (Arachnida: Araneae) and the impact of pruning in Indian sandalwood plantations from Karnataka, India

– S. Padma 1 & R. Sundararaj, Pp. 19762–19772

# New records of cheilostome Bryozoa from the eastern coast of India encrusting on the exoskeleton of live horseshoe crabs of Indian Sundarbans

 – Swati Das, Maria Susan Sanjay, Basudev Tripathy, C. Venkatraman & K.A. Subramanian, Pp. 19773–19780

On the pteridophytes of Bherjan-Borajan-Padumoni Wildlife Sanctuary, Assam, India – Pranjal Borah & Jayanta Barukial, Pp. 19781–19790

Population status of *Heritiera fomes* Buch.-Ham., a threatened species from Mahanadi Mangrove Wetland, India

– Sudam Charan Sahu, Manas Ranjan Mohanta & N.H. Ravindranath, Pp. 19791–19798

Additions to the lichenized and lichenicolous fungi of Jammu & Kashmir from Kishtwar High Altitude National Park

 Vishal Kumar, Yash Pal Sharma, Siljo Joseph, Roshinikumar Ngangom & Sanjeeva Nayaka, Pp. 19799–19807

#### Short Communications

Is release of rehabilitated wildlife with embedded lead ammunition advisable? Plumbism in a Jaguar *Panthera Onca* (Mammalia: Carnivora: Felidae), survivor of gunshot wounds – Eduardo A. Díaz, Carolina Sáenz, E. Santiago Jiménez, David A. Egas & Kelly Swing, Pp. 19808–19812

New record of the Sewing Needle Zipper Loach *Paracanthocobitis linypha* Singer & Page, 2015 (Teleostei: Cypriniformes: Nemacheilidae) from the Chindwin drainage of Manipur, India

- Yumnam Rameshori, Yengkhom Chinglemba & Waikhom Vishwanath, Pp. 19813-19817

Field identification characters to diagnose *Microhyla mukhlesuri* from closely related *M. mymensinghensis* (Amphibia: Microhylidae) and range extension of *M. mukhlesuri* up to West Bengal State, India

- Suman Pratihar & Kaushik Deuti, Pp. 19818-19823

First report of *Scipinia horrida* (Stål) (Heteroptera: Reduviidae) from Assam, with comments on related genus *Irantha* Stål – Anjana Singha Naorem, Santana Saikia, Anandita Buragohain, Rubina Azmeera Begum, Swapnil S. Boyane & Hemant V. Ghate, Pp. 19824–19830

Flesh fly (Diptera: Sarcophagidae): male terminalia, diversity and expanded geographical distribution from India

 Kanholi Sreejith, Shuvra Kanti Sinha, Santanu Mahato & Edamana Pushpalatha, Pp. 19831– 19836

Checklist of moths (Heterocera) of Tadong, Sikkim, India

- Prayash Chettri, Yuki Matsui, Hideshi Naka & Archana Tiwari, Pp. 19837-19848

# New distribution records of *Begonia* L., *B. murina* Craib and *B. poilanei* Kiew (Begoniaceae: Cucurbitales) for Laos

– Phongphayboun Phonepaseuth, Phetlasy Souladeth, Soulivanh Lanorsavanh, Shuichiro Tagane, Thyraphon Vongthavone & Keooudone Souvannakhoummane Pp. 19849–19854

#### Notes

A recent sighting of the Stripe-backed Weasel *Mustela strigidorsa* (Mammalia: Carnivora: Mustelidae) in Hkakabo Razi Landscape, Myanmar

– Sai Sein Lin Oo, Tun Tun, Kyaw Myo Naing & Paul Jeremy James Bates, Pp. 19855–19859

Are the uplifted reef beds in North Andaman letting nesting Olive Ridley Sea Turtle Lepidochelys olivacea stranded?

– Nehru Prabakaran, Anoop Raj Singh & Vedagiri Thirumurugan, Pp. 19860–19863

First record of the orb-weaving spider Araneus tubabdominus Zhu & Zhang, 1993 (Araneae: Araneidae) from India

– Souvik Sen, John T.D. Caleb & Shelley Acharya, Pp. 19864–19866

The genus Catapiestus Perty, 1831 (Coleoptera: Tenebrionidae: Cnodalonini) from Arunachal Pradesh with one new record to India – V.D. Hegde & Sarita Yadav, Pp. 19867–19869

Rediscovery and extended distribution of *Indigofera santapaui* Sanjappa (Leguminosae: Papilionoideae) from the states of Maharashtra and Gujarat, India – Kumar Vinod Chhotupuri Gosavi, Sanjay Gajanan Auti, Sharad Suresh Kambale & Munivenkatappa Sanjappa, Pp. 19870–19873

# Additional distribution records of *Ceropegia anjanerica*, an endemic and 'Endangered' lantern flower of the northern Western Ghats, India

 Samir Shrikant Maity, Ajay Natha Gangurde, Sharad Suresh Kambale, Avinash Ramchandra Gholave, Avinash Asraji Adsul, Ganesh Babaso Pawar & Kumar Vinod Chhotupuri Gosavi, Pp. 19874–19877

# Notes on the extended distribution of *Impatiens megamalayana*, a recently described balsam in Western Ghats, India

– Anoop P. Balan & A.J. Robi, Pp. 19878–19883

#### **Book Review**

A look over on the scented tree of India (Santalum album) - S. Suresh Ramanan & A. Arunachalam, Pp. 19884–19886

## Publisher & Host

