OPEN ACCESS



All articles published in the Journal of Threatened Taxa are registered under Creative Commons Attribution 4.0 International License unless otherwise mentioned. JoTT allows unrestricted use of articles in any medium, reproduction and distribution by providing adequate credit to the authors and the source of publication.



Journal of Threatened Taxa

The international journal of conservation and taxonomy

www.threatenedtaxa.org ISSN 0974-7907 (Online) | ISSN 0974-7893 (Print)

SHORT COMMUNICATION

SEED GERMINATION STUDIES ON *GYMNACRANTHERA CANARICA* (KING) WARB. - A VULNERABLE TREE SPECIES OF A HIGHLY THREATENED *MYRISTICA* SWAMP ECOSYSTEM

K. Keshavachandra & G. Krishnakumar

26 July 2016 | Vol. 8 | No. 7 | Pp. 9009–9013 10.11609/jott.2152.8.7.9009-9013



For Focus, Scope, Aims, Policies and Guidelines visit http://threatenedtaxa.org/About_JoTT.asp For Article Submission Guidelines visit http://threatenedtaxa.org/Submission_Guidelines.asp For Policies against Scientific Misconduct visit http://threatenedtaxa.org/JoTT_Policy_against_Scientific_Misconduct.asp For reprints contact <info@threatenedtaxa.org>

Partner



Threatened Taxa

Publisher/Host

SEED GERMINATION STUDIES ON *GYMNACRANTHERA CANARICA* (KING) WARB. - A VULNERABLE TREE SPECIES OF A HIGHLY THREATENED *MYRISTICA* SWAMP ECOSYSTEM

K. Keshavachandra¹ & G. Krishnakumar²

^{1,2} Department of Applied Botany, Mangalore University, Mangalagangothri, Karnataka 574199, India ¹ sasyakesha@gmail.com , ² kkgtaxo13@gmail.com (corresponding author)

Abstract: Gymnacranthera canarica (King) Warb. is an exclusive Myristica swamp species endemic to the Western Ghats. The Myristica swamp is a Critically Endangered ecosystem. Studies were carried out to assess the viability, germination and storage behaviour of Gymnacranthera canarica seeds. In the present study, it was observed that seeds have shown an initiation of germination after two weeks. A maximum of 90% germination was recorded when the initial moisture content was 38.04 ± 1.75 %. A decreased percentage (3%) was observed when the moisture content reached 14.26 ± 2.3 after 70 days of storage. Seeds failed to germinate beyond this moisture level. A desiccation study showed recalcitrant behaviour and seeds can be stored in lab conditions for up to two and half months.

Keywords: Gymnacranthera canarica, germination, moisture content, Myristica swamps, polyembryony, seed storage, viability.

The genus *Gymnacranthera* Warb. belongs to the family Myristicaceae with seven species in the Indo-Malayan region (Mabberly 1987). *Gymnacranthera canarica* (King) Warb. is an endemic and Vulnerable tree species (WCMC 1998) exclusively found in *Myristica* swamp ecosystems of evergreen forests in the Western Ghats. The *Myristica* swamp ecosystem was first reported by Krishnamoorthy (1960) from Kulathupuzha region of the Western Ghats, Kerala, which is a forest patch in the perennial swampy regions in the evergreen forests dominated either by *Gymnacranthera canarica* (King) Warb. or *Myristica* fatua Houtt. var. *magnifica* (Bedd.) Sinclair. or both. These trees possess a modified root system, knee roots (Image 1A) with prominent lenticels on the surface for respiration in order to survive in the swamp. These ecosystems are virtually living museums of ancient life. These relic forests are often considered as ancient forest patches (Chandran et al. 2010). Champion & Seth (1968) classified this type of vegetation patch as tropical fresh water swamp forests (4C/FSI).

The occurrence of swamps depends on non biotic conditions like flat bottomed or gently sloping valleys in between heavily forested hills, deep soil in the adjoining hills with rock allowing water storage above the rock layer, slow and continued water seepage into the valley and an average of 3,000mm rain fall (Chandran et. al 1999; Varghese et al. 1999; Nair et al. 2007). Hence, these swamps are highly restricted in distribution and occurrence and are considered as critically endangered ecosystems (Roby et al. 2014).

The seed of *Gymnacranthera* conforms to the fruit with testa and bright red coloured aril (Image 1B). Seeds are used in the manufacture of candles (Gamble 1921). Seeds contain much fat, which is probably an adaptation for dispersal and survival under swampy conditions (Tambat et al. 2007). The present study was made to

DOI: http://dx.doi.org/10.11609/jott.2152.8.7.9009-9013		
Editor: A.J. Solomon Raju, Andhra University, Visakhapatnam, India.	Date of publication: 26 July 2016 (online & print)	
Manuscript details: Ms # 2152 Received 16 July 2015 Final received 20 May 2016 Finally accepted 03 July 2016		
Citation: Keshavachandra, K. & G. Krishnakumar (2016). Seed germination studies on Gymnacranthera canarica (King) Warb a Vulnerable tree species of a highly threatened Myristica swamp ecosystem. Journal of Threatened Taxa 8(7): 9009–9013; http://dx.doi.org/10.11609/jott.2152.8.7.9009-9013		
Copyright: © Keshavachandra & Krishnakumar 2016. Creative Commons Attribution 4.0 International License. JoTT allows unrestricted use of this article in any medium, reproduction and distribution by providing adequate credit to the authors and the source of publication.		
Funding: UGC Major Research Project No.: F.No.39-376/2010 dated 6-1-2011.		
Conflict of Interest: The authors declare no competing interests.		
Acknowledgements: We thank University Grants Commission for the financial assistance in the form of a major research project.		



ISSN 0974-7907 (Online) ISSN 0974-7893 (Print)

OPEN ACCESS





Image 1. (A) *Myristica* swamp - Knee Roots; (B) *Gymnacranthera* seeds with aril; (C) Seeds without arils; (D) Experimental set up - seeds sown on sand bed; (E) Polyembryony: Twin seedlings with separate roots and shoots

assess the germination behaviour, storage and viability in seeds of *Gymnacranthera canarica*.

MATERIALS AND METHODS

Seeds of *Gymnacranthera canarica* (King.) Warb. were collected from the *Myristica* swamp forest in Belthangady Taluk of Dakshina Kannada District, Karnataka in August 2012. The aril was removed from the collected seeds (Image 1C) and washed with water. Seed samples without any insect infestation and physical damage were selected for the experiment. To assess the viability and germination behaviour, initially the seeds were sown in a sand bed twice with 10 days interval. Later, they were sown at an interval of five days up to 100 days in two replicates. Sixty seeds were taken in each experiment. The remaining seeds were used to test moisture content and for a viability test.

Germination test

The germination percentage was determined by using the standard sand bed method (International Seed Testing Association 1985). Sand was taken in clean plastic trays of required size. The seeds were pressed onto the surface of sand; seeds were placed at a distance of 4 cm on the sand bed (ISTA 1991). Seeded sand beds were watered daily. Germination was scored on the emergence of radicle (2cm in length) and the results are expressed as percentage of seeds germinated (Image 1D).

Seed viability

Seed viability was evaluated by taking seeds randomly from the seed lot, treating dissected seed with embryo with 1% 2, 3, 5 - triphenyl tetrazolium chloride solution (TZ) for 17 hours in darkness (ISTA 1999).

Moisture content

The Moisture content (MC) of the whole seed was determined following a low constant oven drying method (ISTA 1991). Randomly selected seeds were cut into pieces of definite quantity (5g). Then dried at 103°C for 17 hours in a hot air oven. This experiment was done in triplicate. Seed MC was calculated on a fresh mass basis.

Moisture percentage =
$$\frac{M_2 - M_3}{M_2 - M_1} \times 100$$

 M_1 - is the weight of Petri plates; M_2 - is the weight of Petri plates with seeds before drying; M_3 - is the weight of Petri plates with seeds after drying.

Desiccation study

After procuring the seeds, clean and pure seeds were selected for the study. The initial fresh moisture content of the seeds was first determined using the above method; viability is checked by the Tetrazolium test

Seed germination studies on Gymnacranthera canarica

and the seeds were desiccated up to 10–12 % moisture content (Hong & Ellis 1996). Desiccation was performed by mixing equal amounts of self indicating silica gel in glass desiccators. The seeds were mixed twice a day to get proper aeration (IPGRI 2000; Varghese et al. 2002). The data obtained on seed germination was used for the following parameters.

Cumulative daily total number of germination of seeds (CDTG)

Germination speed index (GSI): Germination speed was estimated according to the method prescribed by Maguire (1962)

$$GSI = \frac{G_1}{T_1} + \frac{G_2}{T_2} + \frac{G_3}{T_3} + \dots + \frac{G_n}{T_n}$$

Where, G_{1} - Number of seeds germinated on first day G_{2} - Number of seeds germinated on second day G_{3} - Number of seeds germinated on third day T_{1} - Day one; T_{2} - Day two; T_{3} - Day three

Germination energy (G.E.): It is the number of days required to attain 50% of germination (Allen 1958).

Germination percent: It is the ratio of number of seeds germinated to the seeds kept for germination

Germination percent % =
$$\frac{\text{No. of seeds germinated}}{\text{No. of seeds kept for germination}} \times 100$$

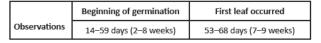
Statistical analysis: Statistical analysis was done by using analysis of variance (Anova) in Sigma Plot 11.0

RESULTS AND DISCUSSION

Seeds of *Gymnacranthera canarica* are solitary and enclosed in a dark red coloured fleshy aril. Embryos are very small. Hypogeal germination is observed. This type of germination is most prevalent in species associated with seasonally flooded habitats (Smith et al. 2009). Germination started at the end of two weeks and the first leaf occurrence started after seven weeks (Table 1). Based on the germination period, these seeds can be assigned to the 'rapid' category (Rajeshwari 2001).

Tambat et al. (2006) reported a minimum of 40% of germination in controlled conditions, i.e. seeds without any treatment and a maximum of 79% of germination, in the seeds treated with gibberelic acid while working on the enhancement of seed germination in *Gymnacranthera canarica*. However, in the present study, a maximum of 90% and a minimum of 3% germination were observed without any treatment. Fresh seeds subjected to Tetrazolium test showed 98% viability. The maximum seed germination recorded was 90%. This difference in seed viability and percentage of germination were seen

Table 1. Beginning of germination and leaf occurrence in *Gymnacranthera canarica* seeds.



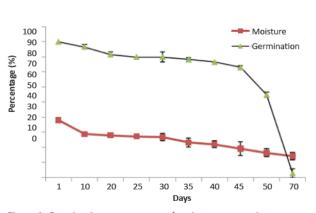
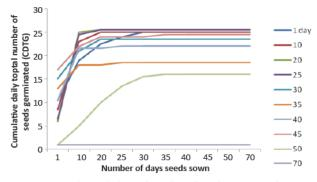


Figure 1. Germination percentage and moisture content in *Gymnacranthera canarica*





in earlier studies also by Tambat et al. (2006). This is attributed to the presence of dehydrogenase enzyme in the other living cells in immature seeds which reduces 2,3,5 triphenyl tetrazolium chloride, forming bright red, stable, triphenyl formazan. These immature seeds fail to germinate. It is also possible in seeds infected with fungi which react with tetarzolium forming a red colour (R.K. Mittal pers. comm. 1997).

Initial moisture content of the seed was 38.04 ± 1.7 % which was significantly decreased on the 10^{th} day (28.82 \pm 1.56%). A steady decrease in the moisture content was observed on subsequent days. On the 50th day the moisture content was 16.44 \pm 2.57 %. When the MC content reached 14.26 \pm 2.3 (seeds kept after 70 days of storage), there was no germination. Only, one seed germination was observed on the seeds sown on Table 2. Deterioration in seed germination, germination energy and germination speed index of *Gymnacranthera canarica* (*p<0.05)

Days	Germination speed	Germination energy	Germination speed Index
1	76.34±2.8ª	4.5±3.5°	20.79±1.21 ^{b*}
10	64.34±1.5°	6.5±0.5ª	18.91±0.66ª
20	62.93±2.5°	10±0.2ª	12.85±0.24°
25	62.57±1.2°	10±2ª	12.7±1.4ª
30	59.3±0.15°	10.5±0.5°	12.3±1.5°
35	55.63±1.29ª	11±1ª	7.9±0.26ª
40	54.63±0.16ª	11.5±1.5°	8.5±0.97°
45	53.95±1.83ª	14.5±0.5°	6.4±1.92°
50	25.20±2.6 ^{b*}	23±1 ^{b*}	4.8±1.1ª
55	-	-	-
60	-	-	-
65	-	-	-
70	0.51±0.5 ^{b*}	0	0.01±0.01ª

the 70th day (Fig. 1). On the other hand, no germination was observed in seeds sown on the 55th, 60th and 65th days. Hence, the above mentioned moisture percentage may be considered as the critical level of moisture (16.44 \pm 2.57%. – 14.26 \pm 2.3%) for seed germination since, below this level seeds failed to germinate. This result exactly corroborates with the result obtained in the desiccation study.

It has been observed that seeds that reached below 15% of moisture content after 40 days of desiccation resulted in seed quality deterioration, which clearly indicates the recalcitrant behavior (Roberts 1973; Chin et al. 1989; Chin 1995). Characteristically, desiccation sensitive seeds have been shown to be damaged if desiccated below critical moisture content (Chaitanya et al. 1998; Varghese et al. 2002). Many recalcitrant seeds die when stored at <15% of moisture (Mng'omba et al. 2007). Seeds with fleshy or juicy arilloid layers are generally recalcitrants (Chin et al. 1989).

In the present study, it is clearly observed that seeds readily germinate for the first one and half months and can be stored up to two and half months. It has been observed that, as the moisture content decreases over days, the time required for germination increases. A similar kind of observation was also reported in *Lophopetalum wightianum*, an invariable component of *Myristica* swamp ecosystem (Chandra et al. 2014), *Myristica malabarica* (Kumar et al. 2006) and Knema attenuata (Vinayachandra & Chandrashekar 2011).

Percentages of moisture and germination have been shown to have an effect on germination energy and germination speed index. Decrease in germination energy and germination percent is due to the seed deterioration (Falleri 1994). The germination speed significantly decreased (p<0.05) at 50–70 days and germination energy also followed a similar trend. A significantly high germination speed index was observed on the first day (Table 2). The speed of germination is an expression of seed vigour and it is one of the seed quality parameters (Ahmadloo et al. 2011). High vigour seeds germinate faster than the low vigour seeds under any conditions (Schmidt et al. 2000). The Cumulative Daily Total number of seeds germinated supports this (Fig. 2).

Polyembryony

Out of the 800 seeds sown, 10 seeds showed twin seedlings indicating polyembryony (Image IE). Bhat & Kaveriappa (2002) have reported polyembryony in *Gymnacranthera canarica*. In Myristicaceae, polyembryony was first reported by Kannan (1971). Recently, Gunaga & Vasudeva (2011) have reported twin seedlings in *Semecarpus kathalekanennsis* which is an obligatory *Myristica* swamp species.

CONCLUSION

Gymnacranthera canarica seeds are classified as recalcitrants. The seeds can be stored up to two and half months in lab conditions (28 ± 4 °C) with critical moisture of 16.44±2.57 %. – 14.26±2.3 %. Below this seeds fail to germinate. This germination studies will complement the conservation efforts of this obligate swamp species.

REFERENCES

- Ahmadloo, F., M. Tabari & B. Behtari (2011). Effect of draught stress on the germination parameters of *Cupressus* seeds. *International Journal of Forest, Soil and Erosion* 1(1): 1–17.
- Allen, G.S. (1958). Factors affecting the viability and germination behaviour of coniferous Seed. *For. Chronicle* 34: 266–69.
- Bhat, R. & K.M. Kveriappa (2002). Polyembryony in *Gymnacrathera farquhariana* (Hook. f. & Thoms.) Warb. *Indian Journal of Forestry* 128(7): 820–822.
- Chaitanya, K.S.K. & S.C. Naithani (1998). Kinetin mediated prolongation of viability in recalcitrant sal (*Shorea robusta* Gaertn. f.) seeds at low temperature; Role of kinetin in delaying membrane deterioration during desiccation- induced injury. *Journal of Plant Growth Regulation* 17: 63–69.
- Champion, H.G. & S.K. Seth (1968). A Revised Survey of the Forest Types of India. Govt. of India Press, New Delhi.
- Chandran, M.D.S., D.K. Mesta & M.B. Naik (1999). Inventorying and conservation of the *Myristica* swamps of Uttara Kannada. Report of Research and Training Institute, Bangalore.
- Chandran, M.D.S. & M. Divakar (2005). *Myristica* Swamps, *Sahyadri E-News Issue* XIII, http://www.ces.iisc.ernet.in/biodiversity/ sahyadri_enews/newsletter/issue13/index.htm.
- Chandra, K.K., G. Krishnakumar & H.S. Shenoy (2014). Seed germination studies on *Lophopetalum wightianum* Arn. an

Seed germination studies on Gymnacranthera canarica

evergreen species of the Western Ghats. International Journal of Plant Animal and Environmental Sciences 4(3): 502–504.

- Chandran, M.D.S., G.R. Rao, S. Ali, K.V. Gururaja & T.V. Ramachandra (2010). Ecology of the swampy relic forests of Kathalekan from central Western Ghats, India. *Bioremediation, Biodiversity and Bioavailability Global Science Books* (Special issue) 1: 54–68.
- Chin, H.F., Krishnapillay & P.C. Stanwood (1989). Seed moisture: recalcitrant vs. orthodox Seeds. Crop Science Society of America. CSSA Special Publication 15–22.
- Chin, H.F. (1995). Storage of recalcitrant seeds, pp. 209–222. In: Basra, A.S. (ed.). Seed Quality Basic Mechanisms and Agriculture Implications. The Haworth Press, Inc. NY US.
- Fallari, E. (1994). Effect of water stress on germination in six provenances of *Pinus pinaster* Ait. Seed Science Technology 22(3): 591–599.
- Gamble, J.S. (1935). Flora of the presidency of Madras- Vol. II. Adlard and Son, Limited London, 1212.
- Gunaga, P.R. & R. Vasudeva (2011). A new report on twin seedlings in Semecarpus kathalekanennsis, a Critically Endangered tree species of the Myristica swamps of the Western Ghats. Journal of Non Timber Forest Products 18(4): 331–332.
- Hong, T.G. & R.H. Ellis (1996). A protocol to determine seed storage behaviour. *IPGRI Technical Bulletin* 1: 110–117.
- International Seed Testing Association (1985). Trees and Shrubs Hand Book. Zurich International Seed Testing Association, 13: 356–513.
- International Seed Testing Association (1991). Trees and Shrubs Hand Book. Zurich International Seed Testing Association, 190pp.
- International Seed Testing Association (1999). Trees and Shrubs Hand Book. Zurich International Seed Testing Association, 160pp.
- **IPGRI (2000).** Protocol for Intermediate Development in Forest Seeds. International Plant Genetic Resources Institute, Nairobi, Kenya.
- WCMC (1998). World Conservation Monitoring Centre. *Gymnacranthera canarica*. The IUCN Red List of Threatened Species 1998: e.T32505A9710690. http://dx.doi.org/10.2305/IUCN. UK.1998.RLTS.T32505A9710690.en. Downloaded on 14 July 2016.
- Kannan, K. (1971). Certain nursery technique for raising seedlings. Arecanut Species Bulletin 2(4): 8.
- Krishnamoorthy, K. (1960). Myristica swamps in the evergreen forests of Travancore, pp. 1–4. In: Tropical Moist Evergreen Forest Symposium, Forest Research Institute, Dehradun.

- Kumar, C.A., K.P. Babu & P.N. Krishnan (2002). Seed storage viability of *Myristica malabarica* Lam. an endemic species of southern Western Ghats (India). Seed Science & Technology 30: 651–657.
- Mabberly, D.J. (1987). The Plant Book. Cambridge University Press, Cambridge, 320pp.
- Maguire, J.D. (1962). Speed of germination aid in selection and evaluation of seedling emergence and vigour. *Crop Science* 2: 176–177.
- Mng'omba, S.A., E.S. du Toit, K. Festus & Akinnifesi (2007). Germination characteristics of tree seeds: spotlight on South African tree species. *Tree and Forestry Science and Biotechnology* 1–8.
- Rajeshwari, D. (2001). Studies on the Mycoflora, Viability and Germination Studies of the Seeds of Selected Tree Species of the Western Ghats. PhD Thesis. Department of Applied Botany, Mangalore University.
- Roberts (1973). Predicting the storage life of seeds. Seed Science and Technology 1: 499–514.
- Roby, T.J., J. Jose & P.V.K. Nair (2014). Checklist of flora of *Myristica* swamps - a Critically Endangered fresh water ecosystem of southern Western Ghats of Kerala, India. *Indian Forester* 140(6): 608–616.
- Schmidt, L. (2000). Guide to Handling of Tropical and Subtropical Forest Seed. Danida Forest Seed Centere, 17–18pp.
- Smith, M.T., S.P.B. Wang & P.H. Msanga (2009). Tropical Tree Seed Manual. United States Department of Agriculture Forest Service, 14–176pp.
- Tambat, B., K. Vishwanath, G.N. Chaithra & T.S. Hareesh (2006). Improved germination of *Gymnacranthera canarica* Warb. an endangered, endemic tree species of *Myristica* swamps, Western Ghtas, India. *Seed Science and Technology* 34: 603–608.
- Tambat, K.B., K. Vishwanath, G.N. Chaithra & R.P. Gunaga (2007). A report on seed abnormality in *Gymnacrathera farquhariana* (Hook. f.& Thoms.) Warb. (Myristicaceae), an endangered swampy species of Western Ghats. *Indian Forester* 133: 1075–1080.
- Varghese, B., R. Naithani & M.E. Dullo (2002). Seed storage behavior in Madhuca indica J.F. Gmel. Seeds Science and Technology 30: 107–117.
- Vinayachandra, & K.R. Chandrashekar (2011). Seed storage behavior of *Knema attenuata* an endemic species of Western Ghats, India. *Journal of Forestry Research* 22(4): 611–614.







All articles published in the Journal of Threatened Taxa are registered under Creative Commons Attribution 4.0 International License unless otherwise mentioned. JoTT allows unrestricted use of articles in any medium, reproduction and distribution by providing adequate credit to the authors and the source of publication.

ISSN 0974-7907 (Online); ISSN 0974-7893 (Print)

July 2016 | Vol. 8 | No. 7 | Pages: 8953–9052 Date of Publication: 26 July 2016 (Online & Print) DOI: 10.11609/jott.2016.8.7.8953-9052

www.threatenedtaxa.org

Article

Bats (Mammalia: Chiroptera) of the southeastern Truong Son Mountains, Quang Ngai Province, Vietnam

-- Nguyen Truong Son, Thomas J. O'Shea, Jeffery A. Gore, Csorba Gabor, Vuong Tan Tu, Tatsuo Oshida, Hideki Endo & Masaharu Motokawa, pp. 8953–8969

Communication

An assessment of human-elephant conflict and associated ecological and demographic factors in Nilambur, Western Ghats of Kerala, southern India

-- C.K. Rohini, T. Aravindan, P.A. Vinayan, M. Ashokkumar & K.S. Anoop Das, Pp. 8970–8976

Review

An updated checklist of shrimps on the Indian coast

-- Vijay Kumar Deepak Samuel, Chemmencheri Ramakrishnan Sreeraj, Pandian Krishnan, Chermapandi Parthiban, Veeramuthu Sekar, Kanagaraj Chamundeeswari, Titus Immanuel, Patro Shesdev, Ramachandran Purvaja & Ramachandran Ramesh, Pp. 8977–8988

View Point

Can philately sensitise people to wildlife / conservation? An introduction to thematic philately and a visual treatise concerning the variety of philatelic material available on owls (Aves: Strigiformes)

-- M. Eric Ramanujam, Pp. 8989–9003

Short Communications

Noteworthy additions to the flora of Uttarakhand, western Himalaya, India

-- Ishwari D. Rai, Gajendra Singh & Gopal S. Rawat, Pp. 9004–9008

Seed germination studies on *Gymnacranthera canarica* (King) Warb. - a Vulnerable tree species of a highly threatened *Myristica* swamp ecosystem

-- K. Keshavachandra & G. Krishnakumar, Pp. 9009–9013

A first note on foliicolous lichens of Assam, India -- Pooja Gupta & G.P. Sinha, Pp. 9014–9023

Notes

A recent record of the Indo-Pacific Humpback Dolphin Sousa chinensis (Osbeck, 1765), (Mammalia: Cetartiodactyla: Delphinidae) from the western shores of Kachchh, Gujarat, India

-- Devanshi Kukadia, Mayurdan K. Gadhavi, N. Gokulakannan, G.V. Gopi, Gautam Talukdar & K. Sivakumar, Pp. 9024–9026

A confirmation of the occurrence of *Euploea sylvester hopei* Felder & Felder, 1865 (Double-branded Blue Crow) from Kaptai National Park, Rangamati District, Bangladesh -- Tahsinur Rahman Shihan, Pp. 9027–9029

A century later: Tricolored Pied Flat Coladenia indrani uposathra Fruhstorfer, 1911 (Hesperiidae: Pyrginae) and Crenulate Oakblue Apporasa atkinsoni Hewitson, 1869 (Lycaenidae: Theclinae) reported from Manipur, India -- Baleshwor Singh Soibam, Harmenn Huidrom & Jatishwor Singh Irungbam, Pp. 9030–9033

On the distribution of *Aeshna petalura* Martin, 1908 (Odonata: Anisoptera: Aeshnidae) in the Indian subcontinent -- R. Babu & G. Srinivasan, Pp. 9034–9037

Notes on the occurrence of *Mortonagrion aborense* Laidlaw, **1914 (Odonata: Coenagrionidae) from lower West Bengal, India** -- Arajush Payra & Ashish D. Tiple, Pp. 9038–9041

First record of *Speculitermes chadaensis* Chatterjee & Thapa, **1964 (Isoptera: Termitidae) from the Western Ghats, India** -- Poovoli Amina, K. Rajmohana & K.V. Bhavana, Pp. 9042–9044

A first report of egg parasitism in the Tropical Tasar Silkworm *Antheraea mylitta* (Drury) occurring on cashew -- K. Vanitha & S. Santhosh, Pp. 9045–9047

Gentiana saginoides Burkill (Magnoliopsida: Gentianales: Gentianaceae) rediscovered from Sunderdhunga Valley in Uttarakhand 155 years after description: notes on its population status

-- Dharmendra S. Rawat, Charan S. Rana, Harish Singh & Manish Karnatak, Pp. 9048–9052



