

The Journal of Threatened Taxa (JoTT) is dedicated to building evidence for conservation globally by publishing peer-reviewed articles online every month at a reasonably rapid rate at www.threatenedtaxa.org. All articles published in JoTT are registered under Creative Commons Attribution 4.0 International License unless otherwise mentioned. JoTT allows unrestricted use, reproduction, and distribution of articles in any medium by providing adequate credit to the author(s) and the source of publication.

# Journal of Threatened Taxa

Building evidence for conservation globally

www.threatenedtaxa.org ISSN 0974-7907 (Online) | ISSN 0974-7893 (Print)

# **COMMUNICATION**

# HERPETOFAUNA ASSEMBLAGE IN TWO WATERSHED AREAS OF Kumoan Himalaya, Uttarakhand, India

Kaleem Ahmed & Jamal A. Khan

26 February 2021 | Vol. 13 | No. 2 | Pages: 17684–17692 DOI: 10.11609/jott.5587.13.2.17684-17692





For Focus, Scope, Aims, Policies, and Guidelines visit https://threatenedtaxa.org/index.php/JoTT/about/editorialPolicies#custom-0 For Article Submission Guidelines, visit https://threatenedtaxa.org/index.php/JoTT/about/submissions#onlineSubmissions For Policies against Scientific Misconduct, visit https://threatenedtaxa.org/index.php/JoTT/about/editorialPolicies#custom-2 For reprints, contact <ravi@threatenedtaxa.org>

The opinions expressed by the authors do not reflect the views of the Journal of Threatened Taxa, Wildlife Information Liaison Development Society, Zoo Outreach Organization, or any of the partners. The journal, the publisher, the host, and the partners are not responsible for the accuracy of the political boundaries shown in the maps by the authors.

Publisher & Host



Member



Journal of Threatened Taxa | www.threatenedtaxa.org | 26 February 2021 | 13(2): 17684–17692

ISSN 0974-7907 (Online) | ISSN 0974-7893 (Print)

https://doi.org/10.11609/jott.5587.13.2.17684-17692

#5587 | Received 26 November 2019 | Final received 04 December 2020 | Finally accepted 12 February 2021

# Herpetofauna assemblage in two watershed areas of Kumoan Himalaya, Uttarakhand, India

### Kaleem Ahmed 1 🕩 & Jamal A. Khan 🕩

<sup>1,2</sup> Conservation Ecology Research Group, Conservation Monitoring Centre, Department of Wildlife Sciences, Aligarh Muslim University, Aligarh, Uttar Pradesh 202002, India.  $^{\rm 1}$  kahmed2@myamu.ac.in (corresponding author),  $^{\rm 2}$  secretarywsi@gmail.com

Abstract: We surveyed herpetofauna along the poorly-explored region of two watersheds of Kumoan Himalaya, Dabka and Khulgarh. Adaptive cluster method was used to collect forest floor reptiles, and stream transect was used for stream reptiles and amphibians. In total, 18 species of reptiles were recorded in two watersheds, with 15 and nine species recorded in Dabka and Khulgarh, respectively. Forest floor density of reptiles was 87.5/ha in Dabka and 77.7/ha in Khulgarh. In terms of species, Asymblepharus ladacensis and Lygosoma punctatus density were highest in Dabka and Khulgarh, respectively. Eight species of amphibians were recorded in Dabka with a density of 9.4/ha and four species in Khulgarh with density of 5.2/ha. In both watersheds, density of Euphlyctis cyanophlyctis was highest. Reptilian and amphibian diversity of Dabka was 1.52 and 1.23, respectively, and in Khulgarh 0.43 and 0.23, respectively. In both watersheds reptile density, diversity and richness decreased with increasing elevation. Reptile density showed a weak correlation with microhabitat features such as litter cover, litter depth, and soil moisture in both watersheds. Amphibian density was positively correlated with soil moisture, litter cover, and litter depth. Comparison showed that Dabka is richer and more diverse than Khulgarh, presumably because of the undisturbed habitat, broad and slow stream, and deeper forest litter of the former.

Keywords: Amphibians, Dabka, Khulgarh, microhabitat, reptiles, watersheds, western Himalaya.

#### Editor: Raiu Vvas. Vadodara. Guiarat. India.

Date of publication: 26 February 2021 (online & print)

Citation: Ahmed, K. & J.A. Khan (2021). Herpetofauna assemblage in two watershed areas of Kumoan Himalaya, Uttarakhand, India. Journal of Threatened Taxa 13(2): 17684-17692. https://doi.org/10.11609/jott.5587.13.2.17684-17692

Copyright: © Ahmed & Khan 2021. Creative Commons Attribution 4.0 International License. JoTT allows unrestricted use, reproduction, and distribution of this article in any medium by providing adequate credit to the author(s) and the source of publication.

Funding: Department of Science and Technology (DST), NRDMS Division, Government of India.

Competing interests: The authors declare no competing interests.

Author details: DR. KALEEM AHMED is working as Assistant Professor in the Department of Wildlife Sciences, AMU, Aligarh and engaged in the field of wildlife research from last ten years. DR. JAMAL A. KHAN is a renowned Wildlife Scientist, Professor and Chairman of Department of Wildlife Sciences, AMU, Aligarh.

Author contribution: The data collection, analysis and writing was done by KA under the guidance of JAK. JAK is also the PI of the project under which the present study was conducted.

Acknowledgements: We thank the Department of Science and Technology (DST), NRDMS Division, Government of India for funding this study under the project "Documenting pattern of faunal diversity in Dabka and Khulgarh watershed areas of Kumoan Himalayas Uttarakhand, India". We are thankful to field assistants of the study sites for their excellent help in data collection. We also thank two anonymous reviewers for their helpful comments in improving the manuscript.





 $(\mathbf{\hat{h}})$ 

(cc)

### INTRODUCTION

Amphibians and reptiles play integral roles in food webs as herbivores, predators and prey, and they also connect aquatic and terrestrial ecosystems (Schenider et al. 2001; Ahmed 2010). Unlike birds and mammals, herpetofauna in India have not been studied in detail (Vasudevan et al. 2001), with most studies restricted to the rainforests of the Western Ghats (Myers 1942; Inger et al. 1984; Vasudevan et al. 2006; Naniwadekar & Vasedevan 2007; Chandramouli & Ganesh 2010; Venugopal 2010; Murali & Raman 2012; Balaji et al. 2014; Bhupathy et al. 2016; Garg & Biju 2017; Chaitanya et al. 2018; Ganesh et al. 2018; Harikrishnan et al. 2018; Malik et al. 2019; Ganesh & Achyuthan 2020) and northeastern India (Ahmed et al. 2009; Das et al. 2009; Chhetri et al. 2010; Purkayastha et al. 2011; Pan et al. 2013; Vogel & Ganesh 2013; Roy et al. 2018). Sporadic studies have described or recorded new species for the western Himalaya (Murthy & Sharma 1976; Saikia et al. 2007; Negi & Banyal 2016; Santra et al. 2019).

Gibbons et al. (2000) enumerated six causes of global decline in herpetofauna: habitat loss and degradation, introduced invasive species, environmental pollution, disease and parasitism, unsustainable use, and global climate change. These causes are present in India where conservation strategies are mostly based on glamorous taxa such as birds and mammals, and thus may neglect smaller and less conspicuous vertebrates such as amphibians and reptiles (Vasudevan et al. 2006). The inclusion of smaller vertebrates in management plans for any particular region is necessary for the overall conservation of biodiversity at local as well as landscape-level (Pawar et al. 2007). Information on the herpetofauna species constellation appears to be largely neglected regionally. Moreover, the information available mostly restricted to some protected areas, and there is a need to study amphibians and reptiles, particularly at watersheds, which are ecological islands of these species.

In the present study, we present and discuss the species composition and abundance of the herpetofauna of the two watershed areas in northern India. The paper investigates species diversity and abundance of reptiles and amphibians in watersheds on mountains in northern India. For the first time ecological and distributional data are provided for the herpetofauna of Kumoan Himalaya, particularly the watersheds. Due to little or no herpetological information in this region, this work can be essential for understanding the ecosystem in this region. The data collected is valuable not only to 676)

assess current biodiversity and abundance scientifically, but also to estimate them in the future, which will aid efficient conservation.

### **STUDY AREA**

The Khulgarh Watershed Area (KWA) lies between 29.575—29.683 °N and 79.537—79.616 °E in Almora District of Kumaon Himalaya, Uttarakhand, northern India (Fig. 1). The area spreads over 32km<sup>2</sup> and represents middle Shiwaliks. It is situated 15km west of Almora Town and encompasses 34 villages. There are three distinct seasons: summer, winter, and monsoon. The average annual temperature of the watershed is 20°C and the elevation of the area ranges 1,100–2,200 m. The most dominating tree species in the study area was *Pinus roxburghii* both in forested and outside forest areas. Other dominant tree species found in the area were *Quercus incana* and *Lyonia ovalifolia*.

Dabka Watershed Area (DWA) has an area of about 69.06km<sup>2</sup> and lies between 29.505-29.402 <sup>o</sup>N and 79.298–79.427 °E in the region of lesser Himalaya in the state of Uttarakhand (Ahmed 2010) (Fig. 1). The climate of the area is cold and temperate with temperate vegetation. The monsoon starts at the end of June and ceases by the middle of September. This area falls in different altitudinal ranges of 500-2,600 m. In the lower elevations of 600–900 m near Kotabagh, the mean annual temperature varies from 18.9°C to 21.1°C with a mean annual rainfall of 2,860.3mm. In the warm temperate zone of 900-1,800 m, the mean annual temperature varies from 13.9 to 18.9°C with mean annual rainfall of 3,623.33mm. In the cold temperate zone of 1,800-2,500 m, the mean annual temperature varies from 10.3 to 13.9°C with an annual rainfall of 1,750mm. DWA is a reserve forest, which is divided into forest ranges, Vinayak and Naina. Most of the study area was located under Vinayak forest range of Kumaon division with dominating Quercus leucotricophora, and a few patches of Pinus roxburgii, Taxus baccata, and Cedrus deodara trees are also present. Rhododendron arborium trees are common throughout the area because both KWA and DWA were present in similar ecological conditions and KWA has more disturbed habitat than DWA (Ahmed 2010), so, we compared them based on their elevation pattern and disturbance factor.

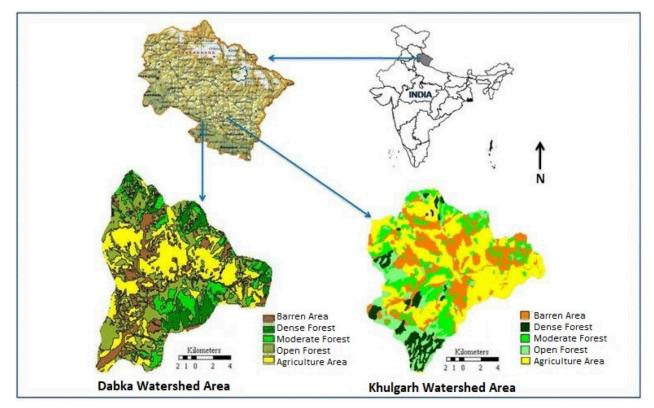


Figure. 1. The location of Dabka and Khulgarh watershed areas.

### METHODS

Reptiles were sampled using the adaptive cluster sampling method (Ishwar et al. 2001). The basic sampling unit used was 5m x 5m randomly laid quadrats. If a reptile was sighted in one of these quadrats (hereafter referred to as primary quadrats), additional quadrats (secondary quadrats) of the same dimension were searched on the four sides of the primary quadrat. There was a gap of one meter between the primary and secondary quadrats. If any of these four quadrats had reptiles, further quadrats were laid around them until the quadrat with reptiles was surrounded by the guadrats without reptiles. The whole network of quadrats with reptiles then becomes a cluster. If the primary quadrat did not have any reptile, the sampling was carried out in the next, randomly selected quadrat. In order to minimize the chances of missing animals during search efforts, two observers searched the guadrat from opposite sides towards the center. We also searched study sites opportunistically to confirm the record of species that are rare and may not be recorded by the standard methods. We identified all species whenever possible and released them back into their natural habitats.

In addition to the adaptive cluster sampling method,

three quadrats of 5m x 1,000m along the streams were established. Stream was considered as center of quadrat, and sampling was carried on both sides of the stream simultaneously. Loose rocks and leaf litter was carefully turned, and cavities were prodded for reptilian species. In DWA, 40 permanent quadrats were laid and monitored for two seasons (summer and winter), amounting to 300 quadrats (both primary and secondary). In KWA 30 permanent quadrats were laid amounting to 250 quadrats (both primary and secondary) in two seasons (summer and winter). Data were collected from September 2007 to June 2009 except monsoon for stream transects.

The amphibian community was sampled using the methods described by Vasudeven et al. (2001). Amphibians were sampled using a combination of the adaptive cluster sampling method and visual encounters. Opportunistic records were also maintained. The adaptive sampling was done along streams on the forest floor with the same procedure as reptiles. In DWA 4 streams and in KWA 3 streams transect were established and monitored (Table 3). During monsoon the stream became flooded, therefore, sampling was abandoned. Herpetofauna were surveyed during mid-day as mostly the species come out from their refuge for basking when the ambient temperature turns warmer (Hill et al. 2005).

### Analysis

Data were summarized, and density was calculated for each species. Shannon-Weiner index (H') was used for measuring diversity, and Simpson's diversity index (D) was used for calculating evenness. Margalef's diversity index (RI) was used to measure richness of species on different transects and in different seasons. Pearson's product moment correlation coefficient was used to examine the correlation of reptile and amphibian density with different habitat variables.

### RESULTS

## Reptiles

**Dabka Watershed Area:** In DWA, 15 species of reptiles were recorded (Appendix I). Overall reptile density was 87.52 individuals/ha. Overall diversity, richness, and evenness of reptiles were 1.519, 0.932, and 0.759, respectively. Density of reptiles was higher in summer (127/ha) than in winter (50.4/ha). The diversity, richness, and evenness of reptiles were higher in summer than in winter (Table 1). In terms of species, *Asymblepharus ladacensis* density was highest (43.75/ha), followed by *Eutropis carinata* (27.22/ha), *Laudakia tuberculata* (25/ha), *Calotes versicolor* (12.5/ha), and *Eutropis macularia* (12.5/ha).

**Khulgarh Watershed Area:** In KWA, nine species of reptiles were recorded (Appendix I) with overall density of 77.71/ha. Overall diversity, richness and evenness of reptiles were 1.227, 0.733, and 0.659, respectively. *Lygosoma punctatus* density was highest (110.37/ha), followed by *Eutropis macularia* (35.57/ha), *Laudakia tuberculata* (30.76/ha), and *Calotes versicolor* (10.12/ha). Reptilian density, diversity, richness, and evenness were found to decrease with the increase of elevation in both watersheds (Figs. 2–5). Reptile density showed weak positive correlations with soil moisture in both watersheds (Table 2). Density was positively correlated with litter cover and litter depth weakly to moderately (Table 2).

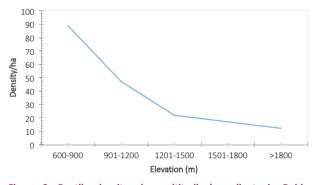
#### Amphibians

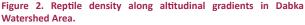
**Dabka Watershed Area:** In DWA eight species of amphibians were recorded (Appendix II). Overall, amphibians density was 9.38/ha. Diversity, richness, and evenness were 0.426, 0.674, and 0.278, respectively. In total, 221 individuals were encountered in DWA. In Baghjala transect, 111 individuals contributing to six Table 1. Diversity, richness, and evenness of reptiles in different seasons in Dabka and Khulgarh watershed areas.

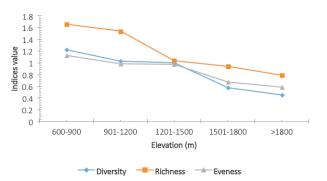
Index	DWA			KWA
	Winter	Summer	Winter	Summer
Diversity	0.413	0.981	0.213	0.589
Richness	1.325	2.513	1.542	1.653
Evenness	0.931	1.431	0.831	1.00

Table 2. Correlations of reptile density with nine microhabitat variables in Dabka and Khulgarh watershed areas (\*p<0.01).

Microhabitat variables	DWA	KWA	
Slope	-0.026	0.030	
Soil moisture	0.122*	0.160*	
Canopy cover	0.018	0.089	
Shrub cover	0.085	0.068	
Herb cover	0.020	-0.098	
Presence of logs	0.414	-0.049	
Presence of rocks	0.052	-0.147	
Litter cover	0.216*	0.330*	
Litter depth	0.318*	0.536*	









Ahmed & Khan

Table 3. Density of amphibians (individuals/ha) on different stream transects in Dabka and Khulgarh watershed areas.

DWA		KWA		
Stream Transect		Stream Transect		
Chand	1.21	Sayhedevi	2.43	
Mahadav	4.12	Kosi	5.10	
Baghjala	22.21	Kovodov	10.22	
Gugukhan	3.11			

Table 4. Amphibian density (individuals/ha) in Dabka and Khulgarh watershed areas.

Species	DWA	KWA
Duttaphrynus melanostictus	2.22	0.023
Duttaphrynus himalayanus	1.11	1.04
Euphlyctis cyanophlyctis	23.34	11.23
Hoplobatrachus tigerinus	0.24	-
Hoplobatrachus crassus	1.21	-
Nanorana liebigii	2.23	0.87
Limnonectes limnocharis	0.91	-
Amolops marmoratus	10.22	-

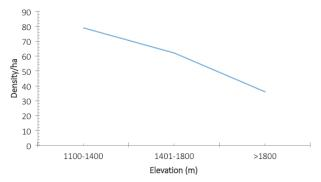


Figure 4. Reptiles density along altitudional gradients in Khulgarh Watershed Area.

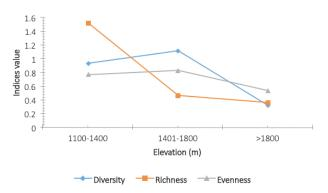


Figure 5. Reptiles diversity, richness, and evenness along altitudional gradients in Khulgarh Watershed Area.

Table 5. Correlations of amphibian density with nine microhabitat variables in Dabka and Khulgarh watershed areas (\*p<0.01).

Habitat variables	DWA	KWA
Slope	0.019	-0.360
Soil moisture	0.621*	0.485*
Canopy cover	-0.077	-0.015
Shrub cover	0.175	0.149
Herb cover	-0.067	-0.044
Presence of logs	-0.061	0.061
Presence of rocks	0.017	0.061
Litter cover	0.170*	0.299*
Litter depth	0.202*	0.316*

species were encountered with a density of 22.21/ha, followed by 61 individuals of three species in Mahadev, 29 individuals of two species in Gugukhan, and 20 individuals of two species in Chand transect (Table 3). In terms of species, the density of *Euphlyctis cyanophlyctis* was found highest (23.34/ha), followed by *Amolops marmoratus* (10.22/ha) and *Duttaphrynus melanostictus* (2.22/ha) (Table 4).

**Khulgarh Watershed Area:** Four species of amphibians were recorded in KWA, which were also present in DWA. Overall amphibian density was 5.23/ ha. Diversity, richness, and evenness were 0.234, 0.174, and 0.025, respectively. Density in Kovodov transect was found highest (10.22/ha), followed by Kosi (5.10/ ha) (Table 3). In terms of species, overall density of *Euphlyctis cyanophlyctis* was found highest (11.23/ha), followed by *Duttaphrynus himalayanus* (1.04/ha) (Table 4).

A total of 151 individuals were encountered in KWA. Of these 84 individuals of three species were encountered in Kovodov transect, followed by 36 individuals of two species in Kosi transect and 31 individuals of two species in Sayhedevi transect.

Amphibian density showed weak positive correlations with litter cover and litter depth in both watersheds (Table 5). Amphibian density had moderate to relatively high positive correlations with soil moisture in both watersheds (Table 5).

## DISCUSSION

### Reptiles

The overall reptilian density in DWA and KWA was 87.5/ha and 77.7/ha, respectively, during the entire study period. These values are much lower than 154/ha

recorded in Panama (Inger 1980) and 108/ha recorded in KMTR in Western Ghats (Kumar et al. 2001), but they are similar to the 66.5/ha recorded in the Garhwal Himalaya (Dar et al. 2008). The higher density recorded in Panama and the Western Ghats can be attributed to these studies being conducted in tropical rainforests, whereas the present study was conducted in subtropical areas of the Himalaya. Kumar et al. (2001) reported 54 species from KMTR, and Inger et al. (1984) and Dar et al. (2008) reported 33 and 10 species, respectively, in Garhwal Himalaya. In our study, 15 species were recorded. Fewer species in the two watersheds may be due to small study sites located in sub-tropical areas of Kumoan Himalayas (Dar et al. 2008)

In both DWA and KWA, the density of reptiles was higher in summer than in winter. Lower density in winter may be due to harsh climatic conditions in both sites, however, the high density in summer may be also due to high density of non-snake reptiles including geckos and agamids (Dar et al. 2008). There were some differences in abundance in both watersheds. Overall, a higher number of species was recorded in DWA with more diversity and richness than KWA. This may reflect the general topographical condition of DWA starting from 500 to 2,600 m, thus representing the species of both lower and higher altitudes. Skinks and agamids formed dominant groups in both watersheds. Snakes were more abundant in DWA than in KWA, but contributed to a small portion of forest floor reptiles in both sites. Low abundance of snakes could be due to their secretive nature, and thus they escape detection during sampling (Ahmed 2010).

Change in reptilian abundance along altitudinal gradients has been documented in previous studies (Fauth et al. 1989; Bhupathy & Kannan 1997; Dar et al. 2008; Chettri et al. 2010; Gautam et al. 2020). The results of both the study sites showed a decline in density with altitude. Porter (1972) believes that this might be primarily due to the decline in temperature. Atmospheric temperature is considered as dominant factor for the elevational zonation of life in Himalaya (Mani 1974) and terrestrial reptiles respond more strongly to temperature than moisture (Hofer et al. 1999). It seems logical because reptiles are ectothermic, and thus, temperature plays a vital role in their ecology.

Reptile density showed a positive correlation with leaf litter cover, litter depth, and soil moisture. This was particularly demonstrated by skinks and agamids. There was also a preference for certain structural diversity in the ground vegetation characters. This association of geckos, skinks has already been shown by Kumar et (H)

al. (2001) and Dar et al. (2008). Agamids, which were dominated by *Calotes*, preferred more rocky and open canopy than skinks. The specific habitat features are essential for leaf litter reptiles as they can meet the conflicting demands of thermoregulation, predator avoidance, and participation in other activities (Lima & Dill 1990). It might also be possible that a cool and humid environment below litter provides good microclimatic conditions for arthropods, which are major prey animals for the forest floor reptiles (Kumar et al. 2001). Because snakes are predatory in nature, their local distribution might be influenced by the distribution of their prey abundance such as lizards and frogs (Dar et al. 2008).

#### Amphibians

Amphibian density in both areas showed positive correlations with litter cover and litter depth. Deep litter may provide a wider range of microhabitat, allowing more individuals and species to coexist in the litter microhabitat (Fauth et al. 1989), or provide refuge from predation (Lieberman 1986). Lieberman & Dock (1982) argued that litter may sustain large arthropod prey population. Block & Morrison (1998) found that litter depth is an important factor in habitat selection in amphibians and reptiles. In addition, various biotic and abiotic factors are also reported to influence the distributions of amphibians. Anuran activity temperature can also be predicted accurately from environmental temperature; therefore, ambient temperature is a crucial factor that limits their distribution (Navas 2003). In the present study, amphibian density showed a positive correlation with soil moisture in both watersheds. Naniwadekar & Vasedevan (2007) also found that Increase in soil moisture and decrease in soil temperature were associated with increase in amphibian species richness. This correlation is reasonable because amphibians have soft skin and are sensitive to temperature and precipitation, and thus prefer moist habitat. Moreover, Khatiwada et al. (2019) found among all the environmental variables, elevation, surface area and humidity were the best predictors of species richness, abundance and composition of amphibians, and high elevations in the tropics are also characterized by greater soil moisture and abundant perennial running or stagnant water that provides suitable microhabitats for anurans (Navas 2003).

Baghjala in DWA and Sayadevi in KWA were found with the highest density of amphibians. It might be due to the presence of water till late winter, less rocky and width of the stream (Kaleem Ahmed personal observation). In addition to these, streams were wide as compared to others, as a result, slowing the flow

(Ma

and creating stagnant pools for species like *Euphlyctis cyanophlyctis* to flourish. The low density of amphibians was recorded in Kosi and Sayadevi streams in KWA and Gugukhan and Mahadav streams in DWA. These streams were perennial but quite deep, and amphibians like water seem to avoid deep water (Dar et al. 2008). Hecnar & M'Closkey (1998) also found a negative correlation of amphibian density with water depth. Low density in Chand stream may be due to the fast flow of the water; amphibians are known to avoid fast-flowing streams (Dar et al. 2008).

Higher density and diversity of amphibians in DWA than in KWA might be due to the general topography of the area starting from 550 to 2,600 m, representing the species of both Himalayan foothills as well as middle Himalaya. Another reason may be fewer disturbances and the larger area of DWA (69.06km<sup>2)</sup> compared to KWA (32km<sup>2</sup>). Overall, it is concluded that DWA is more diverse and richer in reptiles and amphibians than KWA. This study indicates that watersheds of Kumoan Himalaya is rich in herpetofaunal diversity, which decreases along the elevation gradients. This is because they can provide suitable habitats for herpetofauna (i.e., more humidity and food). Moreover, unequal distribution of different habitat types (more forested area and less barren and agriculture area in DWA as compared to KWA) may provide herpetofauna suitable habitat to flourish more in DWA. Overall, our results could provide important baseline information to design effective conservation and management strategies in the future.

#### REFERENCES

- Ahmed, K. (2010). A study on faunal diversity of Dabka and Khulgarh Watershed Areas of Kumoan Himalayas, Uttarakhand, India. PhD Dissertation, Department of Wildlife Sciences, AMU, Aligarh, Uttar Pradesh, India, 274pp.
- Ahmed, M.F., A. Das & S.K. Duta (2009). Amphibians and Reptles of Northeast India. A Photographic Guide. Aaranyak, Guwahat, India, 169pp.
- Balaji, D., R. Sreekar & S. Rao (2014). Drivers of reptile and amphibian assemblages outside the protected areas of Western Ghats, India. *Journal of Nature Conservation* 22: 337–341. https://doi. org/10.1016/j.jnc.2014.03.004
- Bhupathy, S. & P. Kannan (1997). Status of agamid lizards in the Western Ghats of Tamil Nadu, India. Salim Ali Centre for Ornithology and Natural History, Technical Report No. 5, Coimbatore.
- Bhupathy, S., V.J. Jins, S. Babu & J. Jose (2016). Distribution and conservation status of the caenophidian snake, *Xylophis captaini* Gower & Winkler, 2007 in the Western Ghats, India. *Current Science* 110: 908–912.
- Block, W.M. & M. Morrison (1998). Habitat relationship of amphibians and reptiles in California Oak Woodlands. *Journal of Herpetology* 32: 51–60.
- Chaitanya, R., A. Khandekar, D.G. Caleb, N. Mukherjee, A. Ghosh & V. Giri (2018). Herpetofauna of the Meghamalai Wildlife

Sanctuary, southern Western Ghats, India: an updated checklist with annotations on taxonomy and nomenclature. *Journal of the Bombay Natural History Society* 115: 21–37.

- **Chandramouli, S.R. & S.R. Ganesh (2010).** Herpetofauna of southern Western Ghats, India-reinvestigated after decades. *Taprobanica* 2(2): 8–21.
- Chettri, B., S. Bhupathy & B.K. Acharya (2010). Distribution pattern of reptiles along an eastern Himalayan elevation gradient, India. *Acta Oecologica* 36: 16–22. https://doi.org/10.1016/j.actao.2009.09.004
- Dar, T.A., J.A. Khan, B. Habib, S.P.S. Khushwaha & N. Mendiritta (2008). Assessment of herpetofaunal assemblage in Phakat and Pathri Rao Watershed Areas, Uttarakhand, India. *International Journal of Ecology and Environmental Science* 34: 207–213.
- Das, A., S. Uttam, B.H.C.K. Murthy, S. Dey & S.K. Dutta (2009). A herpetofaunal inventory of Barail Wildlife Sanctuary and adjacent regions, Assam, north-eastern India. *Hamadryad* 34(1): 117–134.
- Fauth, J.B., B.I. Crother & J.B. Slkowinski (1989). Elevational patterns of species richness, evenness and abundance of Costa Rican leaflitter herpetofauna. Biotropica 21: 178–185.
- Ganesh, S.R. & N.S. Achyuthan (2020). A new species of shieldtail snake (Reptilia: Squamata: Uropeltidae) from Kolli Hill complex, southern Eastern Ghats, peninsular India. *Journal of Threatened Taxa* 12(4): 15436–15442. https://doi.org/10.11609/jott.5680.12.4.15436-15442
- Ganesh, S.R., A. Kalaimani, P. Karthik, N. Baskaran, R. Nagarajan & S.R. Chandramouli (2018). Herpetofauna of southern Eastern Ghats, India – II from Western Ghats to Coromandel Coast, Asian Journal of Conservation Biology 7(1): 28–45.
- Garg, S. & S.D. Biju (2017). Description of four new species of Burrowing Frogs in the *Fejervarya rufescens* complex (Dicroglossidae) with notes on morphological affinities of *Fejervarya* species in the Western Ghats. *Zootaxa* 4277(4):45–490. https://doi.org/10.11646/ zootaxa.4277.4.1
- Gautam, B., M.K Chalise, K.B Thapa & S. Bhattarai (2020). Distributional Patterns of Amphibians and Reptiles in Ghandruk, Annapurna Conservation Area, Nepal. *IRCF Reptiles & Amphibians* 27(1): 18–28
- Gibbons, J.W., D.E. Scott, T.J. Ryan, K.A. Buhlmann, T.D. Tuberville, B. Metts, J.L. Greene, T.M. Mills, Y. Leiden, S.M. Poppy & C.T. Winne (2000). The global decline of reptiles, deja' vu amphibians. *Bioscience* 50: 653–666.
- Harikrishnan, S., D. Mudappa & T.R.S. Raman (2018). Herpetofaunal survey in rainforest remnants of the Western Ghats, India. *The Herpetological Bulletin* 146: 8–17.
- Hecnar, S.J. & R.T. M'Closkey (1998). Species richness patterns of amphibians in southwestern Ontario ponds. Journal of Biogeography 25: 763–772. https://doi.org/10.1046/j.1365-2699.1998.2540763.x
- Hill, D., M. Fasham, G. Tucker, M. Shewry & P. Shaw (Eds.) (2005). Handbook of Biodiversity Methods Survey, Evaluation and Monitoring. Cambridge University Press, 573pp.
- Hofer, U., L.F. Bersier & D. Borcard (1999). Spatial organization of a herpetofauna on an elevational gradient revealed by null model tests. *Ecology* 80: 976–988.
- Inger, R.F. (1980). Density of floor dwelling frogs and lizards in lowland forests of Southeast Asia & Central America. *American Naturalist* 115: 761–770.
- Inger, R.F., H.B. Shaffer, M. Koshy & R. Bakde (1984). A report on a collection of amphibians and reptiles from Ponmudi, Kerala, south India. *Journal of the Bombay Natural History Society* 81: 406–570.
- Ishwar, N.M., A. Kumar & R. Chellam (2001). Distribution of forest floor reptiles in the rainforest of Kalakad Mundanthurai Tiger Reserve, south India. *Current Science* 80: 413–418.
- Khatiwada, J.R., T. Zhao, Y. Chen, B. Wang, F. Xie, D.C. Cannatella & J. Jiang (2019). Amphibian community structure along elevation gradients in eastern Nepal Himalaya. *BMC Ecology* 19: 19. https:// doi.org/10.1186/s12898-019-0234-z
- Kumar, A., R. Chellam, B.C. Choudhury, D. Mudappa, K. Vasudevan, N.M. Ishwar & B.R. Noon (2002). Impact of rainforest fragmentation on small mammals and herpetofauna in the Western Ghats, south

India. A Summary of Research Findings. Wildlife Institute of India, Dehradun, 142pp.

- Lieberman, S. & C.F. Dock (1982). Analysis of the leaf litter arthropod fauna of a lowland evergreen forest site (La Selva, Costa Rica). *Revista de Biologia Tropical* 30:27–34.
- Lieberman, S.S. (1986). Ecology of the leaf litter herpetofauna of a Neotropical rain forest (La Selva, Costa Rica). *Acta Zoologica Mexicana* 15:1–71.
- Lima, S.L. & L.M. Dill (1990). Behavioral decisions made under the risk of predation: a review and prospectus. *Canadian Journal of Zoology* 68: 619–640.
- Mallik, A.K., N.S. Achyuthan, S.R. Ganesh, S.P. Pal, S.P. Vijayakumar & K. Shanker (2019). Discovery of a deeply divergent new lineage of vine snake (Colubridae: Ahaetuliinae: Proahaetulla gen. nov.) from the southern Western Ghats of peninsular India with a revised key for Ahaetuliinae. *PLoS one* 14(7): e0218851. https://doi. org/10.1371/journal. pone.0218851
- Mani, M.S. (1974). Ecology and Biogeography in India. Dr. W. Junk. Publishers, The Hague, Netherlands, 771pp.
- Murali, R. & T.S. Raman (2012). CEPF Western Ghats Special Series: Streamside amphibian communities in plantations and a rainforest fragment in the Anamalai Hills, India. *Journal of Threatened Taxa* 4(9): 2849–2856. https://doi.org/10.11609/JoTT.o2829.2849-56
- Murthy, T.S.N. & B.D. Sharma (1976). A contribution to the herpetology of Jammu and Kashmir. *British Journal of Herpetology* 5: 533–538.
- Myers, G.S. (1942). A new frog from the Anamallai Hills, with notes on other frogs and some snakes from south India. *Proceedings of the Biological Society of Washington* 55: 49–56.
- Naniwadekar, R. & K. Vasudevan (2007). Patterns in diversity of anurans along an elevational gradient in the Western Ghats, South India. *Journal of Biogeography* 34: 842–853. https://doi. org/10.1111/j.1365-2699.2006.01648.x
- Navas, C.A. (2003). Herpetological diversity along Andean elevational gradients: links with physiological ecology and evolutionary physiology. Comparative Biochemistry and Physiology 133: 469– 485.
- Negi, R.K. & H.S. Banyal (2016). A Preliminary Study of Herpetofauna of Rakchham-Chhitkul Wildlife Sanctuary in Trans-Himalayan Baspa (Sangla) Valley, District Kinnaur, Himachal Pradesh, India. Journal of Research in Humanities and Social Science 4(11): 145–149.

- Pan, H., B. Chettri, D. Yang, K. Jiang, K. Wang, L. Zhang & G. Vogel (2013). A new species of the genus *Protobothrops* (Squamata: Viperidae) from southern Tibet, China and Sikkim, India. *Asian Herpetological Research* 4(2): 109–115.
- Pawar, S., M.S. Koo, C. Kelley, M.F. Ahmed, S. Chaudhuri & S. Sarkar (2007). Conservation assessment and prioritization of areas in Northeast India: Priorities for amphibians and reptiles. *Biological Conservation* 136: 346–361. https://doi.org/10.1016/j. biocon.2006.12.012
- Porter, K.R. (1972). Herpetology. W.B. Saunders, Co., Philadelphia, 524pp.
- Purkayastha, J., M. Das & S. Sengupta (2011). Urban herpetofauna: a case study in Guwahati City of Assam, India, *Herpetology Notes* 4: 195–202.
- Roy, J.K., R.H. Begum & M.F. Ahmed (2018). Amphibians of the Dibang River Basin, Arunachal Pradesh: an annotated checklist with distribution records. *Journal of Threatened Taxa* 10(15): 12940– 12952. https://doi.org/10.11609/jott.4249.10.15.12940-12952
- Saikia, U., D.K. Sharma & R.M. Sharma (2007). Checklist of the reptilian fauna of Himachal Pradesh, India. *Reptile Rap* 8: 6–9.
- Santra, V., J.B. Owens, S. Graham, W. Wüster, S. Kuttalam, O. Bharti, M. Selvan, N. Mukherjee & A. Malhotra (2019). Confirmation of *Naja oxiana* in Himachal Pradesh, India. The *Herpetological Bulletin* 150: 26–28.
- Schenider, R.L., M.E. Krasny, & S.J. Morreale (2001). Hands-on Herpetology: Exploring Ecology and Conservation. NSTA Press, Arlington, 149pp.
- Vasudevan, K., A. Kumar & R. Chellam (2006). Species turnover: The case of stream amphibians of rainforests in the Western Ghats, southern India. *Biodiversity and Conservation* 15: 3515–3525.
- Vasudevan, K., A. Kumar & R. Chellam (2001). Structure and composition of rainforest floor amphibian communities in Kalakad-Mundanthurai Tiger Reserve. *Current Science* 80: 406–412.
- Venugopal, P.D. (2010). Population density estimates of agamid lizards in human-modified habitats of the Western Ghats, India. *The Herpetological Journal* 20: 69–76.
- Vogel, G. & S.R. Ganesh (2013). A new species of cat snake (Reptilia: Serpentes: Colubridae: *Boiga*) from dry forests of eastern peninsular India. Zootaxa 3637(2): 158–168. https://doi.org/10.11646/ zootaxa.3637.2.6

御

# Appendix I. List of reptile species recorded in Dabka and Khulgarh watershed areas (P-present | A-absent).

Таха	DWA	KWA
Family: Gekkonidae Gray, 1825		
Hemidactylus flaviviridis Rüppell, 1835	Р	A
Family: Agamidae Gray, 1827		
Calotes versicolor (Daudin, 1802)	Р	Р
Laudakia tuberculata (Gray, 1827)	Р	Р
Psammophilus dorsalis (Gray, 1831)	А	Р
Family: Scincidae Gray, 1825		
Asymblepharus ladacensis (Günther, 1864)	Р	A
Eutropis macularia (Blyth, 1853)	Р	Р
Eutropis carinata (Schneider, 1801)	Р	A
Lygosoma punctata (Gmelin, 1799)	A	Р
Family: Colubridae Oppel, 1811		
Ahaetulla nasuta (Lacépède, 1789))	Р	A
Boiga trigonata (Schneider in Bechstein, 1802)	Р	A
Coelognathus Helena (Daudin, 1803)	Р	A
Ptyas mucosa (Linnaeus, 1758)	A	Р
Family: Natricidae Bonaparte, 1838	Р	A
Amphiesma stolatum (Linnaeus, 1758)		
Family: Elapidae Boie, 1827		
Naja naja (Linnaeus, 1758)	Р	Р
Bungarus caeruleus (Schneider, 1801)	Р	Р
Family: Pythonidae Fitzinger, 1826		
Python molurus (Linnaeus, 1758)	Р	A
Family: Viperidae Oppel, 1811		
Daboia russelii (Shaw & Nodder, 1797)	Р	Р
Gloydius himalayanus (Günther, 1864)	Р	A

Appendix II. List of amphibian species recorded in Dabka and Khulgarh watershed areas (P—present | A—absent)

Таха	DWA	KWA
Family: Bufonidae Gray, 1825		
Duttaphrynus melanostictus (Schneider, 1799)	Р	Р
Duttaphrynus himalayanus (Günther, 1864)	Р	Р
Family: Dicroglossidae Anderson, 1871		
Euphlyctis cyanophlyctis (Schneider, 1799)	Р	Р
Limnonectes limnocharis (Gravenhorst, 1829)	Р	A
Hoplobatrachus crassus (Jerdon, 1854)	Р	A
Hoplobatrachus tigerinus (Daudin, 1802)	Р	Р
Nanorana liebigii (Günther, 1860)	Р	A
Family: Ranidae Rafinesque, 1814		
Amolops marmoratus (Blyth, 1855)	Р	А



Ahmed & Khan





The Journal of Threatened Taxa (JoTT) is dedicated to building evidence for conservation globally by publishing peer-reviewed articles online every month at a reasonably rapid rate at www.threatenedtaxa.org. All articles published in JoTT are registered under Creative Commons Attribution 4.0 International License unless otherwise mentioned. JoTT allows allows unrestricted use, reproduction, and distribution of articles in any medium by providing adequate credit to the author(s) and the source of publication.

### ISSN 0974-7907 (Online) | ISSN 0974-7893 (Print)

# February 2021 | Vol. 13 | No. 2 | Pages: 17611–17846 Date of Publication: 26 February 2021 (Online & Print) DOI: 10.11609/jott.2021.13.2.17611-17846

### www.threatenedtaxa.org

#### **Communications**

First record of Wroughton's Small Spiny Mouse *Mus phillipsi* Wroughton, 1912 (Rodentia: Muridae) from Odisha, India with notes on diversity and distribution of other rodents

- Pratyush P. Mohapatra, S.S. Talmale, V. Sarkar & S.K. Dutta, Pp. 17611-17618

Small mammals in the human-dominated landscape in the northern Western Ghats of India

- Sameer Bajaru, Amol R. Kulavmode & Ranjit Manakadan, Pp. 17619-17629

Faunal diversity of an insular crepuscular cave of Goa, India – Pratiksha Sail, Manoj Ramakant Borkar, Ismat Shaikh & Archana Pal, Pp. 17630–17638

Potential remote drug delivery failures due to temperature-dependent viscosity and drug-loss of aqueous and emulsion-based fluids – Derek Andrew Rosenfield, Alfredo Acosta, Denise Trigilio Tavares & Cristiane Schilbach Pizzutto, Pp. 17639–17645

Foraging behavior and association with mixed flocks by the Critically Endangered Alagoas Tyrannulet *Phylloscartes ceciliae* (Aves: Passeriformes: Tyrannidae)

- Carlos Otávio Araujo Gussoni & Tatiana Pongiluppi, Pp. 17646-17650

# Ichthyofaunal diversity in the upper-catchment of Kabini River in Wayanad part of Western Ghats, India

– Dencin Rons Thampy, M.R. Sethu, M. Bibin Paul & C.P. Shaji, Pp. 17651– 17669

Herpetofaunal inventory of Van Province, eastern Anatolia, Turkey – Mehmet Zülfü Yıldız, Naşit İğci & Bahadır Akman, Pp. 17670–17683

# Herpetofauna assemblage in two watershed areas of Kumoan Himalaya, Uttarakhand, India

- Kaleem Ahmed & Jamal A. Khan, Pp. 17684–17692

# A checklist of earthworms (Annelida: Oligochaeta) in southeastern Vietnam

– Dang Hai Lam, Nam Quoc Nguyen, Anh Duc Nguyen & Tung Thanh Nguyen, Pp. 17693–17711

Some biological aspects of the central Indian endemic scorpion Hottentotta jabalpurensis Kovařík, 2007 (Scorpiones: Buthidae) – Pragya Pandey, Pratyush P. Mohapatra & D.B. Bastawade, Pp. 17712– 17721

First record of the early immature stages of the White Four-ring *Ypthima ceylonica* (Insecta: Lepidoptera: Nymphalidae), and a note on a new host plant from India

- Hari Theivaprakasham, Hari Ramanasaran & Appavu Pavendhan, Pp. 17722-17730

### New additions to the larval food plants of Sri Lankan butterflies (Insecta: Lepidoptera: Papilionoidea)

 Himesh Dilruwan Jayasinghe, Sarath Sanjeewa Rajapakshe & Tharindu Ranasinghe, Pp. 17731–17740

### An insight into the butterfly (Lepidoptera) diversity of an urban landscape: Guwahati, Assam, India

- Sanath Chandra Bohra & Jayaditya Purkayastha, Pp. 17741–17752

# A report on the moth (Lepidoptera: Heterocera) diversity of Kavvai River basin in Kerala, India

 Chembakassery Jose Alex, Koladyparambil Chinnan Soumya & Thavalathadathil Velayudhan Sajeev, Pp. 17753–17779

Observations on the flowering plant diversity of Madayippara, a southern Indian lateritic plateau from Kerala, India – C. Pramod & A.K. Pradeep, Pp. 17780–17806

Malacofaunal inventory in Chintamoni Kar Bird Sanctuary, West Bengal, India

- S.K. Sajan, Swati Das, Basudev Tripathy & Tulika Biswas, Pp. 17807-17826

#### **Short Communications**

# Food habits of the Dusky-striped Squirrel *Funambulus sublineatus* (Mammalia: Rodentia: Sciuridae)

 Palassery Suresh Aravind, George Joe, Ponnu Dhanesh & Rajamani Nandini, Pp. 17827–17831

### Notes

### High altitude wetland migratory birds in the Sikkim Himalaya: a future conservation perspective

 Prem K. Chhetri, Kusal Gurung, Thinlay Namgyal Lepcha & Bijoy Chhetri, Pp. 17832–17836

# Tawny Fish-owl Ketupa flavipes Hodgson, 1836 (Aves: Strigiformes:

Strigidae): recent record from Arunachal Pradesh, India – Malyasri Bhattacharya, Bhupendra S. Adhikari & G.V. Gopi, Pp. 17837– 17840

# First report of *Lipotriches (Rhopalomelissa) parca* (Kohl, 1906) (Halictidae: Nomiinae) from India

 Bhaswati Majumder, Anandhan Rameshkumar & Sarfrazul Islam Kazmi, Pp. 17841–17842

### Addition of four species to the flora of Andaman Islands, India – Mudavath Chennakesavulu Naik, Lal Ji Singh, Gautam Anuj Ekka & C.P. Vivek, Pp. 17843–17846

## **Publisher & Host**



Member

