



Publisher

Wildlife Information Liaison Development Society www.wild.zooreach.org

Host **Zoo Outreach Organization** www.zooreach.org

No. 12, Thiruvannamalai Nagar, Saravanampatti - Kalapatti Road, Saravanampatti, Coimbatore, Tamil Nadu 641035, India Ph: +91 9385339863 | www.threatenedtaxa.org

Email: sanjay@threatenedtaxa.org

## EDITORS

#### Founder & Chief Editor

Dr. Sanjay Molur

Wildlife Information Liaison Development (WILD) Society & Zoo Outreach Organization (ZOO), 12 Thiruvannamalai Nagar, Saravanampatti, Coimbatore, Tamil Nadu 641035, India

### **Deputy Chief Editor**

Dr. Neelesh Dahanukar Noida, Uttar Pradesh, India

#### Managing Editor

Mr. B. Ravichandran, WILD/ZOO, Coimbatore, India

#### Associate Editors

Dr. Mandar Paingankar, Government Science College Gadchiroli, Maharashtra 442605, India Dr. Ulrike Streicher, Wildlife Veterinarian, Eugene, Oregon, USA Ms. Privanka Iver. ZOO/WILD. Coimbatore. Tamil Nadu 641035. India Dr. B.A. Daniel, ZOO/WILD, Coimbatore, Tamil Nadu 641035, India

#### **Editorial Board**

Dr. Russel Mittermeier

Executive Vice Chair, Conservation International, Arlington, Virginia 22202, USA

#### Prof. Mewa Singh Ph.D., FASc, FNA, FNASc, FNAPsy

Ramanna Fellow and Life-Long Distinguished Professor, Biopsychology Laboratory, and Institute of Excellence, University of Mysore, Mysuru, Karnataka 570006, India; Honorary Professor, Jawaharlal Nehru Centre for Advanced Scientific Research, Bangalore; and Adjunct Professor, National Institute of Advanced Studies, Bangalore

#### Stephen D. Nash

Scientific Illustrator, Conservation International, Dept. of Anatomical Sciences, Health Sciences Center, T-8, Room 045, Stony Brook University, Stony Brook, NY 11794-8081, USA

**Dr. Fred Pluthero** 

## Toronto, Canada

Dr. Priya Davidar

Sigur Nature Trust, Chadapatti, Mavinhalla PO, Nilgiris, Tamil Nadu 643223, India

#### **Dr. Martin Fisher**

Senior Associate Professor, Battcock Centre for Experimental Astrophysics, Cavendish Laboratory, JJ Thomson Avenue, Cambridge CB3 OHE, UK

#### **Dr. John Fellowes**

Honorary Assistant Professor, The Kadoorie Institute, 8/F, T.T. Tsui Building, The University of Hong Kong, Pokfulam Road, Hong Kong

#### Prof. Dr. Mirco Solé

Universidade Estadual de Santa Cruz, Departamento de Ciências Biológicas, Vice-coordenador do Programa de Pós-Graduação em Zoologia, Rodovia Ilhéus/Itabuna, Km 16 (45662-000) Salobrinho. Ilhéus - Bahia - Brasil

### Dr. Rajeev Raghavan

Professor of Taxonomy, Kerala University of Fisheries & Ocean Studies, Kochi, Kerala, India

**English Editors** Mrs. Mira Bhojwani, Pune, India Dr. Fred Pluthero, Toronto, Canada

Mr. P. Ilangovan, Chennai, India

#### Web Development

Mrs. Latha G. Ravikumar, ZOO/WILD, Coimbatore, India Typesetting

#### Mr. Arul Jagadish. ZOO, Coimbatore, India Mrs. Radhika, ZOO, Coimbatore, India Mrs. Geetha, ZOO, Coimbatore India

Fundraising/Communications Mrs. Payal B. Molur, Coimbatore, India

#### Subject Editors 2018-2020

Fungi

- Dr. B. Shivaraju, Bengaluru, Karnataka, India
- Dr. R.K. Verma, Tropical Forest Research Institute, Jabalpur, India
- Dr. Vatsavaya S. Raju, Kakatiay University, Warangal, Andhra Pradesh, India
- Dr. M. Krishnappa, Jnana Sahyadri, Kuvempu University, Shimoga, Karnataka, India
- Dr. K.R. Sridhar, Mangalore University, Mangalagangotri, Mangalore, Karnataka, India Dr. Gunjan Biswas, Vidyasagar University, Midnapore, West Bengal, India

#### Plants

- Dr. G.P. Sinha, Botanical Survey of India, Allahabad, India
- Dr. N.P. Balakrishnan, Ret, Joint Director, BSI, Coimbatore, India
- Dr. Shonil Bhagwat, Open University and University of Oxford, UK
- Prof. D.J. Bhat, Retd. Professor, Goa University, Goa, India
- Dr. Ferdinando Boero, Università del Salento, Lecce, Italy
- Dr. Dale R. Calder, Royal Ontaro Museum, Toronto, Ontario, Canada
- Dr. Cleofas Cervancia, Univ. of Philippines Los Baños College Laguna, Philippines
- Dr. F.B. Vincent Florens, University of Mauritius, Mauritius
- Dr. Merlin Franco, Curtin University, Malaysia Dr. V. Irudayaraj, St. Xavier's College, Palayamkottai, Tamil Nadu, India
- Dr. B.S. Kholia, Botanical Survey of India, Gangtok, Sikkim, India
- Dr. Pankaj Kumar, Kadoorie Farm and Botanic Garden Corporation, Hong Kong S.A.R., China
- Dr. V. Sampath Kumar, Botanical Survey of India, Howrah, West Bengal, India
- Dr. A.J. Solomon Raju, Andhra University, Visakhapatnam, India
- Dr. Vijayasankar Raman, University of Mississippi, USA
- Dr. B. Ravi Prasad Rao, Sri Krishnadevaraya University, Anantpur, India
- Dr. K. Ravikumar, FRLHT, Bengaluru, Karnataka, India
- Dr. Aparna Watve, Pune, Maharashtra, India
- Dr. Qiang Liu, Xishuangbanna Tropical Botanical Garden, Yunnan, China
- Dr. Noor Azhar Mohamed Shazili, Universiti Malaysia Terengganu, Kuala Terengganu, Malaysia
- Dr. M.K. Vasudeva Rao, Shiv Ranjani Housing Society, Pune, Maharashtra, India
- Prof. A.J. Solomon Raju, Andhra University, Visakhapatnam, India
- Dr. Mandar Datar, Agharkar Research Institute, Pune, Maharashtra, India
- Dr. M.K. Janarthanam. Goa University. Goa. India
- Dr. K. Karthigeyan, Botanical Survey of India, India
- Dr. Errol Vela, University of Montpellier, Montpellier, France
- Dr. P. Lakshminarasimhan, Botanical Survey of India, Howrah, India
- Dr. Larry R. Noblick, Montgomery Botanical Center, Miami, USA
- Dr. K. Haridasan, Pallavur, Palakkad District, Kerala, India
- Dr. Analinda Manila-Fajard, University of the Philippines Los Banos, Laguna, Philippines
- Dr. P.A. Sinu, Central University of Kerala, Kasaragod, Kerala, India
- Dr. Afroz Alam, Banasthali Vidyapith (accredited A grade by NAAC), Rajasthan, India
- Dr. K.P. Rajesh, Zamorin's Guruvayurappan College, GA College PO, Kozhikode, Kerala, India
- Dr. David E. Boufford, Harvard University Herbaria, Cambridge, MA 02138-2020, USA
- Dr. Ritesh Kumar Choudhary, Agharkar Research Institute, Pune, Maharashtra, India Dr. Navendu Page, Wildlife Institute of India, Chandrabani, Dehradun, Uttarakhand, India

### Invertebrates

- Dr. R.K. Avasthi, Rohtak University, Haryana, India
- Dr. D.B. Bastawade, Maharashtra, India
- Dr. Partha Pratim Bhattacharjee, Tripura University, Suryamaninagar, India
- Dr. Kailash Chandra, Zoological Survey of India, Jabalpur, Madhya Pradesh, India
- Dr. Ansie Dippenaar-Schoeman, University of Pretoria, Queenswood, South Africa
- Dr. Rory Dow, National Museum of natural History Naturalis, The Netherlands
- Dr. Brian Fisher, California Academy of Sciences, USA Dr. Richard Gallon, llandudno, North Wales, LL30 1UP
- Dr. Hemant V. Ghate, Modern College, Pune, India
- Dr. M. Monwar Hossain, Jahangirnagar University, Dhaka, Bangladesh
- Mr. Jatishwor Singh Irungbam, Biology Centre CAS, Branišovská, Czech Republic.

continued on the back inside cover

- Dr. Ian J. Kitching, Natural History Museum, Cromwell Road, UK
- Dr. George Mathew, Kerala Forest Research Institute, Peechi, India

For Focus, Scope, Aims, and Policies, visit https://threatenedtaxa.org/index.php/JoTT/aims\_scope For Article Submission Guidelines, visit https://threatenedtaxa.org/index.php/JoTT/about/submissions For Policies against Scientific Misconduct, visit https://threatenedtaxa.org/index.php/JoTT/policies\_various

Caption: Lowland Tapir Tapirus terrestris (Medium-watercolours on watercolour paper) © Aakanksha Komanduri. \_\_\_\_\_

Journal of Threatened Taxa | www.threatenedtaxa.org | 26 November 2021 | 13(13): 20011-20018 ISSN 0974-7907 (Online) | ISSN 0974-7893 (Print)

https://doi.org/10.11609/jott.5458.13.13.20011-20018

#5458 | Received 06 October 2019 | Final received 04 September 2021 | Finally accepted 22 September 2021

## Diversity of aquatic insects and biomonitoring of water quality in the upper Ganga River, a Ramsar site: a preliminary assessment

## Kritish De<sup>1</sup>, Arkojyoti Sarkar<sup>2</sup>, Kritika Singh<sup>3</sup>, Virendra Prasad Uniyal<sup>4</sup>, Jeyaraj Antony Johnson <sup>5</sup> & Syed Ainul Hussain <sup>6</sup>

<sup>1–6</sup> Wildlife Institute of India, Chandrabani, Dehradun, Utarakhand 248001, India. <sup>1</sup>Present address: Department of Life Sciences, Sri Sathya Sai University for Human Excellence, Navanihal, Okali Post, Kamalapur,

Karnataka 585313, India.

<sup>1</sup> kritish.de@gmail.com (corresponding author), <sup>2</sup> arko.joti777@gmail.com, <sup>3</sup> kritika17singh@gmail.com, <sup>4</sup> uniyalvp@wii.gov.in, <sup>5</sup> jaj@wii.gov.in, <sup>6</sup> hussainsyedainul@wii.gov.in

Abstract: Monitoring of freshwater habitats through aquatic insects is widely used. A study was carried out in March, 2019 at 14 sites in the Upper Ganga River between Brijghat and Narora, a riverine Ramsar site in India, to document the diversity of three major aquatic predatory insect groups—Odonata, Coleoptera, and Hemiptera—and determine their biomonitoring potential. The study recorded three species of Coleoptera, four Hemiptera, 14 dragonflies, and eight damselflies. The Shannon diversity index (H') ranged from 2.465 to 2.782, Pielou's Evenness index (J') from 0.841 to 0.894, and Berger-Parker index of dominance (d) from 0.122 to 0.243. Families Libellulidae (Odonata), Coenagrionidae (Odonata) and Gerridae (Hemiptera) had high relative abundance and dominant status. The stream invertebrate grade number-average level (SIGNAL2) score (for family) ranged from 2.316 to 3.174, lying within quadrant 2 of the SIGNAL2 (family) quadrant diagram. This suggested that the water in the area is likely to have high levels of turbidity, salinity, or nutrients, caused naturally or by anthropogenic activities, and the water has low levels of most toxic chemicals.

Keywords: Coleoptera, Hemiptera, Odonata, SIGNAL2 (family) score.

Editor: Asheesh Shivam Mishra, Nehru Gram Bharati (Deemed to be University), Prayagraj, India. Date of publication: 26 November 2021 (online & print)

Citation: De, K., A. Sarkar, K. Singh, V.P. Uniyal, J.A. Johnson & S.A. Hussain (2021). Diversity of aquatic insects and biomonitoring of water quality in the upper Ganga River, a Ramsar site: a preliminary assessment. Journal of Threatened Taxa 13(13): 20011–20018. https://doi.org/10.11609/jott.5458.13.13.20011-20018

Copyright: © De et al. 2021. Creative Commons Attribution 4.0 International License. JoTT allows unrestricted use, reproduction, and distribution of this article in any medium by providing adequate credit to the author(s) and the source of publication.

Funding: This work was funded by the National Mission for Clean Ganga, Ministry of Jal Shakti, Department of Water Resources, River development and Ganga Rejuvenation, Government of India (Grant No. B-02/2015-16/1259/NMCG-WIIPROPOSAL).

Competing interests: The authors declare no competing interests.

Author details: KRITISH DE worked as project fellow at the Wildlife Institute of India. Presently he is working as Assistant Professor at Sri Sathya Sai University for Human Excellence. His research interests are biodiversity and ecology. ARKOJYOTI SARKAR is working as project fellow. His research interests are biodiversity and ecology. KRITIKA SINGH worked as project intern. Her research interest is monitoring of environmental health. VIRENDRA PRASAD UNIVAL is working as Scientist G. His research interests are ecology and systematics of insects, bioindicators, biodiversity, and ecological monitoring. JEYARAJ ANTONY JOHNSON is working as Scientist E. His research interests are ecology and monitoring of aquatic ecosystems. SYED AINUL HUSSAIN worked as Scientist G. His research interests are aquatic ecology and conservation biology.

Author contributions: KD-conceptualization, field work, formal analysis, writing original draft; AS-field work, writing original draft; KS-field work, writing original draft; VPU-supervision, review and editing the draft; JAJ-supervision, review and editing the draft; SAH-supervision, review and editing the draft, funding acquisition.

Acknowledgements: The authors are thankful to: the National Mission for Clean Ganga, Ministry of Jal Shakti, Department of Water Resources, River Development and Ganga Rejuvenation, Government of India for sponsoring the work under the project 'Biodiversity conservation and Ganga Rejuvenation'; the director and dean, Wildlife Institute of India, for their administrative support for the study; the Environment, Forest and Climate Change Department, Government of Uttar Pradesh for necessary support during fieldwork.





**OPEN ACCESS** () ()

## INTRODUCTION

Freshwater habitats occupy 1% of the earth's surface (Strayer & Dudgeon 2010), and in addition to supporting many species freshwater ecosystems provide goods and services of critical importance to human societies. Nevertheless, they are among the most heavily altered ecosystems, with proportional loss of biodiversity (Geist 2011), owing to human activities that have led to widespread habitat degradation, pollution, flow regulation, water extraction, fisheries overexploitation, and alien species introductions (Strayer & Dudgeon 2010). Alterations of natural flow regimes by manmade dams, land use changes, river impoundments and water abstraction often have profound impacts on lotic communities (Geist 2011). Aquatic insects are an indispensable part of food webs and of nutrient cycling in freshwater ecosystems, and they are essential components of the diets of fish, amphibians and many birds and mammals (Morse 2017). Their abundance and responses to changes in their environment make aquatic insects key indicators for monitoring the effects of human activity on water quality (Adu & Oyeniyi 2019), and they widely used for freshwater ecosystem monitoring (Souto et al. 2019).

In India, 42 wetlands of international importance (i.e., Ramsar sites) cover 1,081,438 ha according to the Ramsar Sites Information Service (https://rsis.ramsar. org/sites/default /files/rsiswp\_search/exports/Ramsar-Sites-annotated-summary-India.pdf?1625598230). Among these wetlands, information on aquatic insect communities and their utility is scant. There are a few studies available on aquatic insect communities of Indian Ramsar sites such as eastern Kolkata wetlands in West Bengal (Sahaet al. 2007), Pong Dam in Himachal Pradesh (Babu et al. 2009), Loktak Lake in Manipur (Takhelmayum & Gupta 2011, 2015), Deepor beel in Assam (Sharma & Sharma 2013; Choudhury & Gupta 2017), and Nalsarovar Bird Sanctuary in Gujarat (Rathod & Parasharya 2018).

The use of insects as bioindicators is a low-cost strategy for preliminary assessments of the water quality of inland freshwater bodies, as it avoids the use of expensive analytical methods (Pal et al. 2012). The top predators among insects in aquatic ecosystems include aquatic Coleoptera, Hemiptera, and Odonata (Klecka & Boukal 2012). This study assessed diversity of these groups in the upper Ganga River, a Ramsar site; the goal of using them as indicators of water quality.

## MATERIALS AND METHODS

The study was conducted in an 85-km stretch of the river Ganga from Brijghat to Narora in Uttar Pradesh (Figure 1). This section of the river was declared a Ramsar site in 2005 and is generally characterized by shallow water, although some deep water pools are present inhabited by conservative significant species such as Ganges River Dolphin, Gharial, crocodiles, turtles, otters, 82 species of fish and more than a hundred species of birds. The study was carried out during March 2019. The study area was stratified into 14 sampling sites with a distance of ~5 km between two sites and insect sampling was done at each site. At each study site, sampling was done between 0930 h and 1130 h along the left bank (because of accessibility to the river bank) of the main channel of the river Ganga.

To collect odonates, a 100 m × 20 m transect (subdivided into 20 segments of 5 m) (Juen & De Marco 2011) was placed at each sampling site parallel to and ~1 m beside the main river channel. Adult odonates present in each of these segments were captured using insect collection nets (mesh size 60 µm) and released after identification using published pictorial field guides (Andrew et al. 2008; Subramanian 2009; Nair 2011). For Coleoptera and Hemiptera, a circular net (mesh size  $60 \ \mu m$ ) was dragged in the open water for one minute and continued three times per site (Subramanian & Sivaramakrishnan 2007). All samples were preserved in 70% ethanol and brought to the laboratory for further analysis. They were later identified at species level using a stereo zoom microscope with the help of taxonomic literature (Bal & Basu 1994a,b; Biswas & Mukhopdhyay 1995; Biswas et al. 1995; Chandra & Jehamalar 2012).

The aquatic insect data were subjected to Shannon diversity index (H'), Pielou's evenness index (J'), and Berger–Parker index of dominance (d) index analysis. The dominant status of the insects was calculated according to Engelmann's scale (1978) in which if relative abundance of a species is up to 1%, it is considered as subrecedent; if between 1.1–3.1%, recedent; if between 3.2–10%, subdominant; if between 10.1–31.6 %, dominant, and if 31.7% or more then eudominant.

By evaluating comparative performance of several aquatic health indices, Cox et al. (2019) found that the stream invertebrate grade number-average level (SIGNAL2) is the most sensitive index, family richness percentage is the most robust index, family richness and family richness percentage are the best ranked indices for both measures of usability; but Australian River Assessment System (AUSRIVAS OE50), Ephemeroptera

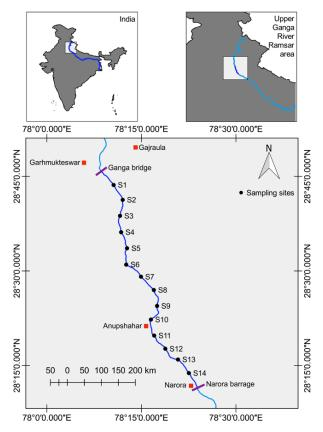


Figure 1. Location of sampling sites (S1–S14) in the Ganga River from Brijghat to Narora, Uttar Pradesh.

Plecoptera & Trichoptera index (EPT), and Bray-Curtis index (BCI) have poor performance to asses river health condition.

In this study, for the assessment of the bioindicator potential of the insects, SIGNAL2 (family) score was used which is a family-level water pollution index based on the known tolerances of aquatic macro-invertebrate families to various pollutants which has a gradient from 1 to 10 (ranging from a pollution tolerant to a pollution sensitive community) (Chessman et al. 1995). The SIGNAL2 (family) scores were plotted in a quadrant diagram (SIGNAL2 score in the y axis and the numbers of families in the x axis) which includes four quadrants. The first quadrant indicates favourable habitat and chemically dilute waters, the second quadrant indicates high salinity or nutrient levels (may be natural), the third quadrant indicates toxic pollution or harsh physical conditions and the fourth guadrant indicates urban, industrial or agricultural pollution, or downstream effects of dams (Chessman et al. 1995).

All the analyses were performed in the software Past 3 (Hammer et al. 2001) and R 3.5.3 (R Core Team 2019).

## RESULTS

A total of 29 species of aquatic insects were recorded (Table 1), including three species of Coleoptera belonging to two families, four species of Hemiptera belonging to four families, and 22 species of Odonata belonging to three families. Among the odonates, 14 were dragonflies (Suborder Anisoptera) and eight were damselflies (Suborder Zygoptera). Nine species were recorded from all 14 sampling sites: *Gerriss pinolae* Lethierry & Severin, 1896; *Anisops campbelli* Brooks, 1951; *Brachythemis contaminata* Fabricius, 1793; *Diplacodes trivialis* Rambur, 1842; *Orthetrum sabina* Drury, 1770; *Trithemis aurora* Burmeister, 1839; *Ceriagrion coromandelianum* Fabricius, 1798; *Pseudagrion decorum* Rambur, 1842, and *Pseudagrion rubriceps* Selys, 1876.

The Shannon diversity index (H') ranged from 2.465 (at S8) to 2.782 (at S14) (mean= 2.579, SD= 0.086); Pielou's evenness index (J') was maximum at S7 (J'= 0.894), and Berger-Parker index of dominance (d) ranged from 0.122 (S7) to 0.243 (S11) (mean= 0.170, SD= 0.037). Variation of Shannon diversity index (H'), Pielou's evenness index (J'), and Berger-Parker index of dominance (d) are given in Figure 2.

For families, Gerridae (Hemiptera) was dominant in >92 % of sampling sites, and Notonectidae (Hemiptera) in >28 % of sites. Libellulidae (Odonata) was eudominant in >64 % of sampling sites and dominant in >35 % of sites, while Coenagrionidae (Odonata) was eudominant in >71 % of the sampling sites, and dominant in >28 % of sites. Dominance status in different sites is given in Table 2.

The family richness and the family richness percentage varies from 7 to 9 and 77.77 to 100 %, respectively. Highest family richness and family richness percentage was found at S10.

The SIGNAL2 (family) score ranges between 2.316 (S6) and 3.174 (S11) (mean= 2.579, SD= 0.086). The family richness, family richness percentage and SIGNAL2 (family) score showed an increasing trend in values from S1 to S14 (Figure 3).

The SIGNAL 2 quadrant diagram plots SIGNAL 2 scores (on y axis) against numbers of aquatic invertebrate families (on x axis). Each diagram has four quadrants which represent different status of water and habitat qualities (Chessman 2003). In the present study, the SIGNAL2 (family) score ranged from 2.316 to 3.174 (Figure 3) and fell within the quadrant 2 (Figure 4).

1 👹 17

# Table 1. List of Coleoptera, Hemiptera, and Odonata recorded from across the study area in different sites of Upper Ganga Ramsar site (+ represents presence and - represent absence).

Species							Sampli	ng sites						
	S1	S2	S3	S4	S5	S6	S7	S8	S9	S10	S11	S12	S13	S14
Order: Coleoptera														
Family: Dytiscidae (Predaceous Diving Beetle)														1
1. Cybister limbatus (Fabricius, 1775)	+	-	-	-	+	+	+	+	-	+	+	+	+	-
2. Eretes sticticus (Linnaeus, 1767)	-	+	-	-	+	-	+	-	+	+	+	+	-	-
Family: Hydrophilidae (Water Scavenger Beetle)				1										
1. Hydrophilus senegalensis (Percheron 1835)	+	+	+	+	+	+	+	+	+	+	-	+	+	+
Order: Hemiptera														1
Family: Belostomatidae (Water Bug)							1							<u> </u>
1. Diplonychus rusticus (Fabricius, 1781)	-	+	+	+	-	+	-	+	-	+	+	+	-	-
Family: Gerridae (Water Striders)														
1. Gerris spinolae Lethierry & Severin, 1896	+	+	+	+	+	+	+	+	+	+	+	+	+	+
Family: Nepidae (Water Scorpion)														
1. Ranatra elongate Fabricius, 1790	+	_	+	+	+	+	+	-	+	+	+	-	+	+
Family: Notonectidae (Backswimmers)	·		·				·							<u>  · ·</u>
Anisops campbelli Brooks, 1951	+	+	+	+	+	+	+	+	+	+	+	+	+	+
Order: Odonata	T	T		- T		- T	- T	F	- T	, r	F	F	F	
										-				├──
Suborder: Anisoptera (Dragonflies)														├──
Family: Gomphidae														<u> </u>
1. Platygomphus dolabratus Selys, 1854	-	-	-	-	-	-	-	-	-	-	+	-	-	+
2. Ictinogomphus rapax Rambur, 1842 (Indian Common Clubtail)	-	-	-	-	-	-	-	-	-	+	+	+	+	+
Family: Libellulidae Leach, 1815							1							
1. Acisoma panorpoides Rambur, 1842 (Trumpet Tail)	+	+	+	-	+	+	+	+	+	-	+	+	+	+
2. Brachydiplax sobrina Rambur, 1842 (Little Blue Marsh														
Hawk)	-	-	-	-	-	-	-	-	-	-	-	+	-	-
3. Brachythemis contaminate Fabricius, 1793 (Ditch	+	+	+	+	+	+	+	+	+	+	+	+	+	+
Jewel) 4. Crocothemis servilia Drury, 1770 (Ruddy Marsh														
Skimmer)	+	-	-	+	+	+	+	+	+	+	+	-	+	+
5. Diplacodes trivialis Rambur, 1842 (Blue Ground	+	+	+	+	+	+	+	+	+	+	+	+	+	+
Skimmer)	<u> </u>				· ·									<u> </u>
6. Neurothemis tullia (Drury, 1773) (Pied Paddy Skimmer)	-	-	-	-	-	-	-	-	-	-	-	-	-	+
7. Orthetrum sabina Drury, 1770 (Green Marsh Hawk)	+	+	+	+	+	+	+	+	+	+	+	+	+	+
8. Pantala flavescens Fabricius, 1798 (Wandering Glider)	+	-	+	+	+	+	+	-	+	+	-	-	-	+
9. <i>Rhyothemis variegate</i> Linnaeus, 1763 (Common Picturewing)	-	-	-	-	+	-	-	-	+	-	-	+	+	+
10. <i>Tramea basilaris</i> Palisot de Beauvois, 1805 (Red Marsh														
Trotter)	-	+	+	+	+	-	-	+	-	-	+	-	+	+
11. <i>Trithemis aurora</i> Burmeister, 1839 (Crimson Marsh	+	+	+	+	+	+	+	+	+	+	+	+	+	+
Glider) 12. Urothemis signata Rambur, 1842 (Greater Crimson														├──
Glider)	-	+	-	+	+	+	+	+	+	-	-	-	+	+
Suborder: Zygoptera (Damselflies)				1		İ	1					İ	İ	1
Family: Coenagrionidae														
1. Agriocnemis lacteolaSelys, 1877 (Milky Dartlet)	+	+	-	-	+	+	+	+	+	+	+	+	+	+
<ol> <li>Agriocnemis pygmaea Rambur, 1842 (Pygmy Dartlet)</li> </ol>	+	-	+	-	-	+	-	+	+	+	+	-	-	+
3. Amphiallagma parvumSelys, 1876 (Azure Dartlet)	+	+	+	+	+	-	+	-	-	-	-	-	+	+
<ol> <li>Ceriagrion coromandelianum Fabricius, 1798</li> </ol>														
(Coromandel Marsh Dart)	+	+	+	+	+	+	+	+	+	+	+	+	+	+
5. Ischnura nursei Morton, 1907 (Pixie Dartlet)	-	-	-	+	-	+	-	-	+	+	-	-	-	+
6. Ischnura rubilioSelys, 1876 (Western Golden Dartlet)	+	+	+	+	-	+	+	-	+	+	+	+	-	+
7. Pseudagrion decorum Rambur, 1842 (Three Lined Dart)	+	+	+	+	+	+	+	+	+	+	+	+	+	+
8. Pseudagrion rubriceps Selys, 1876 (Saffron Faced Blue														

٦'s	
Iman	
) Enge	
ing to	
ccord	
site a	
msar	
, a Rai	
River,	
anga	
per G	
heup	
4) of t	
to S14	
s (S1	
g site	
mplin	
ent sa	
differe	
cts in (	
inse	
quatio	
s of a	
amilie	
ent fa	
differ	
atus (DS) of diffe	
itus (E	
ce sta	
ninan	
d don	
(RA) an	
nce (R	
undar	
ve abı	
Relati	78)
Table 2. Relative al	ale (1978)
Tab	scal

		Dytiscidae	Hydrophilidae	Belostomatidae	Gerridae	Nepidae	Notonectidae	Gomphidae	Libellulidae	Coenagrionidae
5	RA	1.515	1.515		21.212	1.515	9.848		34.091	30.303
TC	DS	Recedent	Recedent		Dominant	Recedent	Subdominant		Eudominant	Dominant
5	RA	1.724	1.724	1.724	12.069		0.862		44.828	37.069
76	DS	Recedent	Recedent	Recedent	Dominant		Subrecedent		Eudominant	Eudominant
5	RA		2.069	1.379	18.621	0.69	12.414		30.345	34.483
50	DS		Recedent	Recedent	Dominant	Subrecedent	Dominant		Dominant	Eudominant
τ. U	RA		0.758	1.515	19.697	3.03	9.091		30.303	35.606
40	DS		Subrecedent	Recedent	Dominant	Recedent	Subdominant		Dominant	Eudominant
L	RA	2.564	1.709		16.239	0.855	7.692		45.299	25.641
6	DS	Recedent	Recedent		Dominant	Subrecedent	Subdominant		Eudominant	Dominant
20	RA	0.735	2.206	0.735	15.441	0.735	12.5		33.088	34.559
0	DS	Subrecedent	Recedent	Subrecedent	Dominant	Subrecedent	Dominant		Eudominant	Eudominant
- 2	RA	3.053	1.527		11.45	2.29	7.634		39.695	34.351
10	DS	Recedent	Recedent		Dominant	Recedent	Subdominant		Eudominant	Eudominant
ç	RA	1.923	1.923	0.962	14.423		0.962		40.385	39.423
00	DS	Recedent	Recedent	Subrecedent	Dominant		Subrecedent		Eudominant	Eudominant
0	RA	0.73	1.46		15.328	2.19	12.409		43.066	24.818
<i>2</i> 0	DS	Subrecedent	Recedent			Recedent	Dominant		Eudominant	Dominant
050	RA	3.008	0.752	0.752	16.541	2.256	10.526	0.752	27.82	37.594
OTC	DS	Recedent	Subrecedent	Subrecedent	Dominant	Recedent	Dominant	Subrecedent	Dominant	Eudominant
143	RA	1.429		1.429	24.286	1.429	2.857	5	30	33.571
TTC	DS	Recedent		Recedent	Dominant	Recedent	Recedent	Subdominant	Dominant	Eudominant
65	RA	2.308	1.538	1.538	23.846	0	9.231	1.538	35.385	24.615
216	DS	Recedent	Recedent	Recedent	Dominant		Subdominant	Recedent	Eudominant	Dominant
CF3	RA	1.835	2.752		14.679	2.752	0.917	0.917	39.45	36.697
010	DS	Recedent	Recedent		Dominant	Recedent	Subrecedent	Subrecedent	Eudominant	Eudominant
11	RA		1.527		13.74	3.053	9.924	3.053	29.771	38.931
t T C	DS		Recedent		Dominant	Recedent	Subdominant	Recedent	Dominant	Eudominant



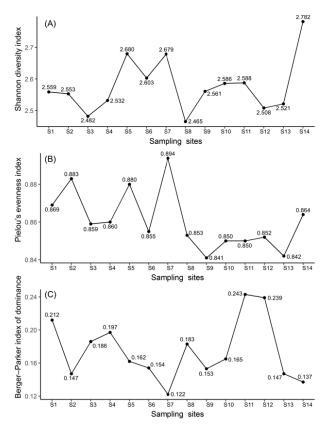


Figure 2. Variation of Shannon diversity index, Pielou's evenness index, and Berger-Parker index of dominance in different sites (S1–S14) of the upper Ganga River Ramsar site.

#### 9.0 (A) Lichness <sup>8.5</sup> <sup>8.5</sup> Family 7.0 S12 S13 S14 Sampling sites 100 (B) richness percentage 95 90 88.89 88.89 88.89 85 Family 1 77.78 77.78 77 77.78 S11 s12 S14 sģ S13 S S S10 Sampling sites **SIGNAL2 (family) score** 2.75 2.50 (C) 2 789 s s2 s3 S4 S5 Se S7 sa S S10 S11 S12 S13 S14 Sampling sites

Figure 3. Variation of Family richness, Family richness percentage and SIGNAL2 (family) score in different sites (S1–S14) of the upper Ganga River Ramsar site. The linear trend lines are showing increase of values towards the Narora barrage (at S14).

## DISCUSSION

Insects have the ability to move from unfavourable habitats to favourable ones. If a habitat becomes polluted or altered, tolerant species will thrive and sensitive ones will move to a more suitable habitat (Medina et al. 2007). Thus habitat alternation, either by natural process or by anthropogenic impacts, can shape invertebrate communities. Aquatic macroinvertebrates constitute important components of their ecosystems, and they exhibit differential tolerances to changes in environmental conditions (Adu & Oyeniyi 2019). In the present study, three species of Coleoptera from two families, four species of Hemiptera from four families, and 22 species of Odonata from three families were recorded. The coleopterans included predaceous diving beetles (family Dytiscidae) and water scavenger beetles (family Hydrophilidae). The hemipteran group included water bugs (family Belostomatidae), water striders (family Gerridae), water scorpions (family Nepidae) and backswimmers (family Notonectidae), and the odonates included dragonflies and damselflies.

In the present study Shannon diversity index (H'),

Pielou's Evenness index (J') and Berger-Parker index of dominance (d) did not differ much between study sites, probably because of uniform geomorphological features of the area, as geomorphological heterogeneity plays a major role in determining species richness (Nichols et al. 1998). Libellulidae, Coenagrionidae, and Gerridae had high relative abundance and dominant status, probably because of their ability to tolerate a wide range of environmental factors (Spence 1983; Chang et al. 2014).

The SIGNAL 2 result suggested that the water of the study area was likely to have higher levels of turbidity, salinity or nutrients, which was perhaps caused either naturally, because of local geology and soil types, or as a result of human activities and physical conditions. Toxic chemicals were not present in large amounts (Chessman 2003).

The family richness, family richness percentage and SIGNAL2 (family) score showed an increase in values towards the Narora barrage, probably because of the increase in water quantity (as the barrage stores more water) which directly affects the physiochemical

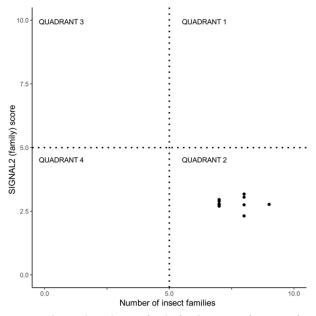


Figure 4. The quadrant diagram for the family version of SIGNAL 2 for the sampling sites.

properties of the water and habitat structures.

The upper Ganga Ramsar site is facing stress from anthropogenic pressure (Kuniyal 2013; Pandey & Sharma 2013). The study stretch between the Brijghat and Narora, the Ganga is characterized by the presence of agricultural lands and numerous ghats (steps leading down to the river) with religious and tourism importance on both the banks. Local people use the river bank and water for bathing, cremation and other religious activities. Activities like cattle grazing and fishing occur throughout the year. As a result, the river is exposed to various threats like waste discharge, sewage disposal, agricultural runoff, fishing, and river bank erosion.

While there is some regional information, knowledge remains limited concerning the natural ranges and ecology of species found in the Ganga (Nautiyal et al. 2014). Long-term seasonal monitoring of the physiochemical properties of the water, coupled with assessment of faunal and floral diversity as well as socioeconomic factors influencing the conditions of the area is recommended in order to arrive at better management strategies.

### REFERENCES

Adu, B.W. & E.A. Oyeniyi (2019). Water quality parameters and aquatic insect diversity in Aahoo stream, southwestern Nigeria. *The Journal* of Basic and Applied Zoology 80(1): 15. https://doi.org/10.1186/ s41936-019-0085-3

Andrew, R.J., K.A. Subramaniam & A.D. Tiple (2008). Common

Odonates of Central India. E-book for The 18<sup>th</sup> International Symposium of Odonatology. Hislop College, Nagpur, 50pp.

- Babu, R., H.S. Mehta & S. Kamal (2009). Insecta: Odonata,pp. 13–19. In: Wetland Ecosystem Series 12: Faunal Diversity of Pong Dam and its Catchment Area (District Kangra, Himachal Pradesh). Zoological Survey of India; Kolkata, 138pp.
- Bal, A. & R.C. Basu (1994a). Insecta: Hemiptera: Belostomatidae, Nepidae, Notonectidae And Pleidae. State Fauna Series 3: Fauna of West Bengal, Part 5 (Insecta: Hemiptera). Zoological Survey of India, Calcutta, 558pp.
- Bal, A. & R.C. Basu (1994b). Insecta: Hemiptera: Mesoveliidae, Hydrometridae, Veliidae and Gerrida. State Fauna Series 3: Fauna of West Bengal, Part 5 (Insecta: Hemiptera). Zoological Survey of India, Calcutta, 558pp.
- Biswas B. & P. Mukhopdhyay (1995). Insecta: Coleoptera: Hydrophilidae. State Fauna Series 1: Fauna of West Bengal, Part 6A. Zoological Survey of India, Calcutta, 447pp.
- Biswas, S., P. Mukhopadhyay & S.K. Saha (1995). Insecta: Coleoptera: Adephaga: Fam. Dytiscidae. State Fauna Series 1: Fauna of West Bengal, Part 6A. Zoological Survey of India, Calcutta, 447pp.
- Chandra, K. & E.E. Jehamalar (2012). Morphological differences in three species of the genus Diplonychus (Hemiptera: Belostomatidae) known from India. *Records of the Zoological Survey of India* 112(2): 91–99.
- Chang Y.-H., C.-R. Ku & H.-L. Lu (2014). Effects of aquatic ecological indicators of sustainable green energy landscape facilities. *Ecological Engineering* 71: 144–153. https://doi.org/10.1016/j. ecoleng.2014.07.051
- Chessman, B. (2003). SIGNAL 2 A Scoring System for Macroinvertebrate ('Water Bugs') in Australian Rivers, Monitoring River Heath Initiative Technical Report no 31. Canberra: Commonwealth of Australia, 32pp.
- Choudhury, D. & S. Gupta (2017). Impact of waste dump on surface water quality and aquatic insect diversity of DeeporBeel (Ramsar site), Assam, North-east India. *Environmental Monitoring and Assessment* 189(11): 540. https://doi.org/10.1007/s10661-017-6233-7
- Cox, B., S. Oeding & K. Taffs (2019). A comparison of macroinvertebratebased indices for biological assessment of river health: a case example from the sub-tropical Richmond River Catchment in northeast New South Wales, Australia. *Ecological Indicators* 106: 105479. https://doi.org/10.1016/j.ecolind.2019.105479
- Engelmann, H.D. (1978). Zurdominanzklassifizierung von Bodenarthropoden. *Pedobiologia* 18: 378–380.
- Geist, J. (2011). Integrative freshwater ecology and biodiversity conservation. *Ecological Indicators* 11(6): 1507–1516. https://doi. org/10.1016/j.ecolind.2011.04.002
- Hammer, Ø., D.A.T. Harper & P.D. Ryan (2001). PAST: Paleontological statistics software package for education and data analysis. *Palaeontologia Electronica* 4(1): 1–9.
- Juen, L. & P. De Marco, Jr. (2011). Odonate biodiversity in terra-firme forest streamlets in Central Amazonia: on the relative effects of neutral and niche drivers at small geographical extents. *Insect Conservation and Diversity* 4(4): 265–274. https://doi.org/10.1111/ j.1752-4598.2010.00130.x
- Klecka, J. & D.S. Boukal (2012). Who eats whom in a pool? A comparative study of prey selectivity by predatory aquatic insects. *PLoS One* 7(6): e37741. https://doi.org/10.1371/journal. pone.0037741
- Kuniyal, C.P. (2013). Siddhwari sacred grove in Upper Ganga Ramsar site of Uttar Pradesh. *Current Science* 105(8): 1039–1040.
- Medina, M.H., J.A. Correa & C. Barata (2007). Micro-evolution due to pollution: Possible consequences for ecosystem responses to toxic stress. *Chemosphere* 67(11): 2105–2114. https://doi.org/10.1016/j. chemosphere.2006.12.024
- Morse, J.C. (2017). Biodiversity of aquatic insects,pp. 205–227 In: Foottit R.G. & P.H. Adler (eds.). *Insect Biodiversity: Science and Society, Vol 1, 2<sup>nd</sup> Edition*. John Wiley and Sons Ltd, New Jersey, 904pp.

#### Diversity of aquatic insects and biomonitoring of water quality in the upper Ganga River

Nair, M.V. (2011). Dragonflies and Damselflies of Orissa and Eastern India. Bhubaneswar: Wildlife Organisation, Forest and Environment Department, Government of Orissa, 252pp.

(M)

- Nautiyal, P., J. Verma & A.S. Mishra (2014). Distribution of major floral and faunal biodiversity in the Mountain and Upper Gangetic Plains section of the river Ganga: Diatoms, macroinvertebrates and fish,pp. 75–119. In: Shanghi, R. (ed.). Our National River Ganga: Lifeline of Millions. Springer International Publishing, 415pp.
- Nichols, W.F., K.T Killingbeck & P.V. August (1998). The influence of geomorphological heterogeneity on biodiversity II. A landscape perspective. *Conservation Biology* 12(2): 371–379. https://doi. org/10.1111/j.1523-1739.1998.96237.x
- Pal, A., D.C. Sinha & N. Rastogi (2012). Gerriss pinolae Lethierry and Severin (hemiptera: Gerridae) and Brachydeuteralongipes Hendel (Diptera: Ephydridae): two effective insect bioindicators to monitor pollution in some tropical freshwater ponds under anthropogenic stress. *Psyche: A Journal of Entomology* 2012: 818490. https://doi. org/10.1155/2012/818490
- Pandey, A. & G.P. Sharma (2013). Mandu sacred grove in Upper Ganga Ramsar site, Uttar Pradesh. *Current Science* 104(4): 409–410.
- R Core Team (2019). R: A language and environment for statistical computing. R Foundation for Statistical Computing, Vienna, Austria. URL https://www.R-project.org/
- Rathod, D.M. & B.M. Parasharya (2018). Odonate diversity of Nalsarovar Bird Sanctuary-a Ramsar site in Gujarat, India. *Journal* of Threatened Taxa 10(8): 12117–12122. https://doi.org/10.11609/ jott.4017.10.8.12117-12122
- Saha, N., G. Aditya, A. Bal & G.K. Saha (2007). Comparative study of functional response of common Hemipteran bugs of East Calcutta wetlands, India. *International Review of Hydrobiology* 92(3): 242– 257. https://doi.org/10.1002/iroh.200610939

- Sharma, S. & B.K. Sharma (2013). Faunal diversity of aquatic invertebrates of Deepor Beel (a Ramsar site), Assam, northeast India. In: Wetland Ecosystem Series, 17. Zoological Survey of India, Kolkata, 227pp.
- Souto, R.D.M.G., J.J. Corbi & G.B. Jacobucci (2019). Aquatic insects as bioindicators of heavy metals in sediments in Cerrado streams. *Limnetica* 38(2): 575–586. https://doi.org/10.23818/limn.38.33
- Spence, J.R. (1983). Pattern and process in co-existence of waterstriders (Heteroptera: Gerridae). *The Journal of Animal Ecology* 52(2): 497–511.
- Strayer D.L. & D. Dudgeon (2010). Freshwater biodiversity conservation: recent progress and future challenges. *Journal of the North American Benthological Society* 29(1): 344–358. https://doi. org/10.1899/08-171.1
- Subramanian, K.A. & K.G. Sivaramakrishnan (2007). Aquatic Insects for Biomonitoring Freshwater Ecosystems - A Methodology Manual. Asoka Trust for Research in Ecology and Environment (ATREE), Bangalore, 31pp.
- Subramanian, K.A. (2009). Dragonflies of India A Field Guide. Vigyan Prasar, Department of Science and Technology, Noida, 168pp.
- Takhelmayum, K. & S. Gupta (2011). Distribution of aquatic insects in phumdis (floating island) of Loktak Lake, Manipur, northeastern India. *Journal of Threatened Taxa* 3(6): 1856–1861. https://doi. org/10.11609/JoTT.o2526.1856-61
- Takhelmayum, K. & S. Gupta (2015). Aquatic insect diversity of a protected area, KeibulLamjao National Park in Manipur, North East India. *Journal of Asia Pacific Entomology* 18(2): 335–341. https:// doi.org/10.1016/j.aspen.2015.04.002



### Dr. John Noyes, Natural History Museum, London, UK

- Dr. Albert G. Orr, Griffith University, Nathan, Australia
- Dr. Sameer Padhye, Katholieke Universiteit Leuven, Belgium
- Dr. Nancy van der Poorten, Toronto, Canada Dr. Kareen Schnabel, NIWA, Wellington, New Zealand
- Dr. R.M. Sharma, (Retd.) Scientist, Zoological Survey of India, Pune, India
- Dr. Manju Siliwal, WILD, Coimbatore, Tamil Nadu, India
- Dr. G.P. Sinha, Botanical Survey of India, Allahabad, India
- Dr. K.A. Subramanian, Zoological Survey of India, New Alipore, Kolkata, India
- Dr. P.M. Sureshan, Zoological Survey of India, Kozhikode, Kerala, India
- Dr. R. Varatharajan, Manipur University, Imphal, Manipur, India Dr. Eduard Vives, Museu de Ciències Naturals de Barcelona, Terrassa, Spain
- Dr. James Young, Hong Kong Lepidopterists' Society, Hong Kong
- Dr. R. Sundararaj, Institute of Wood Science & Technology, Bengaluru, India

Dr. M. Nithyanandan, Environmental Department, La Ala Al Kuwait Real Estate. Co. K.S.C., Kuwait

- Dr. Himender Bharti, Punjabi University, Punjab, India
- Mr. Purnendu Roy, London, UK
- Dr. Saito Motoki, The Butterfly Society of Japan, Tokyo, Japan Dr. Sanjay Sondhi, TITLI TRUST, Kalpavriksh, Dehradun, India
- Dr. Nguyen Thi Phuong Lien, Vietnam Academy of Science and Technology, Hanoi, Vietnam
- Dr. Nitin Kulkarni, Tropical Research Institute, Jabalpur, India
- Dr. Robin Wen Jiang Ngiam, National Parks Board, Singapore
- Dr. Lional Monod, Natural History Museum of Geneva, Genève, Switzerland.
- Dr. Asheesh Shivam, Nehru Gram Bharti University, Allahabad, India
- Dr. Rosana Moreira da Rocha, Universidade Federal do Paraná, Curitiba, Brasil Dr. Kurt R. Arnold, North Dakota State University, Saxony, Germany
- Dr. James M. Carpenter, American Museum of Natural History, New York, USA
- Dr. David M. Claborn, Missouri State University, Springfield, USA Dr. Kareen Schnabel, Marine Biologist, Wellington, New Zealand
- Dr. Amazonas Chagas Júnior, Universidade Federal de Mato Grosso, Cuiabá, Brasil
- Mr. Monsoon Jyoti Gogoi, Assam University, Silchar, Assam, India
- Dr. Heo Chong Chin, Universiti Teknologi MARA (UITM), Selangor, Malaysia
- Dr. R.J. Shiel, University of Adelaide, SA 5005, Australia
- Dr. Siddharth Kulkarni, The George Washington University, Washington, USA
- Dr. Priyadarsanan Dharma Rajan, ATREE, Bengaluru, India
- Dr. Phil Alderslade, CSIRO Marine And Atmospheric Research, Hobart, Australia
- Dr. John E.N. Veron, Coral Reef Research, Townsville, Australia
- Dr. Daniel Whitmore, State Museum of Natural History Stuttgart, Rosenstein, Germany.
- Dr. Yu-Feng Hsu, National Taiwan Normal University, Taipei City, Taiwan Dr. Keith V. Wolfe, Antioch, California, USA
- Dr. Siddharth Kulkarni, The Hormiga Lab, The George Washington University, Washington,
- D.C., USA
- Dr. Tomas Ditrich, Faculty of Education, University of South Bohemia in Ceske Budejovice, Czech Republic
- Dr. Mihaly Foldvari, Natural History Museum, University of Oslo, Norway
- Dr. V.P. Unival, Wildlife Institute of India, Dehradun, Uttarakhand 248001, India
- Dr. John T.D. Caleb, Zoological Survey of India, Kolkata, West Bengal, India
- Dr. Priyadarsanan Dharma Rajan, Ashoka Trust for Research in Ecology and the Environment (ATREE), Royal Enclave, Bangalore, Karnataka, India

#### Fishes

- Dr. Neelesh Dahanukar, IISER, Pune, Maharashtra, India
- Dr. Topiltzin Contreras MacBeath, Universidad Autónoma del estado de Morelos, México
- Dr. Heok Hee Ng, National University of Singapore, Science Drive, Singapore
- Dr. Rajeev Raghavan, St. Albert's College, Kochi, Kerala, India
- Dr. Robert D. Sluka, Chiltern Gateway Project, A Rocha UK, Southall, Middlesex, UK
- Dr. E. Vivekanandan, Central Marine Fisheries Research Institute, Chennai, India
- Dr. Davor Zanella, University of Zagreb, Zagreb, Croatia Dr. A. Biju Kumar, University of Kerala, Thiruvananthapuram, Kerala, India
- Dr. Akhilesh K.V., ICAR-Central Marine Fisheries Research Institute, Mumbai Research
- Centre, Mumbai, Maharashtra, India
- Dr. J.A. Johnson, Wildlife Institute of India, Dehradun, Uttarakhand, India

#### Amphibians

- Dr. Sushil K. Dutta, Indian Institute of Science, Bengaluru, Karnataka, India
- Dr. Annemarie Ohler, Muséum national d'Histoire naturelle, Paris, France

#### Reptiles

cal Records.

NAAS rating (India) 5.64

- Dr. Gernot Vogel, Heidelberg, Germany
- Dr. Raju Vyas, Vadodara, Gujarat, India
- Dr. Pritpal S. Soorae, Environment Agency, Abu Dubai, UAE.
- Prof. Dr. Wayne J. Fuller, Near East University, Mersin, Turkey
- Prof. Chandrashekher U. Rivonker, Goa University, Taleigao Plateau, Goa. India

Journal of Threatened Taxa is indexed/abstracted in Bibliography of Systematic Mycology, Biological Abstracts, BIOSIS Previews, CAB Abstracts, EBSCO, Google Scholar, Index Copernicus, Index Fungorum, JournalSeek,

National Academy of Agricultural Sciences, NewJour, OCLC WorldCat,

SCOPUS, Stanford University Libraries, Virtual Library of Biology, Zoologi-

- Dr. S.R. Ganesh, Chennai Snake Park, Chennai, Tamil Nadu, India
- Dr. Himansu Sekhar Das, Terrestrial & Marine Biodiversity, Abu Dhabi, UAE

- Birds
- Dr. Hem Sagar Baral, Charles Sturt University, NSW Australia
- Dr. Chris Bowden, Royal Society for the Protection of Birds, Sandy, UK
- Dr. Priya Davidar, Pondicherry University, Kalapet, Puducherry, India
- Dr. J.W. Duckworth, IUCN SSC, Bath, UK
- Dr. Rajah Jayapal, SACON, Coimbatore, Tamil Nadu, India
- Dr. Rajiv S. Kalsi, M.L.N. College, Yamuna Nagar, Haryana, India
- Dr. V. Santharam, Rishi Valley Education Centre, Chittoor Dt., Andhra Pradesh, India
- Dr. S. Balachandran, Bombay Natural History Society, Mumbai, India Mr. J. Praveen, Bengaluru, India
- Dr. C. Srinivasulu, Osmania University, Hyderabad, India
- Dr. K.S. Gopi Sundar, International Crane Foundation, Baraboo, USA
- Dr. Gombobaatar Sundev, Professor of Ornithology, Ulaanbaatar, Mongolia
- Prof. Reuven Yosef, International Birding & Research Centre, Eilat, Israel
- Dr. Taej Mundkur, Wetlands International, Wageningen, The Netherlands
- Dr. Carol Inskipp, Bishop Auckland Co., Durham, UK
- Dr. Tim Inskipp, Bishop Auckland Co., Durham, UK
- Dr. V. Gokula, National College, Tiruchirappalli, Tamil Nadu, India Dr. Arkady Lelej, Russian Academy of Sciences, Vladivostok, Russia
- Dr. Simon Dowell, Science Director, Chester Zoo, UK
- Dr. Mário Gabriel Santiago dos Santos, Universidade de Trás-os-Montes e Alto Douro, Quinta de Prados, Vila Real, Portugal
- Dr. Grant Connette, Smithsonian Institution, Royal, VA, USA
- Dr. M. Zafar-ul Islam, Prince Saud Al Faisal Wildlife Research Center, Taif, Saudi Arabia

#### Mammals

- Dr. Giovanni Amori, CNR Institute of Ecosystem Studies, Rome, Italy
- Dr. Anwaruddin Chowdhury, Guwahati, India
- Dr. David Mallon, Zoological Society of London, UK
- Dr. Shomita Mukherjee, SACON, Coimbatore, Tamil Nadu, India
- Dr. Angie Appel, Wild Cat Network, Germany
- Dr. P.O. Nameer, Kerala Agricultural University, Thrissur, Kerala, India
- Dr. Ian Redmond, UNEP Convention on Migratory Species, Lansdown, UK
- Dr. Heidi S. Riddle, Riddle's Elephant and Wildlife Sanctuary, Arkansas, USA
- Dr. Karin Schwartz, George Mason University, Fairfax, Virginia.
- Dr. Lala A.K. Singh, Bhubaneswar, Orissa, India

Dr. Paul Bates, Harison Institute, Kent, UK

Altobello", Rome, Italy

**Other Disciplines** 

Delhi, India

Reviewers 2018-2020

The Managing Editor, JoTT,

ravi@threatenedtaxa.org

Dr. Mewa Singh, Mysore University, Mysore, India

Dr. Nishith Dharaiya, HNG University, Patan, Gujarat, India

Dr. Dan Challender, University of Kent, Canterbury, UK

Dr. Paul Racey, University of Exeter, Devon, UK Dr. Honnavalli N. Kumara, SACON, Anaikatty P.O., Coimbatore, Tamil Nadu, India

Dr. Justus Joshua, Green Future Foundation, Tiruchirapalli, Tamil Nadu, India

Dr. Jim Sanderson, Small Wild Cat Conservation Foundation, Hartford, USA

Dr. Hemanta Kafley, Wildlife Sciences, Tarleton State University, Texas, USA

Prof. Karan Bahadur Shah, Budhanilakantha Municipality, Kathmandu, Nepal Dr. Susan Cheyne, Borneo Nature Foundation International, Palangkaraja, Indonesia

Dr. Mandar S. Paingankar, University of Pune, Pune, Maharashtra, India (Molecular) Dr. Jack Tordoff, Critical Ecosystem Partnership Fund, Arlington, USA (Communities)

Dr. Rayanna Hellem Santos Bezerra, Universidade Federal de Sergipe, São Cristóvão, Brazil

Dr. O.N. Tiwari, Senior Scientist, ICAR-Indian Agricultural Research Institute (IARI), New

Dr. L.D. Singla, Guru Angad Dev Veterinary and Animal Sciences University, Ludhiana, India

Dr. David Mallon, Manchester Metropolitan University, Derbyshire, UK Dr. Brian L. Cypher, California State University-Stanislaus, Bakersfield, CA

Dr. S.S. Talmale, Zoological Survey of India, Pune, Maharashtra, India

Dr. Aniruddha Belsare, Columbia MO 65203, USA (Veterinary)

Dr. Ulrike Streicher, University of Oregon, Eugene, USA (Veterinary)

Dr. Jamie R. Wood, Landcare Research, Canterbury, New Zealand

Dr. Hari Balasubramanian, EcoAdvisors, Nova Scotia, Canada (Communities)

Dr. Wendy Collinson-Jonker, Endangered Wildlife Trust, Gauteng, South Africa Dr. Rajeshkumar G. Jani, Anand Agricultural University, Anand, Gujarat, India

Dr. Rupika S. Rajakaruna, University of Peradeniya, Peradeniya, Sri Lanka Dr. Bahar Baviskar, Wild-CER, Nagpur, Maharashtra 440013, India

Due to pausity of space, the list of reviewers for 2018–2020 is available online.

The opinions expressed by the authors do not reflect the views of the Journal of Threatened Taxa, Wildlife Information Liaison Development Society, Zoo Outreach Organization, or any of the partners. The journal, the publisher, the host, and the partners are not responsible for the accuracy of the political

boundaries shown in the maps by the authors.

Print copies of the Journal are available at cost. Write to:

c/o Wildlife Information Liaison Development Society, No. 12, Thiruvannamalai Nagar, Saravanampatti - Kalapatti Road,

Saravanampatti, Coimbatore, Tamil Nadu 641035, India

Dr. H. Raghuram, The American College, Madurai, Tamil Nadu, India

Dr. Spartaco Gippoliti, Socio Onorario Società Italiana per la Storia della Fauna "Giuseppe





The Journal of Threatened Taxa (JoTT) is dedicated to building evidence for conservation globally by publishing peer-reviewed articles online every month at a reasonably rapid rate at www.threatenedtaxa.org. All articles published in JoTT are registered under Creative Commons Attribution 4.0 International License unless otherwise mentioned. JoTT allows allows unrestricted use, reproduction, and distribution of articles in any medium by providing adequate credit to the author(s) and the source of publication.

## ISSN 0974-7907 (Online) | ISSN 0974-7893 (Print)

## November 2021 | Vol. 13 | No. 13 | Pages: 19887–20142 Date of Publication: 26 November 2021 (Online & Print) DOI: 10.11609/jott.2021.13.13.19887-20142

#### Short Communications

Successful rescue, medical management, rehabilitation, and translocation of a Red Panda Ailurus fulgens (Mammalia: Carnivora: Ailuridae) in Arunachal Pradesh, India – Jahan Ahmed, Sorang Tadap, Millo Tasser, Koj Rinya, Nekibuddin Ahmed & Sunil Kyarong, Pp. 20066–20071

#### A rare photographic record of Eurasian Otter Lutra lutra with a note on its habitat from the Bhagirathi Basin, western Himalaya, India

– Ranjana Pal, Aashna Sharma, Vineet Kumar Dubey, Tapajit Bhattacharya, Jeyaraj Antony Johnson, Kuppusamy Sivakumar & Sambandam Sathyakumar, Pp. 20072–20077

The first record of Medog Gliding Frog *Rhacophorus translineatus* Wu, 1977 (Anura: Rhacophoridae) from Chhukha District, Bhutan – Sonam Lhendup & Bal Krishna Koirala, Pp. 20078–20083

First record of a freshwater crab, Maydelliathelphusa masoniana (Henderson, 1893) (Decapoda: Brachyura: Gecarcinucidae) from West Bengal, India – Ram Krishna Das, Pp. 20084–20089

#### Butterflies of Amrabad Tiger Reserve, Telangana, India

– Deepa Jaiswal, B. Bharath, M. Karuthapandi, Shrikant Jadhav, S. Prabakaran & S. Rehanuma Sulthana, Pp. 20090–20097

## An enumeration of the flowering plants of Kyongnosla Alpine Sanctuary in eastern Sikkim, India

- Sudhansu Sekhar Dash, Subhajit Lahiri & Ashiho Asoshii Mao, Pp. 20098-20117

A new record of psychrotrophic *Paecilomyces formosus* (Eurotiales: Ascomycota) from India: morphological and molecular characterization – Skarma Nonzom & Geeta Sumbali, Pp. 20118–20123

#### Notes

Study on incidence and pathology of gastrointestinal parasitic infections in Nilgai Boselaphus tragocamelus in Hisar, Haryana, India – Maneesh Sharma, B.L. Jangir, D. Lather, G.A. Chandratre, V. Nehra, K.K. Jakhar & G. Narang,

Pp. 20124–20127

An unusual vocalization of Brown Hawk-Owl *Ninox scutulata* (Raffles, 1822) (Aves: Strigiformes: Strigidae) recorded from Kerala, India – Riju P. Nair & Shine Raj Tholkudiyil, Pp. 20128–20129

New distribution data on the genus Maripanthus Maddison, 2020 (Araneae: Salticidae) from southern India

– A. Asima, John T.D. Caleb, Dhruv A. Prajapati & G. Prasad, Pp. 20130–20132

On the IUCN status of *Boesenbergia albolutea* and *B. rubrolutea* (Zingiberaceae) and typification of *B. rubrolutea* – K. Aishwarya & M. Sabu, Pp. 20133–20135

New records of mass seeding *Cephalostachyum latifolium* Munro (Poaceae) along the midelevation broadleaved forest of Sarpang district, Bhutan – Jigme Tenzin, Sangay Nidup & Dago Dorji, Pp. 20136–20139

#### Response

If habitat heterogeneity is effective for conservation of butterflies in urban landscapes of Delhi, India?' Unethical publication based on data manipulation – Sanjay Keshari Das & Rita Singh, Pp. 20140–20142

## **Publisher & Host**



## www.threatenedtaxa.org

#### Article

An inventory of geometrid moths (Lepidoptera: Geometroidea: Geometridae) of Kalakad-Mundanthurai Tiger Reserve, India

- Geetha Iyer, Dieter Stüning & Sanjay Sondhi, Pp. 19887-19920

#### Communications

## Roadkills of Lowland Tapir Tapirus terrestris (Mammalia: Perissodactyla: Tapiridae) in one of its last refuges in the Atlantic Forest

– Aureo Banhos, Andressa Gatti, Marcelo Renan de Deus Santos, Leonardo Merçon, Ilka Westermeyer, Natália Carneiro Ardente, Luis Francisco Oliveira Pereira Gonzaga, Lucas Mendes Barreto, Lucas Damásio, Tomas Lima Rocha, Vitor Roberto Schettino, Renata Valls, Helena Godoy Bergallo, Marcos Vinicius Freitas Silva, Athelson Stefanon Bittencourt, Danielle de Oliveira Moreira & Ana Carolina Srbek-Araujo, Pp. 19921–19929

#### Scientific contributions and learning experiences of citizen volunteers with a small cat project in Sanjay Gandhi National Park, Mumbai, India

- Shomita Mukherjee, R. Nandini, P.V. Karunakaran & Nayan Khanolkar, Pp. 19930-19936

Seasonal food preferences and group activity pattern of Blackbuck Antilope cervicapra (L., 1758) (Mammalia: Cetartiodactyla: Bovidae) in a semi-arid region of western Haryana, India

– Vikram Delu, Dharambir Singh, Sumit Dookia, Priya & Kiran, Pp. 19937–19947

Studies on the habitats of Grey Francolin Francolinus pondicerianus (J.F. Gmelin, 1789) (Galliformes: Phasianidae) in northern districts of Tamil Nadu, India – M. Pandian, Pp. 19948–19955

## Recovery of vulture population in roosting and scavenging areas of Bastar and Bijapur, Chhattisgarh, India

 – Sushil Kumar Dutta, Muntaz Khan, P.R.S. Nagi, Santosh Durgam & Surabhi Dutta, Pp. 19956–19963

#### A geographical assessment of Chariganga and Arpara Beel (wetlands) of Nadia, West Bengal as a habitat of wetland birds

- Mehedi Hasan Mandal, Arindam Roy & Giyasuddin Siddique, Pp. 19964-19975

# Phenotypic plasticity in *Barilius vagra* (Hamilton, 1822) (Teleostei: Danionidae) from two geographically distinct river basins of Indian Himalaya

– Sumit Kumar, Sharali Sharma & Deepak Singh, Pp. 19976–19984

## Taxonomic notes, a new species, and a key to Indian species of the click beetle genus *Cryptalaus* Ôhira, 1967 (Coleoptera: Elateridae: Agrypninae)

- Harshad Parekar & Amol Patwardhan, Pp. 19985-19999

### Niche overlap of benthic macrofauna in a tropical estuary: diurnal variation

 Mário Herculano de Oliveira, Lidiane Gomes de Lima, Caroline Stefani da Silva Lima, Jéssica de Oliveira Lima Gomes, Franciely Ferreira Paiva, Graciele de Barros, Carlinda Railly Medeiros & Joseline Molozzi, Pp. 2000–20010

## Diversity of aquatic insects and biomonitoring of water quality in the upper Ganga River, a Ramsar site: a preliminary assessment

– Kritish De, Arkojyoti Sarkar, Kritika Singh, Virendra Prasad Uniyal, Jeyaraj Antony Johnson & Syed Ainul Hussain, Pp. 20011–20018

## Patterns of forest cover loss in the terrestrial Key Biodiversity Areas in the Philippines: critical habitat conservation priorities

- Bernard Peter O. Daipan, Pp. 20019-20032

#### The woody flora of Shettihalli Wildlife Sanctuary, central Western Ghats of Karnataka, India - A checklist

– Kanda Naveen Babu, Kurian Ayushi, Vincy K. Wilson, Narayanan Ayyappan & Narayanaswamy Parthasarathy, Pp. 20033–20055

Reproductive biology of *Ophiorrhiza caudata* C.E.C.Fisch. (Rubiaceae), an endemic and endangered creeping perennial herb of the Western Ghats, India

- Maria Theresa, Appukuttan Kamalabai Sreekala & Jayalakshmi Mohanlal, Pp. 20056-20065