

The Journal of Threatened Taxa (JoTT) is dedicated to building evidence for conservation globally by publishing peer-reviewed articles online every month at a reasonably rapid rate at www.threatenedtaxa.org. All articles published in JoTT are registered under Creative Commons Attribution 4.0 International License unless otherwise mentioned. JoTT allows allows unrestricted use, reproduction, and distribution of articles in any medium by providing adequate credit to the author(s) and the source of publication.

Journal of Threatened Taxa

Building evidence for conservation globally

www.threatenedtaxa.org ISSN 0974-7907 (Online) | ISSN 0974-7893 (Print)

SHORT COMMUNICATION

FIRST CAMERA TRAP DOCUMENTATION OF THE CRAB-EATING MONGOOSE *HERPESTES URVA* (HODGSON, 1836) (CARNIVORA: FELIFORMIA: HERPESTIDAE) IN BARANDABHAR CORRIDOR FOREST IN CHITWAN, NEPAL



Trishna Rayamajhi, Saneer Lamichhane, Aashish Gurung, Pramod Raj Regmi, Chiranjibi Prasad Pokheral & Babu Ram Lamichhane

26 June 2019 | Vol. 11 | No. 8 | Pages: 14051–14055 DOI: 10.11609/jott.4567.11.8.14051-14055

For Focus, Scope, Aims, Policies, and Guidelines visit https://threatenedtaxa.org/index.php/JoTT/about/editorialPolicies#custom-0 For Article Submission Guidelines, visit https://threatenedtaxa.org/index.php/JoTT/about/submissions#onlineSubmissions For Policies against Scientific Misconduct, visit https://threatenedtaxa.org/index.php/JoTT/about/editorialPolicies#custom-2 For reprints, contact <ravi@threatenedtaxa.org>

The opinions expressed by the authors do not reflect the views of the Journal of Threatened Taxa, Wildlife Information Liaison Development Society, Zoo Outreach Organization, or any of the partners. The journal, the publisher, the host, and the partners are not responsible for the accuracy of the political boundaries shown in the maps by the authors.

Partner مندوق محمد بن زاید للمحافظة علی الکائنات الحیة The Mohamed bin Zayed

Member



Publisher & Host



14051

SHORT COMMUNICATION

ISSN 0974-7907 (Online) ISSN 0974-7893 (Print)

PLATINUM OPEN ACCESS

Journal of Threatened Taxa | www.threatenedtaxa.org | 26 June 2019 | 11(8): 14051–14055

FIRST CAMERA TRAP DOCUMENTATION OF THE CRAB-EATING MONGOOSE HERPESTES URVA (HODGSON, 1836) (CARNIVORA: FELIFORMIA: HERPESTIDAE) **IN BARANDABHAR CORRIDOR FOREST IN CHITWAN, NEPAL**

Trishna Rayamajhi 🐌, Saneer Lamichhane 🐌, Aashish Gurung 🐌, Pramod Raj Regmi խ Chiranjibi Prasad Pokheral 50 & Babu Ram Lamichhane 6

¹⁻⁶ National Trust for Nature Conservation, P.O. Box 3712, Khumaltar, Lalitpur 44600, Nepal.

¹ trishna.rmj1@gmail.com (corresponding author), ² saneerlamichhane@gmail.com, ³ asis_grg@hotmail.com,

⁴ pokheralchiran2017@gmail.com, ⁵ regmiprr11@gmail.com, ⁶ baburam@ntnc.org.np

Abstract: The systematic study in 2015 and 2016 documented the first camera trap image of the Crab-eating Mongoose Herpestes urva in Barandabhar Corridor Forest in Chitwan, Nepal. The corridor was divided into 88 grids, each of 1km by 1km. A pair of cameras was placed for 15 nights in each grid and the total camera trap night effort was 2,640. There were two separate events capturing three independent images and five separate events capturing seven independent images of the Crab-eating Mongoose in 2015 and 2016, respectively. Photo capture rate in camera traps were 0.01 and 0.03 respectively in 2015 and 2016. The presence of this species opens new scope for wildlife professionals and scientific communities to take further steps for its conservation.

Keywords: Camera trap ratio, camera trap survey, carnivore.

A mongoose is an agile and resilient carnivore with a long pointed face with small rounded ears, a tubular body with short legs, and a tapering bushy tail (Yonzon 2005). Four species of mongoose, namely the Small Indian Mongoose, the Indian Grey Mongoose, the Crabeating Mongoose, and the Ruddy Mongoose, are found in Nepal (Sharma & Lamichhane 2017). The Crab-eating Mongoose Herpestes urva is characterized by a white stripe on its neck that runs from its cheeks to the chest (De & Chakraborty 1995). According to the IUCN Red List of Threatened Species, the population trend of this species is decreasing. It is categorized as Vulnerable in Nepal's National Red List (Jnawali et al. 2011).

The current status of the Crab-eating Mongoose within Nepal is poorly known as only a few records have been published on the species historically or recently (Thapa 2013). Jnawali et al. 2011 mentioned that the species occurs between 100m and 1300m in regions including the protected areas of the Terai and in the lowland forests of eastern Nepal; however, none of these is associated with specific detail records. Hodgson

DOI: https://doi.org/10.11609/jott.4567.11.8.14051-14055 | ZooBank: urn:lsid:zoobank.org:pub:66F52D31-7C1C-4CD2-A557-155A21BB515F

Editor: S.S. Talmale, Zoological Survey of India, Pune, India.

Date of publication: 26 June 2019 (online & print)

Manuscript details: #4567 | Received 09 December 2018 | Final received 02 June 2019 | Finally accepted 12 June 2019

Citation: Rayamajhi, T., S. Lamichhane, A. Gurung, P.R. Regmi, C.P. Pokheral & B.R. Lamichhane (2019). First camera trap documentation of the Crab-eating Mongoose Herpestes urva (Hodgson, 1836) (Carnivora: Feliformia: Herpestidae) in Barandabhar Corridor Forest in Chitwan, Nepal. Journal of Threatened Taxa 11(8): 14051-14055. https://doi.org/10.11609/jott.4567.11.8.14051-14055

Copyright: © Rayamajhi et al. 2019. Creative Commons Attribution 4.0 International License. JoTT allows unrestricted use, reproduction, and distribution of this article in any medium by adequate credit to the author(s) and the source of publication.

Funding: U.S. Fish and Wildlife Service (USFWS).

Competing interests: The authors declare no competing interests.

Acknowledgements: We would like to acknowledge the Government of Nepal (GoN), Ministry of Forest and Environment (MoFE), Department of National Park and Wildlife Conservation (DNPWC), Chitwan National Park (CNP), National Trust for Nature Conservation (NTNC), and the U.S. Fish and Wildlife Service (USFWS) - Grant F13AP00825. We are thankful to Mr Ram Kumar Aryal, acting officer-in-charge (NTNC-BCC) and all the wildlife technicians of NTNC-BCC who helped to accomplish the objective of this study.









(1836) mentioned that the Crab-eating Mongoose was first reported as 'Gulourva' in the central and northern regions of Nepal. Fry (1925) was the first to publish the record of the mongoose with its specific locality. Additionally, Thapa (2013) confirmed the imagevalidated direct sighting of the Crab-eating Mongoose in eastern Sankhuwasabha District in Nepal. Further, the camera trap image of the Crab-eating Mongoose was recorded in Parsa National Park in 2017 (Sharma & Lamichhane 2017). The recent findings of Thapa (2013) and Sharma & Lamichhane (2017) validate the details mentioned by Jnawali et al. (2011).

Sharma & Lamichhane (2017) mentioned that the priority species for camera traps are large charismatic species like the Tiger Panthera tigris and the Leopard P. pardus in comparison to smaller carnivores. In Barandabhar Corridor Forest (BCF), a camera trap survey was carried out as 'Tiger and prey base monitoring in Barandabhar Corridor Forest', focusing particularly on the Bengal Tiger Panthera tigris tigris. The camera trap, however, also worked as a means to disclose the photographic proof for the existence of many species including smaller carnivores like the Crabeating Mongoose. This study presents the first image documentation of the Crab-eating Mongoose using a systematic camera trap technique. Since corridors are the cornerstones of modern conservation and act as a linear strip of habitat to facilitate the movement of species through the landscape (Puth & Wilson 2001), the presence of the Crab-eating Mongoose in BCF represents its healthy functionality. The study also supports managers and researchers for future conservation actions in BCF.

STUDY AREA

BCF (87.9km²) is the only remaining forest patch of Chitwan that joins Chitwan National Park in the south with the Mahabharat range in the north (Bhattarai & Basnet 2004). Though continuous, it is in two parts, the south and the north, from the existing Mahendra Highway. The southern part is a buffer zone and the northern part lies in the district forest area. The southern part is guarded by the Nepal Army and is enlisted as a Ramsar Site (site number 1313), as Beeshazar and associated lakes. The aim of the corridor is to mitigate the effects of local communities on conservation and vice versa (Axelsson & Andersson 2012). There are heavy populated municipalities around the corridor, namely Ratnagar Municipality in the east, Kalika in the northeast, and Bharatpur Metropolitan City in the west.

METHODS

BCF was divided into 88 grids of 1km by 1km. Camera traps were systematically placed in each grid. The whole operation was completed in two shifts due to limited resources, i.e., the southern part of the corridor (59 grids) was covered in the first deployment and the northern part (29 grids) in the second deployment. In each grid, one pair of cameras was installed locating a suitable place on each side at a distance of about 4-5 m from the midline of the trail, and the installation details with GPS points were recorded. Four models of cameras, namely Reconyx 550, Moultrie 40D, Bushnell HD, and Cuddeback, were used. Each camera was checked on alternate days to ensure its functionality. The cameras were left for 15 nights in each grid (Karanth & Nicholas 2002; Pokheral 2002; Wang & MacDonald 2009; Thapa 2013; Lamichhane et al. 2014) with a sampling effort of 1,320 trap nights. The monitoring was conducted in two consecutive years, i.e., from March to April 2015 and from January to February 2016. The same method was used in both the years and the total sampling effort was doubled from 1,320 to 2,640 trap nights. All camera trap images were downloaded. The images were considered independent events if they were 30 minutes or more apart (Silver et al. 2004; Thapa 2013). The trapping rate was calculated as the number of independent images per total number of captured images per 100 trap nights (Karanth & Nicholas 2002).

RESULTS

From a total of 44,783 camera trap images from 88 camera trap locations, we obtained seven separate events capturing 10 independent images of the Crabeating Mongoose in BCF in two consecutive years, i.e., 2015 and 2016 (Images 1-4). In 2015, two separate events capturing three independent images of the species were recorded. One event was captured towards the south of the highway and the other was captured towards the north of the highway. Similarly, in 2016, five separate events capturing seven independent images of the species were recorded towards the north of the highway. The image was confirmed by experts in the National Trust for Nature Conservation and through the digital image archive of the Smithsonian Institute. This is the first camera trap photographic evidence of the Crabeating Mongoose in this protected corridor. The species was captured in five different grids (Fig. 1). Seventy per cent of the total capture was from 08.00h to 12.00h, after which no camera trap images were captured (Fig. 2). The trapping ratio of 2015 was 0.01 and of 2016 was 0.03 per 100 trap nights.

Rayamajhi et al.



Image 1. A pair of Crab-eating Mongoose captured in grid no. 67 towards north of BCF (2016).



Image 2. A pair captured in grid no. 73 towards north of BCF (2016).



Image 3. Crab-eating Mongoose captured in grid no. 18 towards south of BCF (2015).



Image 4. Crab-eating Mongoose captured in grid no. 81 towards the north of the highway (2015).

DISCUSSION

The Crab-eating Mongoose is common in southeastern Asia except for Nepal (Than Zaw et al. 2008). The primary reason for this rarity in the country remains unclear (Thapa 2013), but it has affected the study and data of the species. Sharma & Lamichhane (2017) referred to camera traps focusing only on large charismatic mammals as the apparent reason for the mongoose species being rare and localized. Wildlife research in southeastern Asia is largely donor-dependent and the probability of the acceptance of a proposal on small carnivores like Crab-eating Mongoose is low and in the case of high budget research null and void. It is the charismatic species that receive attention from the government and the media and have higher chances of acceptance in high budget proposals. Therefore, it is obvious that the selected proposal will determine the

focus of camera trap studies, as mentioned by Sharma & Lamichhane (2017).

Jnawali et al. (2011) mentioned that the mongoose species inhabits tropical, subtropical, evergreen, and moist deciduous forests and the record of the Crabeating Mongoose from the subtropical BCF in this study supports the finding. The Crab-eating Mongooses were mostly camera-trapped during morning hours, which is typical in southeastern Asia (Than Zaw et al. 2008; Thapa 2013). The species was captured only on sunny days. Chuang & Lee (1997) mentioned fishes, reptiles, amphibians, and crustaceans as the prey species of the Crab-eating Mongoose. These are all cold-blooded species and hence are active on sunny days. We do not have a single camera trap image of the Crab-eating Mongoose at night. Therefore, we may hypothesize that the activities of the predator depends on that of the

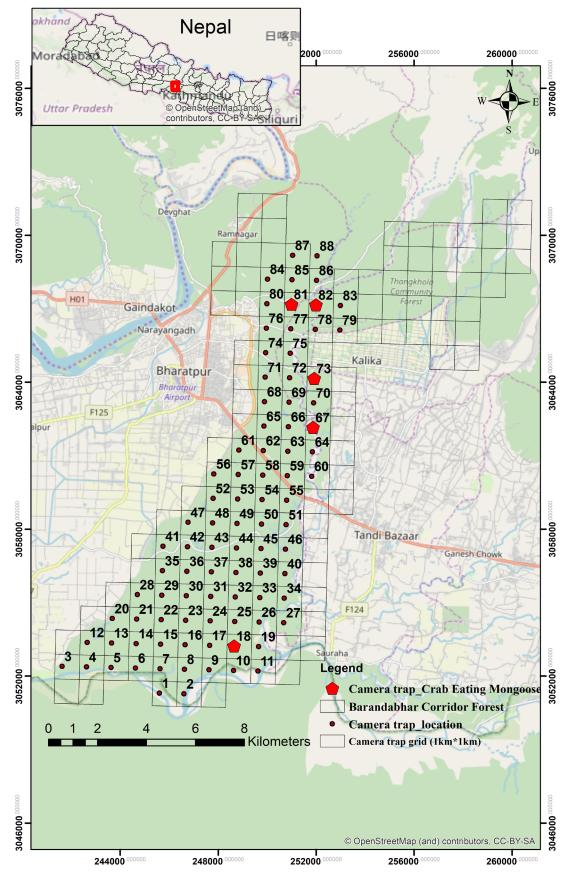


Figure 1. Barandabhar Corridor Forest in Chitwan, Nepal, with the camera trap grid.

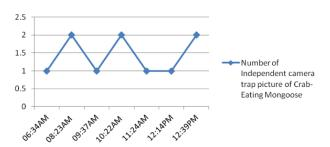


Figure 2. Camera trap time of Crab-eating Mongoose (2015 and 2016) in Barandabhar Corridor Forest in Chitwan, Nepal.

prey. This may be because the predator saves energy according to the foraging theory, i.e., to minimize energy for capturing and searching for food.

Habitat destruction and poaching of the mongoose for fur trade are considered the major threats of the species in Nepal (Yonzon 2005; Jnawali et al. 2011; Thapa 2013; Sharma & Lamichhane 2017). No evidence of poaching, however, was found in Chitwan District. Other possible threats to the species in this region are overfishing, habitat loss, and the poisoning of waterholes (a method of illegal fishing). In BCF, the result showed an increase in camera trap ratio in consecutive years. This has spread a positive message on the success of conservation and management in the BCF.

This study reveals the presence of the Crab-eating Mongoose in both the southern and the northern parts of the highway and presents the first camera trap distribution documentation of the species in BCF. It extended the present range of this species and highlights the value of the corridor in its conservation. Publication of similar records is essential for the updated status of the distribution of the species in Nepal. This data opens a new scope and base for wildlife professionals and scientific communities to take further steps for the conservation of the Crab-eating Mongoose to maintain a healthy ecosystem in BCF.

REFERENCES

Axelsson, E.P. & J. Andersson (2012). A case study of termite mound occurrence in relation to forest edges and canopy cover within the Barandabhar Forest Corridor in Nepal. *International Journal of Biodiversity and Conservation* 4(15): 633–641.

- Bhattarai, B.F. & K. Basnet (2004). Assessment of crop damage by wild ungulates in the eastern side of Barandabhar Corridor Forest, Chitwan. Proceedings of IV National Conference on Science and Technology, March 23–26.
- Chuang, S.A. & L.L. Lee (1997). Food habits of three carnivore species (Viverricula indica, Herpestes urva, and Melogale moschata) in Fushan Forest ecosystem, northern Taiwan. Journal of Zoology 243(1): 71–79.
- De, J.K. & R. Chakraborty (1995). Structure and pattern of guard hairs of Crab-eating Mongoose, *Herpestes urva* (Hodgson) (Mammalia: Carnivora: Herpestidae). *Proceeding of the Zoological Society*, *Calcutta* 48: 33–36.
- Fry, T.B. (1925). Report No. 37a: Nepal. Bombay Natural History Society's Mammal Survey of India, Burma, and Ceylon. *Journal of* the Bombay Natural History Society 30: 525–530.
- Hodgson, B.H. (1836). Synoptical description of sundry new animals, enumerated in the Catalogue of Nepalese Mammals. *Journal of the Asiatic Society of Bengal* 5: 231–238.
- Jnawali, S.R., H.S. Baral, S. Lee, K.P. Acharya, G.P. Upadhyay, M. Pandey, R. Shrestha, D. Joshi, B.R. Lamichhane, J. Griffiths, A. Khatiwada & R. Amin (compilers) (2011). The Status of Nepal Mammals: The National Red List Series. Department of National Parks and Wildlife Conservation, Kathmandu, Nepal, viii+81pp.
- Karanth, K.U. & J.D. Nichols (2002). Monitoring tigers and their prey: a manual for researchers, managers, and conservationists in tropical Asia. Centre for Wildlife Studies, Bangalore, India.
- Lamichhane, B.R., M. Dhakal, N. Subedi & C.P. Pokheral (2014). Clouded Leopard co-exist with other five felids in Chitwan National Park, Nepal. *Cat News* 61: 30–32.
- Pokharel, C.P. (2002). Censusing tigers by camera trapping: testing the method and estimating the population in Karnali floodplain of Royal Bardia National Park, Nepal. M.Sc. Thesis. Agriculture University of Norway.
- Puth, L.M. & K.A. Wilson (2001). Boundaries and corridors as a continuum of ecological flow control: lessons from rivers and streams. *Conservation Biology* 15: 21–30.
- Silver, S., L. Ostro, L. Marsh, L. Maffei, A. Noss, M. Kelly & G. Ayala (2004). The use of camera traps for estimating Jaguar *Panthera onca* abundance and density using capture/recapture analysis. *Oryx* 38(2): 148–154. https://doi.org/10.1017/S0030605304000286
- Sharma, B. & B.R. Lamichhane (2017). Record of Crab-eating Mongoose Herpestes urva from Parsa Wildlife Reserve, central Nepal. Small Carnivore Conservation 55: 97–103.
- Thapa, S. (2013). Observations of Crab-eating Mongoose Herpestes urva in eastern Nepal. Small Carnivore Conservation 49: 31–33.
- Than Zaw, Saw Htun, Saw Htoo Tha Po, Myint Maung, A.J. Lynam, Kyaw Thinn Latt & J.W. Duckworth (2008). Status and distribution of small carnivores in Myanmar. *Small Carnivore Conservation* 38: 2–28.
- Wang, S.W. & D.W. MacDonald (2009). Feeding habits and niche partitioning in a predator guild composed of tigers, leopards and Dholes in a temperate ecosystem in central Bhutan. *Journal of Zoology* 277(4): 275–283.
- Yonzon, P. (2005). Mongoose trade in Nepal. Tiger Paper: Regional Quarterly Bulletin on Wildlife and National Parks Management 32(2): 14–16.







The Journal of Threatened Taxa (JoTT) is dedicated to building evidence for conservation globally by publishing peer-reviewed articles online every month at a reasonably rapid rate at www.threatenedtaxa.org. All articles published in JoTT are registered under Creative Commons Attribution 4.0 International License unless otherwise mentioned. JoTT allows allows unrestricted use, reproduction, and distribution of articles in any medium by providing adequate credit to the author(s) and the source of publication.

ISSN 0974-7907 (Online) | ISSN 0974-7893 (Print)

June 2019 | Vol. 11 | No. 8 | Pages: 13951–14086 Date of Publication: 26 June 2019 (Online & Print) DOI: 10.11609/jott.2019.11.8.13951-14086

Short Communications

First camera trap documentation of the Crab-eating Mongoose Herpestes urva (Hodgson, 1836) (Carnivora: Feliformia: Herpestidae) in Barandabhar Corridor Forest in Chitwan, Nepal – Trishna Rayamajhi, Saneer Lamichhane, Aashish Gurung, Pramod Raj Regmi, Chiranjibi Prasad Pokheral & Babu Ram Lamichhane, Pp. 14051–14055

First camera trap record of Red Panda *Ailurus fulgens* (Cuvier, 1825) (Mammalia: Carnivora: Ailuridae) from Khangchendzonga, Sikkim, India

 Tawqir Bashir, Tapajit Bhattacharya, Kamal Poudyal & Sambandam Sathyakumar, Pp. 14056–14061

First record of black scavenger fly of the genus

Meroplius Rondani, 1874 (Diptera: Sepsidae) from Pakistan – Noor Fatima, Ansa Tamkeen & Muhammad Asghar Hassan, Pp. 14062–14064

Scully's Balsam Impatiens scullyi Hook.f. (Balsaminaceae): a new record for India from Himachal Pradesh – Ashutosh Sharma, Nidhan Singh & Wojciech Adamowski, Pp. 14065–14070

Notes

Odisha's first record of a free-tailed bat (Mammalia: Chiroptera: Molossidae): what could it be?

- Subrat Debata & Sharat Kumar Palita, Pp. 14071-14074

Additions to the flora of Arunachal Pradesh State, India – Umeshkumar Lalchand Tiwari, Pp. 14075–14079

A report on additions to the flora of Andaman & Nicobar Islands, India

– Johny Kumar Tagore, Ponnaiah Jansirani & Sebastian Soosairaj, Pp. 14080–14082

Range extension of *Trigonella uncata* Boiss. & Noë (Leguminosae) in peninsular India and a new record for Maharashtra State, India – Shrikant Ingalhalikar & Adittya Vishwanath Dharap, Pp. 14083–14086

www.threatenedtaxa.org

Communications

The status of wild canids (Canidae, Carnivora) in Vietnam

 Michael Hoffmann, Alexei Abramov, Hoang Minh Duc, Le Trong Trai, Barney Long, An Nguyen, Nguyen Truong Son, Ben Rawson, Robert Timmins, Tran Van Bang & Daniel Willcox, Pp. 13951–13959

Diel activity pattern of meso-carnivores in the suburban tropical dry evergreen forest of the Coromandel Coast, India

Kangaraj Muthamizh Selvan, Bawa Mothilal Krishnakumar,
Pasiyappazham Ramasamy & Thangadurai Thinesh, Pp. 13960–13966

On the importance of alpha behavior integrity in male Capybara *Hydrochoerus hydrochaeris* (Mammalia: Rodentia: Caviidae) following immuno-contraceptive treatment

– Derek Andrew Rosenfield & Cristiane Schilbach Pizzutto, Pp. 13967–13976

Dietary analysis of the Indian Flying Fox *Pteropus giganteus* (Brunnich, 1782) (Chiroptera: Pteropodidae) in Myanmar through the analysis of faecal and chewed remnants

– Moe Moe Aung & Than Than Htay, Pp. 13977–13983

Report on three ectoparasites of the Greater Short-nosed Fruit Bat Cynopterus sphinx Vahl, 1797 (Mammalia: Chiroptera: Pteropodidae) in Cachar District of Assam, India

- Anisur Rahman & Parthankar Choudhury, Pp. 13984-13991

A checklist of mammals of Tamil Nadu, India

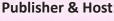
– Manokaran Kamalakannan & Paingamadathil Ommer Nameer, Pp. 13992–14009

A comparative study on dragonfly diversity on a plateau and an agro-ecosystem in Goa, India

- Andrea R.M. D'Souza & Irvathur Krishnananda Pai, Pp. 14010-14021

Review

Contributions to the knowledge of moths of Bombycoidea Latreille, 1802 (Lepidoptera: Heterocera) of Bhutan with new records –Jatishwor Singh Irungbam & Meenakshi Jatishwor Irungbam, Pp. 14022–14050





Member



