

The Journal of Threatened Taxa (JoTT) is dedicated to building evidence for conservation globally by publishing peer-reviewed articles online every month at a reasonably rapid rate at www.threatenedtaxa.org. All articles published in JoTT are registered under Creative Commons Attribution 4.0 International License unless otherwise mentioned. JoTT allows allows unrestricted use, reproduction, and distribution of articles in any medium by providing adequate credit to the author(s) and the source of publication.

Journal of Threatened Taxa

Building evidence for conservation globally

www.threatenedtaxa.org ISSN 0974-7907 (Online) | ISSN 0974-7893 (Print)

COMMUNICATION MEDIUM AND LARGE-SIZED MAMMALS IN AN ATLANTIC FOREST FRAGMENT OF BRAZIL: RECORDING OF THREATENED SPECIES

Vinícius Nunes Alves, Caroline Marques Maia, Telma Regina Alves & Renata Cristina Batista Fonseca

26 February 2019 | Vol. 11 | No. 3 | Pages: 13278–13286 DOI: 10.11609/jott.4480.11.3.13278-13286





For Focus, Scope, Aims, Policies, and Guidelines visit https://threatenedtaxa.org/index.php/JoTT/about/editorialPolicies#custom-0 For Article Submission Guidelines, visit https://threatenedtaxa.org/index.php/JoTT/about/submissions#onlineSubmissions For Policies against Scientific Misconduct, visit https://threatenedtaxa.org/index.php/JoTT/about/editorialPolicies#custom-2 For reprints, contact <ravi@threatenedtaxa.org>

The opinions expressed by the authors do not reflect the views of the Journal of Threatened Taxa, Wildlife Information Liaison Development Society, Zoo Outreach Organization, or any of the partners. The journal, the publisher, the host, and the partners are not responsible for the accuracy of the political boundaries shown in the maps by the authors.

Partner مندوق محمد بن زاید للمحافظة على Becces conservation Lineza

Member









MEDIUM AND LARGE-SIZED MAMMALS IN AN ATLANTIC FOREST FRAGMENT OF BRAZIL: RECORDING OF THREATENED SPECIES

Vinícius Nunes Alves¹, Caroline Marques Maia², Telma Regina Alves³ Renata Cristina Batista Fonseca⁴

 ^{1,3,4} Departamento de Ciências Florestais, Faculdade de Ciências Agronômicas, UNESP, Avenida Universitária, 3780 Botucatu, SP - Brazil.
² Departamento de Fisiologia, Instituto de Biociências, UNESP, Rua Prof. Dr. Antonio Celso Wagner Zanin, s/nº Botucatu, SP - Brazil.

¹ viniciusnunesalves@ymail.com (corresponding author), ² carolmm_luzi@hotmail.com, ³ tr_alves@yahoo.com.br, ⁴ rfonseca@fca.unesp.br

Abstract: Deforestation and habitat fragmentation affect to a great extent larger wild mammals, which require large areas to establish their populations. These mammals can have important functions in the structure and dynamics of tropical forests, acting as seed dispersers, herbivory regulators, and umbrella species. In the present paper, we characterize the community of medium and large wild mammals in a semi-deciduous seasonal forest fragment, a denominated IB Forest (Institute of Biosciences) in Edgardia Experimental Farm, UNESP, Botucatu, São Paulo State, Brazil. By adopting sand plots on three trails as the main method, we identified the occurrence of nine species, besides the occurrence of one species by direct visualization. Some of these are in national red lists — *Leopardus pardalis* and *Puma concolor* are listed as threatened and *Sapajus* cf. *nigritus* as Near Threatened in São Paulo State; *Puma concolor* is also listed as Vulnerable at the national level. Thus, we emphasize the importance of this forest remnant as a wildlife refuge, which makes it necessary to monitor the occurrence of these animals in the area and conserve similar remnants in the region.

Keywords: Conservation, deforestation, habitat fragmentation, IB forest, inventory, Mammalia, red lists, São Paulo State, tropical forests.

DOI: https://doi.org/10.11609/jott.4480.11.3.13278-13286 | ZooBank: urn:lsid:zoobank.org:pub:90B225A8-0B30-4A23-8E34-620B681556CB

Editor: Spartaco Gippoliti, Socio Onorario Società Italiana per la Storia della Fauna "Giuseppe Altobello", Rome, Italy. Date of publication: 26 February 2019 (online & print)

Manuscript details: #4480 | Received 09 August 2018 | Final received 02 November 2018 | Finally accepted 07 February 2019

Citation: Alves, V.N., C.M. Maia, T.R. Alves & R.C.B. Fonseca (2019). Medium and large-sized mammals in an Atlantic Forest fragment of Brazil: recording of threatened species. *Journal of Threatened Taxa* 11(3): 13278–13286; https://doi.org/10.11609/jott.4480.11.3.13278-13286

Copyright: © Alves et al. 2019. Creative Commons Attribution 4.0 International License. JoTT allows unrestricted use, reproduction, and distribution of this article in any medium by adequate credit to the author(s) and the source of publication.

Funding: None.

Competing interests: The authors declare no competing interests.

For Portuguese abstract see end of this article.

Author Details: VINICIUS NUNES ALVES, Biologist, MSc in Ecology and Natural Resources Conservation. He participates as a collaborator in the Laboratory of Botany and Ecology in the Cerrado Domain (LABEC, UFU) an in the Laboratory of Nature Conservation (FCA, UNESP). He is currently School Teacher of the Education Secretariat of São Paulo State. CAROLINE MARQUES MAIA, Biologist, MSc and PhD in Zoology. She works with animal behavior and welfare, participating as a collaborator with the Department of Animal Production (FMVZ, UNESP) and GEC (Scientific Group of the Cão Cidadão Company). She is currently the Manager of the Science Club of IGVEC (GilsonVolpato Institute of Scientific Education). TELMA REGINA ALVES, Biologist, MSc in Forest Science and PhD in Ecology and Natural Resources. She is currently an environmental consultant, working mainly on inventories and monitoring of wildlife, directed to wild mammals in the Lwarcel Cellulose Company. RENATA CRISTINA BATISTA FONSECA, Forest Engineer, MSc in Forestry Sciences and PhD in Ecology. She is currently the coordinator of Laboratory of Nature Conservation (FCA, UNESP), manager of FEPAF (Foundation for Agricultural and Forest Research). Moreover, she is also currently an Assistant Professor at UNESP.

Author Contribution: Conception: VNA, RCBF and CMM. Theoretic foundations: VNA, RCBF, TRA and CMM. Field work: VNA and TRA. Statistical analyzes: VNA. Resources: RCBF. Writing - original draft: VNA. Writing - review & editing: VNA, CMM, RCBF and TRA.

Acknowledgements: We thank Aparecido A. Arruda and José L. Martinelli, retired staff from Department of Forest Sciences from UNESP of Botucatu campus by helping us with data collection in the field. We thank Juliana Griese for helping us to analyze our data and Daniela P. Traficante for maps elaboration. We also thank Claire P.R. Ferrando for English edition of the manuscript.



ISSN 0974-7907 (Online)

ISSN 0974-7893 (Print)

PLATINUM

OPEN ACCESS

INTRODUCTION

The Atlantic Forest is the second largest rainforest in South America (Metzger 2009), and one of the biomes with the greatest rates of endemism (Myers et al. 2000; Ribeiro et al. 2009). This rainforest is also one of the most threatened tropical ecosystems on the planet suffering constant area loss (Myers et al. 2000). Most of the deforestation in the Atlantic Forest occurred about 70 years ago (Viana & Tabanez 2000), presenting nowadays only 11-16 % of the original cover (Ribeiro et al. 2009). The fragmentation process in the Atlantic Forest reduced the biome area into small, disturbed, and isolated remnants surrounded by agro-mosaic matrices, human settlements, and roads (Ribeiro et al. 2009; Lira et al. 2012). Such fragmentation impairs the maintenance of natural mammal assemblies by limiting their population sizes and results in changes in species composition (Galetti et al. 2017).

Less than 10% of the areas with original vegetation of the Atlantic Forest has 100 or more hectares (Ranta et al. 1998), and most of the other remnants have less than 10 hectares (Canale et al. 2012). In this forest, 298 mammal species are known, of which 90 are endemic (Paglia et al. 2012). Considering that large mammal species usually require larger areas (Chiarello 2000) and have lower population densities (Damuth 1981), it is clear that fragmentation and natural habitat loss is more pervasive for threatened large-sized species, which already have a greatly reduced population.

Thus, loss of natural vegetation areas through human occupation is one of the greatest threats to terrestrial mammals (Costa et al. 2005). The mammals have important functions in tropical ecosystems (Carvalho et al. 2014), with many of them being efficient seed dispersers (Andreazzi et al. 2009) and plant biomass regulators through restricting the population size of herbivores (Estes et al. 2011). Moreover, many large mammals, particularly carnivores, are considered umbrella species (Roberge & Angelstam 2004). Thus, by conserving such mammals, a large number of other species that may occur in the same natural area are also conserved. In this context, it is relevant to evaluate the occurrence of such mammals in the Atlantic Forest remnants, since these remnants are highly compromised because of their poor connectivity and small size (Ribeiro et al. 2009).

The largest remaining forest cover of the entire eastern Brazilian region is located in São Paulo State (Galindo-Leal & Câmara 2003; Ribeiro et al. 2009). In this state, the environmental protection area (EPA) called Corumbataí-Botucatu-Tejupá belongs to the basin of Capivara River (Jorge 2000). In this EPA, there is an experimental farm composed of fragments of natural vegetation with different disturbance influences. We characterize the community of medium and large-sized mammals in this Atlantic Forest fragment of São Paulo State.

MATERIALS AND METHODS

Study site

The Edgárdia Experimental Farm (EEF) is located in the basin of Capivara River, municipality of Botucatu in São Paulo State (-22.791 t o-22.833 °S & -48.437 to -48.375 °W) (Jorge 2000) (Fig. 1), altitude about 475m and with climate conditions characterized by two different seasons over the year — a rainy season (from September to March) and a dry season (from April to August) (Alves et al. 2012). This farm is part of the Corumbataí-Botucatu-Tejupá EPA and suffers different degrees of fragmentation and disturbance over time (Ortega & Engel 1992) since inside the EEF and its surroundings there are agro-pastoral activities, erosion areas, roads, and buildings (Jorge 2009). Despite this, fragments of natural vegetation represent a considerable area of the EEF and can be used as a refuge for wildlife species such as mammals.

EEF has five fragments of Atlantic Forest, which in total is about 740ha. These fragments are classified as semi-deciduous forest and consist of primary, secondary, and riparian forests. Primary forests were modified by wood-selective extractions, while secondary forests were modified by fires (Ortega & Engel 1992; Jorge & Sartori 2002). It is known that, since 1978, such fragments are intercalated or separated with agriculture crops, pasture, and natural regeneration areas (Jorge & Sartori 2002). More specifically, matrices that stand out inside and/or around the EEF are areas of rice cultivation, orchards, bamboo plantations, asphalted and rural roads, besides rural buildings, areas of bare soil under erosive processes, and pasturelands (Jorge 2009). We performed the study in one of the fragments of the EEF called IB Forest. This fragment is located at the border of the farm (Fig. 2), has about 90.86ha, and belongs to the Instituto de Biociências of the Unesp Campus de Botucatu Faculdade de Medicina (UNESP), Botucatu.

Data collection

The occurrence of medium and large mammals was recorded from footprint tracks on three tracks in the IB Forest. In each track (T), we placed 12 sand plots distributed in three sets. Each set presented four 50cm×50cm sand plots 50m apart (Fig. 3). Plots from

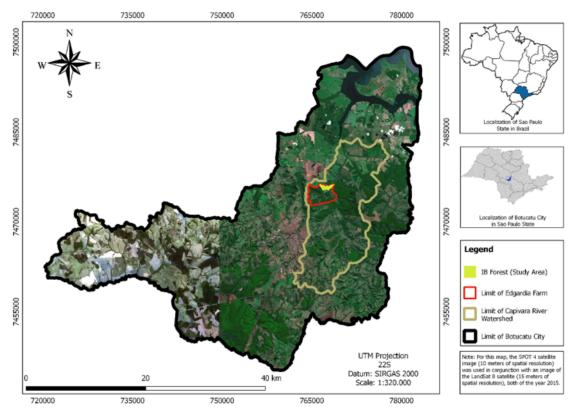


Figure 1. Limits of the municipality of Botucatu, state of São Paulo, highlighting the Capivara River basin and the Edgardia Experimental Farm.

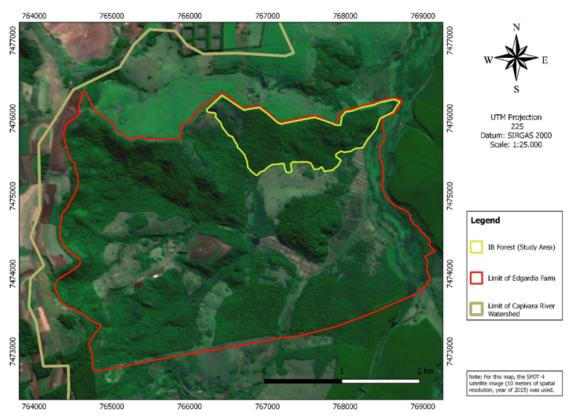


Figure 2. Limits of the Edgardia Experimental Farm and IB Forest (adapted from Google Earth 2018).

the same set were arranged so that they were at least 10m apart, resulting in a quadrangular shape (Fig. 3). Each plot was filled with fine, clear, and wet sand, with an average layer thickness of 3cm. They were delimited with PVC tubes and covered with an extended raffia bag, to assure that the sand mostly remained inside the plot area and that the sand humidity was maintained over time, respectively.

In order to optimize the recording of the mammals in our samples, we offered in each sand plot different kinds of baits to attract them, such as banana, bacon, avocado, sea salt, sardines, corn, pepperoni, and guava. These baits were chosen in relation to their attractiveness; additionally, the fruit selection was based on their lower risk of germination, greater resistance to decay, and portability (Pardini et al. 2003). The baits were separated in equal numbers and were also alternately distributed day after day (Image 1).

We checked sand plots during the dry and wet seasons as well as during transitional periods between them to access possible seasonal variations of mammals' footprints occurrence. We checked the plots every morning on seven consecutive days in April (wet-dry), July (dry), and October (dry-wet) of 2010, and in January (wet) of 2011. Our sample effort was of 252 plots per season.

For the mammals' footprints identification, we used Becker & Dalponte (1991) and Borges & Tomás (2004). To verify the accuracy of the scientific names of registered mammals, we used the nomenclature proposed by Vivo et al. (2011). We used the guide of Emmons & Feer (1997) to classify the recorded mammals as medium or large-sized. Moreover, we consulted two official lists of threatened fauna, the Red List of São Paulo State (MPSP 2014) and the Red List of Brazil (ICMBio 2016) to verify the species' state of extinction risk. We specified trophic categories of all registered taxa following the guides of Robinson & Redford (1986) and Fonseca et al. (1996).

Data analysis

To verify if our sample effort was sufficient to record medium and large mammals, we performed the species accumulation curve. All registered mammal species were included to calculate this curve, which was adjusted by using the nonparametric estimator Mao Tau through Estimates Win 7.5 program (Colwell 2005). We used the rarefaction procedure performing 1,000 randomizations of samples (Colwell & Coddington 1994) to prevent the order in which the species were added along the accumulation curve in having any influence on the results. The cumulative curve tended to stabilize over time (Fig. 4).

Image 1. Plots of sand with various baits used. a - banana, b - sardine, c - corn with peanut butter, d - mixed (mixture of baits to attract any trophic category).

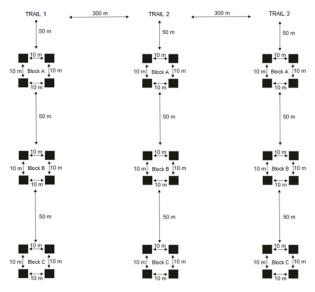


Figure 3. Organization of three tracks with three blocks of four plots (black squares) each and their respective distances in metres (arrows).

RESULTS

We identified mammal species from different trophic categories in each set of sand plots (Table 1). We directly observed or detected any marks of the presence of other animals (lizards and birds) rarely. We identified 10 different mammal taxa — nine of them were detected considering our proposed method (footprinting in sand plots; Image 2), whereas just one was identified on occasion by direct visualization in the study area (Image 3). These 10 taxa were from five different orders: Artiodactyla, Carnivora, Didelphimorphia, Rodentia, and Xenarthra (Table 1).

Alves et al.

Seven taxa were identified at the species level, including two different genera. The footprints most frequently recorded were of *Didelphis* sp., followed by *Dazyprocta azarae* (Lichtenstein, 1823) and *Leopardus pardalis* (Linnaeus, 1758), besides *Tamandua tetradactyla* (Linnaeus, 1758) and *Puma concolor* (Linnaeus, 1771), which were recorded only once (Table 2). From these identified taxa, *Leopardus pardalis* and *Puma concolor* are considered threatened species, while *Sapajus* cf. *nigritus* (Goldfuss, 1809) is considered a near threatened species in the São Palo State (MPSP 2014). Taking into account the national territory red list, *Puma concolor* is considered a vulnerable species (ICMBio 2016).

In relation to seasonal variations on the mammal footprints recordings, the dry season and the period of transition from dry to wet season have the highest frequency of occurrence of different taxa (eight taxa taking into account both seasons), followed by the wet season (five taxa) and the period of transition from wet to dry season (three taxa) (Table 2). Although *Dasypus novemcinctus* (Linnaeus, 1758) and *Eira barbara* (Linnaeus, 1758) were not the most frequently recorded species, as mentioned above, only these species were found in all the seasons (Table 2).

DISCUSSION

Here we demonstrate that at least 10 species of medium and large mammals occur in the IB Forest in Botucatu. Interestingly, among these recorded species, we found one threatened species, *Puma concolor*, and two others, *Leopardus pardalis* and *Sapajus* cf. *nigritus*, considered with some degree of threat at the state and

	Common name	Type of recording ¹	Trophic category ²	Threatened species list ³	
				SP	ICMBio
Artiodactyla Order					
Cervidae Family					
Mazama sp. (Rafinesque, 1817)	Small Brocket	Р	FH	NT	NT
Carnivore Order					
Felidae Family					
Leopardus pardalis (Linnaeus, 1758)	Ocelot	Р	CA	Т	NT
Puma concolor (Linnaeus, 1771)	Puma	Р	CA	Т	VU
Mustelidae Family					
<i>Eira barbara</i> (Linnaeus, 1758)	Тауга	Р	FO	NT	NT
Procyonidae Family					
Nasua nasua (Linnaeus, 1766)	South American Coati	Р	FO	NT	NT
Didelphimorphia Order					
Didelphidae Family					
Didelphis sp. (Linnaeus, 1758)	Brazilian Common Opossum	Р	FO	NT	NT
Primates Order					
Cebidae Family					
Sapajus cf. nigritus (Goldfuss, 1809)	Black-horned Capuchin	V	FO	AT	NT
Rodentia Order					
Dasyproctidae Family					
Dasyprocta azarae (Lichtenstein, 1823)	Azara's Agouti	Ρ	FH	NT	NT
Xenarthra Order					
Dasypodidae Family					
Dasypus novemcinctus (Linnaeus, 1758)	Nine-banded Armadillo	Ρ	IO	NT	NT
Myrmecophagidae Family					
Tamandua tetradactyla (Linnaeus, 1758)	Southern Tamandua	Р	MY	NT	NT

Table 1. Mammals identified in the study area with type of recording, food chain, and category of threat.

¹ Registration Type: P (Footprints in the sand portion), V (direct view); ² trophic categories according to Robinson and Redford (1986) and Fonseca et al. (1996): FO (frugivore-Omnivore), IO (Insectivorous-Omnivore), MY (Myrmecófago), CA (Carnivore) and FH (frugivore-herbivore); ³ Threat Category: NT (Not Threatened), VU (Vulnerable), AT (Almost Threatened) and T (Threatened), in the Reds Lists of the State of São Paulo (2014) and the Chico Mendes Institute for Biodiversity Conservation - Ministry of the Environment (2016).



Image 2. Examples of footprints of mammals detected in the study area. a - *Tamandua tetradactyla*, b - *Leopardus pardalis*, c - *Didelphis* sp., d - *Dasyprocta azarae*.

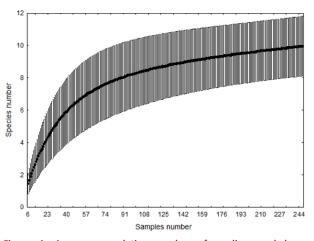


Figure 4. Average cumulative number of medium and large mammalian species with the increase of the sampling effort for sand plots in three tracks, using the Mao Tau estimator and confidence intervals (95%).



Image 3. Direct observation of Black-horned Capuchin *Sapajus* cf. *nigritus* in the study area.

national levels. Such degrees of threat, however, are not considered at the international level for *L. pardalis* and *P. concolor*, which are listed as Least Concern, but only for the endemic *S. nigritus*, which is internationally recognised as Near Threatened (IUCN 2018). Regardless of the international scenario, it is reasonable to emphasize the importance of the conservation of this area for such species that show a decreasing population trend. Moreover, some species were more frequently detected after a period of a year, mostly in the dry season than in the wet season. We discuss possible explanations for these findings below.

Considering that the cumulative curve of species tended to stabilize over time, we assume that our sampling effort by sand plots method was sufficient. The richness of species found in this study is similar with other studies conducted in the Atlantic Forest remnants of São Paulo State, being slightly higher (Dotta 2005) or equivalent (Gheler-Costa et al. 2002; Brocardo et al. 2012; Norris et al. 2012). Despite this, we found a lower richness of species than the majority of studies in the same state (Negrão & Valladares-Pádua 2006; Minami 2010; Siviero & Setz 2011; Alves et al. 2012; Magioli et al. 2014; Reale et al. 2014; Breviglieri et al. 2017). The higher richness in others' studies may have been favoured by increased sampling effort (more months or years of collection), a combination of sand plots with transects, much larger sample plots, or increased area of sampling (larger fragments).

Considering seasonal variations, more taxa were found in the dry season and dry-wet transition period, followed by the rainy season and wet-dry transition period. The fact that the wettest periods showed a low incidence of records may suggest less displacement of these mammals during rainy days, possibly because the search for water was reduced under this condition, though this needs further investigation. Another possibility here is that footprints may have been erased by the rains during the intervals of data recordings.

The taxon with the highest frequency of occurrence was *Didelphis* sp., small mammals that are among the most representative animals in fragmented and disturbed forests (Fonseca 1989). Moreover, this genus includes species that are generalists for habitat and diet resources, thus easily adjusting their populations to the environment (Fonseca & Robinson 1990). Although the most frequently detected footprints were from *Didelphis* sp,

T	Occurrence by season					
Taxon	Wet-dry	Dry	Dry-wet	Wet	Total frequency of occurence	
Cebus cf. nigritus (Goldfuss, 1809)				x	1	
Dasyprocta azarae (Lichtenstein, 1823)	Х	х	х		11	
Dasypus novemcinctus (Linnaeus, 1758)	Х	х	х	x	8	
Didelphis sp. (Linnaeus, 1758)		х	х	x	15	
Eira barbara (Linnaeus, 1758)	х	х	х	x	7	
Leopardus pardalis (Linnaeus, 1758)		х	х		11	
Mazama sp. (Rafinesque, 1817)			х	x	3	
Nasua nasua (Linnaeus, 1766)		х	х		7	
Puma concolor (Linnaeus, 1771)				x	1	
Tamandua tetradactyla (Linnaeus, 1758)		х			1	
Total	3	7	7	6	65	

Table 2. Occurrence of each taxon for seasons and total frequency of occurrence regardless of the season.

X - presence of the species.

such footprints were not observed in all sampling periods. This may indicate that such animals could be transients in this fragment, in contrast with *Dasypus novemcinctus* and *Eira barbara* species that were recorded during all the seasons over the year (Table 2) and that use this fragment probably as a habitat. As we did not individualize our recorded footprints, however, we are not sure about how many individuals were sampled. Thus, these findings should be considered with caution.

On the other hand, the taxa less frequently recorded were Tamandua tetradactyla and Puma concolor. Taking into account that T. tetradactyla is an arboreal animal (Alves et al. 2012), this species is rarely recorded by its footprints; this may explain the reason why this species was recorded only once in our study. Puma concolor was also recorded just once, which is expected considering that these animals are top predators that require large areas for their maintenance, commonly using the fragments as a passage to expand their foraging area (Mazzolli 2010; Magioli et al. 2014). Even with only one recording, the presence of P. concolor in the evaluated area indicates the importance of the IB Forest in contributing for the species maintenance, since it is considered a threatened species in São Paulo State. Besides P. concolor, Leopardus pardalis and Sapajus cf. nigritus recorded in our study are also considered threatened or near threatened species, highlighting the IB Forest's importance and maintenance.

Furthermore, potential common preys of *Puma* concolor were also detected in our study as *Dasypus* novemcinctus, Mazama sp., and Dasyprocta azarae. This suggests that it is also important to conserve fragments as the one studied here not only focusing to protect possible threatened species such as in our case, but also considering

the need to protect species that can be valuable to help maintain top predators such as *P. concolor*. In fact, prey animals are also one of the factors influencing carnivore population size and dynamics (a bottom-up process; Sandell 1989; Laundre & Hernández 2010). Moreover, the occurrence of potential natural common prey species of *P. concolor* in the studied area minimizes the risk of livestock predation, as already clearly demonstrated in the Atlantic Forest (Palmeira et al. 2015).

Even in larger forest fragments of the Brazilian Atlantic Forest, as in the corridor in southern Bahia with 50,000ha, the decline of mammal populations may be evident (Canale et al. 2012). This situation tends to be more aggravated for larger mammals, not only because they require larger areas to live, but as Galetti et al. (2017) reinforce, such species are more affected by hunting. Furthermore, the more recent economic crisis in Brazil may be contributing to defaunation in the largest Atlantic Forest remnants, since around 30% of all forest guards were dismissed from the protected parks in São Paulo State in the last few years (Galetti et al. 2017). In this scenario, considering threatened species that already have their population densities seriously compromised, protective actions should be more intense, including the reduction of fragmentation. Regarding this, Mansourian et al. (2017) recommend restoration across the landscape to connect habitat fragments for threatened species.

One may say that the richness of medium and largesized mammals detected here can be a consequence of the baits used. We assume, however, that such kind of effect was minimized in our study because we changed the type of bait in each sampling unit daily, similar to other studies (Pires & Cademartori 2012; Reale et

al. 2014). Moreover, throughout the study, species of different trophic categories were recorded in each set of plots, thus reinforcing that such kind of bias was prevented. Furthermore, in our study, there were only isolated occurrences of animals that were not medium or large-sized mammals. Thus, such facts demonstrate that the baits used here were suitable for our focus.

CONCLUSION

Based on our findings, we suggest that the IB Forest incorporated in EEF is a refuge for wild mammals, including species with some extinction threat level in the state of São Paulo, such as *Leopardus pardalis*, *Puma concolor*, and *Sapajus* cf. *nigritus*, and also, in Brazil, *Puma concolor*. Since these mammals are subject to anthropogenic influences such as grazing, monocultures, and illegal hunting, we emphasize the importance of monitoring the occurrence of these mammals as well as of the maintenance of forest fragments in the region.

REFERENCES

- Alves, T.R., R.C.B. Fonseca & V.L. Engel (2012). Mamíferos de médio e grande porte e sua relação com o mosaico de habitats na cuesta de Botucatu, Estado de São Paulo, Brasil. Medium and large sized mammalians and their relation to habitat patches at the Botucatu cuesta, state of São Paulo, Brazil. *Iheringia Série Zoologia* 102(2): 150–158; https://doi.org/10.1590/S0073-47212012000200006
- Andreazzi, C., A.S. Pires & F.A.S. Fernandez (2009). Mamíferos e palmeiras neotropicais: interações em paisagens fragmentadas. Interactions of mammals and palms in fragmented neotropical landscapes. *Oecologia Brasiliensis* 13(4): 554–574; https://doi. org/10.4257/oeco.2009.1304.02
- Becker, M. & J.C. Dalponte (1991). Rastros de mamíferos silvestres brasileiros: um guia de campo. Traces of Brazilian wild mammals: a field guide. Editora Universidade de Brasília, Brasília, 180pp.
- Borges, P.A.L. & W.M. Tomás (2004). Guia de rastros e outros vestígios de mamíferos do Pantanal. Guide to footprints and others traces of Pantanal mammals. EMBRAPA Pantanal, Corumbá, 148pp.
- Breviglieri, C.P.B., J.W. Laundré & G.Q. Romero (2017). Effects of puma on the diversity and composition of Neotropical mammals. *Journal of Tropical Ecology* 33(5): 317–326; https://doi.org/10.1017/ S0266467417000293
- Brocardo, C.R., R. Rodarte, R.S. Bueno, L. Culot & M. Galetti (2012). Mamíferos não voadores do Parque Estadual Carlos Botelho, continuum florestal do Paranapiacaba. Non-volant mammals of Carlos Botelho State Park, Paranapiacaba Forest Continuum. *Biota Neotropica* 12(4): 198–208; https://doi.org/10.1590/S1676-06032012000400021
- Canale, G.R., C.A. Peres, C.E. Guidorizzi, C.A.F. Gatto & M.C.M. Kierulff (2012). Pervasive defaunation of forest remnants in a tropical biodiversity hotspot. *PLoS ONE* 7(8): e41671; https://doi. org/10.1371/journal.pone.0041671
- **Chiarello, A.G. (2000).** Density and population size of mammals in remnants of Brazilian Atlantic Forest. *Conservation Biology* 14(6): 1649–1657; https://doi.org/10.1111/j.1523-1739.2000.99071.x
- Colwell, R.K. (2005). EstimateS: Statistical Estimation of Species Richness

and Shared Species from Samples. Available online at https://viceroy. eeb.uconn.edu/estimates/ Accessed on 16 April 2017.

- Colwell, R.K. & J.A. Coddington (1994). Estimating terrestrial biodiversity through extrapolation. *Philosophical Transactions: Biological Sciences* 345(1311): 101–118; https://doi.org/10.1098/rstb.1994.0091
- Costa, L.P., Y.L.R. Leite, S.L. Mendes & A.D. Ditchfield (2005). Conservação de mamíferos no Brasil. Conservation of mammals in Brazil. *Megadiversidade* 1(1): 103–112.
- Carvalho, I.D., R. Oliveira & A.S. Pires (2014). Medium and largesized mammals of the Reserva Ecológica de Guapiaçú, Cachoeiras de Macacu, RJ. *Biota Neotropica* 14(3): 1–9; https://doi. org/10.1590/1676-06032014007414
- Damuth, J. (1981). Population density and body size in mammals. *Nature* 290: 699–700; https://doi.org/10.1038/290699a0
- Dotta, G. (2005). Diversidade de mamíferos de médio e grande porte em relação à paisagem da Bacia do Rio Passa-Cinco, São Paulo. Diversity of medium and large mammals in relation to the landscape of the Passa-Cinco River Basin, São Paulo. M.Sc. Dissertation. Universidade de São Paulo, Piracicaba, 116pp.
- Emmons, L.H. & F. Feer (1997). Neotropical Rainforest Mammals A Field Guide - 2nd Edition. The University of Chicago Press, Chicago, 307pp.
- Estes, J.A., J. Terborgh, J.S. Brashares, M.E. Power, J. Berger, W.J. Bond, S.R. Carpenter, T.E. Essington, R.D. Holt, J.B.C. Jackson, R.J. Marquis, L. Oksanen, T. Oksanen, R.T. Paine, E.K. Pikitch, W.J. Ripple, S.A. Sandin, M. Scheffer, T.W. Schoener, J.B. Shurin, A.R.E. Sinclair, M.E. Soulé, R. Virtanen & D.A. Wardle (2011). Trophic downgrading of planet Earth. *Science* 333(6040): 301–306; https://doi.org/10.1126/ science.1205106
- Fonseca, G.A.B. (1989). Small mammal species diversity in Brazilian tropical primary and secondary forests of different sizes. *Revista Brasileira de Zoologia* 6(3): 381–422; https://doi.org/10.1590/S0101-81751989000300001
- Fonseca, G.A.B. & J.G. Robinson (1990). Forest size and structure: competitive and predatory effects on small mammal communities. *Biological Conservation* 53(4): 265–294; http://doi.org/10.1016/0006-3207(90)90097-9
- Fonseca, G.A.B., G. Hermann, Y.L.R. Leite, R.A. Mittermeier, A.B. Rylands & J.L. Patton (1996). Lista anotada dos mamíferos do Brasil. Annotated list of Brazilian mammals. *Occasional Papers in Conservation Biology* 4(3): 1–38.
- Galetti, M., C.R. Brocardo, R.A. Begotti, L. Hortenci, F. Rocha-Mendes, C.S.S. Bernardo, R.S. Bueno, R. Nobre, R.S. Bovendorp, R.M. Marques, F. Meirelles, S.K. Gobbo, G. Beca, G. Schmaedecke & T. Siqueira (2017). Defaunation and biomass collapse of mammals in the largest Atlantic forest remnant. *Animal Conservation* 20(3): 270– 281; https://doi.org/10.1111/acv.12311
- Galindo-Leal, C. & I.G. Câmara (2003). The Atlantic Forest of South America: Biodiversity Status, Threats and Outlook. Island Press, Washington DC, 488pp.
- Gheler-Costa, C., L.M. Verdade & A.F. Almeida (2002). Mamíferos nãovoadores do campus "Luiz de Queiroz", Universidade de São Paulo, Piracicaba, Brasil. Non-volant mammals of the "Luiz de Queiroz" campus, University of São Paulo, Piracicaba, Brazil. *Revista Brasileira de Zoologia* 19(2): 203–214.
- ICMBio (2016). Red Book of the Brazilian Fauna Threatened Extinction. Livro Vermelho da Fauna Brasileira Ameaçada de Extinção. MMA/ ICMBio, Brasília, 76pp.
- **IUCN (2018).** The IUCN Red List of Threatened Species. Available online at https://www.iucnredlist.org/search?query=Sapajus%20 nigritus&searchType=species. Accessed on 22 July 2018.
- Jorge, L.A.B. (2000). Comportamento de fragmentos de vegetação natural na Bacia do Rio Capivara, em Botucatu/SP. Behavior of fragments of natural vegetation in the Capivara River Basin, Botucatu/ SP. Revista Árvore 24(4): 389–396.
- Jorge, L.A.B. (2009). Soil erosion fragility assessment using an impact model and geographic information system. *Scientia Agricola* 66(5): 658–666; https://doi.org/10.1590/S0103-90162009000500011
- Jorge, L.A.B. & M.S. Sartori (2002). Uso do solo e análise temporal da

ocorrência de vegetação natural na Fazenda Experimental Edgárdia, em Botucatu-SP. Soil use and temporal analysis of natural vegetation in the Experimental Farm Edgárdia, in Botucatu-SP. *Revista Árvore* 26(5): 582–592.

- Laundre, J. & L. Hernández (2010) What we know about Pumas in Latin America, pp76–90. In: Hornoker, M. & S. Negri (eds.). *Cougar, Ecology* and Conservation. University of Chicago Press, Chicago, 760pp.
- Lira, P.K., L.R. Tambosi, R.M. Ewers & J.P. Metzger (2012). Landuse and land-cover change in Atlantic forest landscapes. *Forest Ecology and Management* 278: 80–90; https://doi.org/10.1016/j. foreco.2012.05.008
- Magioli, M., K.M.P.M.B. Ferraz & M.G. Rodrigues (2014). Medium and large-sized mammals of an isolated Atlantic forest remnant, southeast São Paulo State, Brazil. *Check List* 10(4): 850–856; https:// dx.doi.org/10.15560/10.4.850
- Mansourian, S., J.A. Stanturf, M.A.A. Derkyi & V.L. Engel (2017). Forest landscape restoration: increasing the positive impacts of forest restoration or simply the area under tree cover? *Restoration Ecology* 25(2): 178–183; https://doi.org/10.1111/rec.12489
- Mazzolli, M. (2010). Mosaics of exotic forest plantations and native forests as habitat of pumas. *Environmental Management* 46(2): 237– 253; https://doi.org/10.1007/s00267-010-9528-9
- Metzger, J.P. (2009). Conservation issues in the Brazilian Atlantic forest. *Biological Conservation* 142(6): 1138–1140; https://doi. org/10.1016/j.biocon.2008.10.012
- Minami, D. (2010). Caracterização da comunidade de mamíferos silvestres de médio e grande porte em fragmentos de vegetação natural e talhões de eucalipto numa fazenda de reflorestamento em Borebi, SP. TCC monograph. Characterization of the community of medium and large wild mammals in fragments of natural vegetation and eucalyptus stands on a reforestation farm in Borebi, SP. Instituto de Biociências, Universidade Estadual Paulista, Botucatu, 15pp.
- MPSP (2014). Decreto nº 60.133 lista das espécies da fauna silvestre ameaçadas de extinção, as quase ameaçadas. Assembleia Legislativa do Estado de São Paulo, São Paulo, 8pp.
- Myers, N., R.A. Mittermeier, C.G. Mittermeier, G.A.B. Fonseca & J. Kent (2000). Biodiversity hotspots for conservation priorities. *Nature* 403(6772): 853–858; https://doi.org/10.1038/35002501
- Negrão, M.F.F. & C. Valladares-Pádua (2006). Registros de maníferos de maior porte na Reserva Florestal do Morro Grande, São Paulo. Records of mammals of larger size in the Morro Grande Forest Reserve, Sao Paulo. *Biota Neotropica* 6(2): 21–30; https://doi.org/10.1590/S1676-06032006000200006
- Norris, D., J.M. Ramirez, C. Zacchi & M. Galetti (2012). A survey of mid and large bodied mammals in Núcleo Caraguatatuba, Serra do Mar State Park, Brazil. *Biota Neotropica* 12(2): 127–133; https://doi. org/10.1590/S1676-06032012000200013
- Ortega, V.R. & V.L. Engel (1992). Conservação da biodiversidade de remanescentes de Mata Atlântica na região de Botucatu, SP. Biodiversity conservation of remnants of the Atlantic Forest in the region of Botucatu, SP. *Revista do Instituto Florestal* 4(3): 839–852.
- Paglia, A.P., G.A.B. Fonseca, A.B. Rylands, G. Herrmann, L.M.S. Aguiar, A.G. Chiarello, Y.L.R. Leite, L.P. Costa, S. Siciliano, M.C.M. Kierulff, S.L. Mendes, V.C. Tavares, R.A. Mittermeier & J.L. Patton (2012). Lista Anotada dos Mamíferos do Brasil / Annotated Checklist of Brazilian Mammals. 2ª Edição / 2nd Edition. Occasional Papers in Conservation Biology, No. 6. Conservation International, Arlington, VA, 76pp.
- Palmeira, F.B.L., C.T. Trinca & C.M. Haddad (2015). Livestock predation by Puma (*Puma concolor*) in the highlands of a southeastern Brazilian Atlantic forest. *Environmental Management* 56(4): 903–915; https:// doi.org/10.1007/s00267-015-0562-5
- Pardini, R., E.H. Ditt, L. Cullen Jr., C. Bassi & R. Rudran (2003). Levantamento rápido de mamíferos terrestres de médio e grande porte, pp437–479. In: Cullen, L. Jr., R. Rudran & C.V. Padua (eds.). Métodos de Estudos em Biologia da Conservação e Manejo da Vida Silvestre. Methods of Studies in Conservation Biology and Wildlife Management. Editora UFPR, Fundação O Boticário de Proteção à Natureza, Curitiba, 652pp.

- Pires, D.P.S. & C.V. Cademartori (2012). Medium and large sized mammals of a semideciduous forest remnant in southern Brazil. *Biota Neotropica* 12(3): 239–245; https://doi.org/10.1590/S1676-06032012000300023
- Ranta, P., T. Blom, J. Niemela, E. Joensuu & M. Siitonen (1998). The fragmented Atlantic rain forest of Brazil: size, shape and distribution of forest fragments. *Biodiversity and Conservation* 7(3): 385–403; https://doi.org/10.1023/A:1008885813543
- Reale, R., R.C.B. Fonseca & W. Uieda (2014). Medium and large-sized mammals in a private reserve of natural heritage in the Municipality of Jaú, São Paulo, Brazil. *Check List* 10(5): 997–1004; https://doi. org/10.15560/10.5.997
- Ribeiro, M.C., J.P. Metzger, A.C. Martensen, F.J. Ponzoni & M.M. Hirota (2009). The Brazilian Atlantic Forest: how much is left, and how is the remaining forest distributed? Implications for conservation. *Biological Conservation* 142(6): 1141–1153; https://doi.org/10.1016/j. biocon.2009.02.021
- Roberge, J.M. & P. Angelstam (2004). Usefulness of the umbrella species concept as a conservation tool. *Conservation Biology* 18(1): 76–85; https://doi.org/10.1111/j.1523-1739.2004.00450.x
- Robinson J.G. & K.H. Redford (1986). Body size, diet, and population density of neotropical forest mammals. *The American Naturalist* 128(5): 665–680.
- Sandell, M. (1989). The mating tactics and spacing patterns of solitary carnivores, pp164–182. In: Gittleman, J.L. (ed.) Carnivore Behavior, Ecology and Evolution. Cornell University Press, New York, 624pp.
- Siviero, M.C.B. & E.Z.F. Setz (2011). Pegadas de mamíferos em parcelas de areia em fragmentos de vegetação da bacia do ribeirão Anhumas, Campinas, São Paulo. Mammal tracks in sand plots in vegetation fragments of the Anhumas Creek Basin, Campinas, São Paulo. *Revista Instituto Florestal* 23(1): 39–55.
- Tabanez, A.A.J. & V.M. Viana (2000). Patch structure within Brazilian Atlantic forest fragments and implications for conservation. *Biotropica* 32(4B): 925–933.
- Vivo, M., A.P. Carmignotto, R. Gregorin, E. Hingst-Zaher, G.E. lack-Ximenes, M. Miretzki, A.R. Percequillo, M.M. Rollo, R.V. Rossi & V.A. Taddei (2011). Checklist dos mamíferos do Estado de São Paulo, Brasil. Checklist of mammals from São Paulo State, Brazil. *Biota Neotropica* 11(1a): 1–22; https://doi.org/10.1590/S1676-06032011000500007

Portuguese Abstract: O desmatamento e a fragmentação do habitat afetam intensamente mamíferos silvestres de maior porte, que requerem grandes áreas para estabelecer suas populações. Esses mamíferos podem ter importantes funções na estrutura e dinâmica das florestas tropicais, atuando como dispersores de sementes, reguladores de herbivoria e espécies guarda-chuva. Aqui caracterizamos a comunidade de mamíferos silvestres de médio e grande porte em um fragmento de Floresta Estacional Semidecidual, denominado "Floresta do IB" (Instituto de Biociências), na Fazenda Experimental Edgardia, UNESP, Botucatu, SP. Para isso, por meio do estabelecimento de parcelas de areia em três trilhas como método principal. identificamos a ocorrência de nove espécies, além de uma espécie por visualização direta. Algumas delas estão em listas vermelhas: duas como ameaçadas (Leopardus pardalis, Puma concolor) e uma como quase ameaçada (Sapajus cf. nigritus) no Estado de São Paulo, sendo que a Puma concolor é também listada como vulnerável em nível nacional. Assim, enfatizamos a importância deste remanescente como refúgio da vida silvestre, o que torna necessário monitorar a ocorrência desses animais na área e conservar fragmentos similares na região.







The Journal of Threatened Taxa (JoTT) is dedicated to building evidence for conservation globally by publishing peer-reviewed articles online every month at a reasonably rapid rate at www.threatenedtaxa.org. All articles published in JoTT are registered under Creative Commons Attribution 4.0 International License unless otherwise mentioned. JoTT allows allows unrestricted use, reproduction, and distribution of articles in any medium by providing adequate credit to the author(s) and the source of publication.

ISSN 0974-7907 (Online) | ISSN 0974-7893 (Print)

February 2019 | Vol. 11 | No. 3 | Pages: 13251–13418 Date of Publication: 26 February 2019 (Online & Print) DOI: 10.11609/jott.2019.11.3.13251-13418

www.threatenedtaxa.org

Articles

'Non-protected' primates as bushmeat, pets and pests in southeastern Democratic Republic of Congo

– Paul Kaseya Kazaba, Pp. 13251–13260

Diversity, structure and natural history of amphibians in the upper Claro River basin, a buffer zone of the National Natural Park Los Nevados, Central Cordillera of Colombia

– Julián Andrés Rojas-Morales & Mateo Marín-Martínez, Pp. 13261–13277

Communications

Medium and large-sized mammals in an Atlantic Forest fragment of Brazil: recording of threatened species

– Vinícius Nunes Alves, Caroline Marques Maia, Telma Regina Alves & Renata Cristina Batista Fonseca, Pp. 13278–13286

Nuisance behaviors of macaques in Puerto Princesa Subterranean River National Park, Palawan, Philippines

-- Lief Erikson Gamalo, Joselito Baril, Judeline Dimalibot, Augusto Asis, Brian Anas, Nevong Puna & Vachel Gay Paller, Pp. 13287–13294

Current data on the reproduction of Four-horned Antelope *Tetracerus quadricornis* in zoological parks

- Gérard Dubost, Stéphane Labes & Armelle Lutz, Pp. 13295-13303

Characterization of dorsal guard hair of the wild goats and sheep (Bovidae: Caprinae) occurring in the Himalaya and Western Ghats of India

- Manokaran Kamalakannan, Pp. 13304-13309

Rediscovery of the 'extinct' bee *Hesperocolletes douglasi* Michener, 1965 (Colletidae: Colletinae: Paracolletini) in Western Australia and first description of the female

– Juliana Pille Arnold, Mark V. Murphy, Raphael K. Didham & Terry F. Houston, Pp. 13310–13319

Butterflies of the myristica swamp forests of Shendurney Wildlife Sanctuary in the southern Western Ghats, Kerala, India

– Prabhakaran Chandrika Sujitha, Gopal Prasad & Kalesh Sadasivan,
Pp. 13320–13333

Pollination ecology of three ecologically valuable carpetweed herbs, *Mollugo cerviana, M. nudicaulis* and *M. pentaphylla* (Molluginaceae) – Maddala Sulakshana & Aluri Jacob Solomon Raju, Pp. 13334–13349 Sacred groves: a traditional way of conserving plant diversity in West Midnapore District, West Bengal, India – Uday Kumar Sen, Pp. 13350–13359

Review

Media reporting on the protected areas in Maharashtra, India: a thematic analysis

-- Trupthi Narayan & Pankaj Sekhsaria, Pp. 13360-13376

Short Communications

Avian survey in tourist sites near Putao in northern Myanmar – Alexey E. Scopin, Vladimir N. Sotnikov, Dmitry V. Skumatov & Alexey A. Sergeyev, Pp. 13377–13384

New record of Blue-eyed Eastern Spadefoot Toad Leptobrachium bompu (Amphibia: Megophryidae) from Sarpang District in Bhutan – Jigme Tenzin & Jigme Tshelthrim Wangyal, Pp. 13385–13389

New record of Low's Flatfaced Longhorn Beetle Sarothrocera lowii White, 1846 (Coleoptera: Cerambycidae: Lamiinae: Lamiini) in Nagaland, India, along with first-time descriptions of male and female genitalia

 – Kolla Sreedevi, Manisha Sharma & Hemant Vasant Ghate, Pp. 13390–13394

On the rediscovery of Onychomesa susainathani, an emesine bug endemic to India (Heteroptera: Reduviidae: Emesinae) -- Hemant Vasant Ghate & Balasaheb Sarode, Pp. 13395–13401

First record of the callianassid ghost shrimp Neocallichirus jousseaumei (Nobili, 1904) (Decapoda: Axiidea) from India – Imtiyaz Beleem, Paresh Poriya & Bharatsinh Gohil, Pp. 13402–13405

New distribution records of four species of crop wild relatives to India – K. Pradheep, K. Joseph John, G.D. Harish, S.M. Sultan, I. Jaisankar, K. Naveen, S.P. Ahlawat & Manish Kanwat, Pp. 13406–13414

Note

Animal-fungal interactions 3: first report of mycophagy by the African Brush-tailed Porcupine *Atherurus africanus* Gray, 1842 (Mammalia: Rodentia: Hystricidae)

 Todd F. Elliott, Camille Truong, Olivier Séné & Terry W. Henkel, Pp. 13415–13418



Member





Publisher & Host