

The Journal of Threatened Taxa (JoTT) is dedicated to building evidence for conservation globally by publishing peer-reviewed articles online every month at a reasonably rapid rate at www.threatenedtaxa.org. All articles published in JoTT are registered under Creative Commons Attribution 4.0 International License unless otherwise mentioned. JoTT allows allows unrestricted use, reproduction, and distribution of articles in any medium by providing adequate credit to the author(s) and the source of publication.

Journal of Threatened Taxa

Building evidence for conservation globally

www.threatenedtaxa.org

ISSN 0974-7907 (Online) | ISSN 0974-7893 (Print)

NOTE

A NEW DISTRIBUTION RECORD OF THE GALL MIDGE OCTODIPLOSIS BISPINA SHARMA (DIPTERA: CECIDOMYIIDAE) FROM THE WESTERN GHATS OF TAMIL NADU, INDIA

Duraikannu Vasanthakumar, Radheshyam Murlidhar Sharma & Palanisamy Senthilkumar

26 November 2019 | Vol. 11 | No. 14 | Pages: 14906-14907

DOI: 10.11609/jott.4317.11.14.14906-14907





For Focus, Scope, Aims, Policies, and Guidelines visit https://threatenedtaxa.org/index.php/JoTT/about/editorialPolicies#custom-0 For Article Submission Guidelines, visit https://threatenedtaxa.org/index.php/JoTT/about/submissions#onlineSubmissions For Policies against Scientific Misconduct, visit https://threatenedtaxa.org/index.php/JoTT/about/editorialPolicies#custom-2 For reprints, contact <ravi@threatenedtaxa.org>

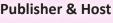
The opinions expressed by the authors do not reflect the views of the Journal of Threatened Taxa, Wildlife Information Liaison Development Society, Zoo Outreach Organization, or any of the partners. The journal, the publisher, the host, and the partners are not responsible for the accuracy of the political boundaries shown in the maps by the authors.

Partner



Member









ISSN 0974-7907 (Online) ISSN 0974-7893 (Print)

PLATINUM OPEN ACCESS



Gall midges are small, inconspicuous flies, but they may be very important in both forest and agro ecosystems. The body of the adult gall midges generally varies from 0.5–3 mm in length but occasionally may be as long as 8mm or less than 0.5mm. They usually have long antennae. The wing veins are reduced in number with only

three or four veins normally present. Tibial spurs are absent. The larvae vary somewhat in their habits but most species are either phytophagous, producing galls on various plants, mycophagous, feeding on fungi, or zoophagous, feeding on invertebrates, especially insects (Skuhrava et al. 1984). While identifying the collections of gall midges of Tamil Nadu State, we came across a gall midge species identified as Octodiplosis bispina Sharma, 1987. Perusal of published works on the gall midges of Tamil Nadu and the Western Ghats (Sharma 2009) revealed that this species has not been reported from these areas earlier and hence the present collection forms a new distribution records (Figure 1). The adults were dissected and mounted on microscope slides in Canada balsam and the specimens were deposited in the National Zoological Collection of WRC, Zoological Survey of India, Entomology Section, Pune, India.

Material examined: Ent 10/179, 2 males, 17.i.2018, collected at light, near Maruthamalai, Coimbatore, Tamil Nadu, coll. D. Vasanthakumar. Ent 10/214, 2 males, 23.v.2018, collected at light, near Courtallam, Tirunelveli District, Tamil Nadu, coll. P. Senthilkumar.

Distribution: Aurangabad (Maharashtra), the Andaman Islands, and Tamil Nadu (this study).

A NEW DISTRIBUTION RECORD OF THE GALL MIDGE OCTODIPLOSIS BISPINA SHARMA (DIPTERA: CECIDOMYIIDAE) FROM THE WESTERN GHATS OF TAMIL NADU, INDIA

Duraikannu Vasanthakumar 10, Radheshyam Murlidhar Sharma 20 & Palanisamy Senthilkumar 30

1.2 Zoological Survey of India, Western Regional Centre, Akurdi, Pune, Maharashtra 411044, India.

³ Department of Genetic Engineering, SRM Institute of Science and Technology, Kattankulathur, Tamilnadu 603203, India.
¹ duraivasanthakumar@gmail.com (corresponding author),
² rmsharma53@yahoo.in, ³ mpsenthilkumar@gmail.com

Diagnostic Characters: Palpi quadriarticulate. Antenna with 2+12 segments, the flagellate antennal segments binodose in male (Image 1A), with long apical stems, enlargements with two whorls of long setae, one on each enlargement, with three whorls of regular circumfila, one on basal and two on apical enlargements; middle whorl shortest; wing, narrow, three times as long as broad (Image 1B); vein R, joining costa a little before the basal ¼ of the wing; vein Rs present, vein R5 reaching wing margin well beyond the apex and interrupting costa at its union, vein Cu forked. Claw, simple on all legs, curved, empodium rudimentary. Genitalia (Image 1C), Gonocoxite, with a median bilobed obtuse lobe, length 2.33 x its maximum thickness; gonostylus slender, curved, gradually tapering towards the tip, ending in tooth. Dorsal plate deeply bilobed, lobes triangular, rounded apically, narrowed medially, aedeagus slender, narrowed medially with a pair of strong, lateral upwardly or downwardly directed spines beyond middle, tip capitate (Sharma 1987).

DOI: https://doi.org/10.11609/jott.4317.11.14.14906-14907

Editor: Anonymity requested.

Date of publication: 26 November 2019 (online & print)

Manuscript details: #4317 | Received 06 June 2018 | Final received 05 July 2019 | Finally accepted 19 October 2019

Citation: Vasanthakumar, D., R.M. Sharma & P. Senthilkumar (2019). A new distribution record of the gall midge Octodiplosis bispina Sharma (Diptera: Cecidomyiidae) from the Western Ghats of Tamil Nadu, India. Journal of Threatened Taxa 11(14): 14906–14907. https://doi.org/10.11609/jott.4317.11.14.14906-14907

Copyright: © Vasanthakumar et al. 2019. Creative Commons Attribution 4.0 International License. JoTT allows unrestricted use, reproduction, and distribution of this article in any medium by adequate credit to the author(s) and the source of publication.

Funding: None.

Competing interests: The author declares no competing interests.



Acknowledgements: Authors are grateful to the Director, Zoological Survey of India, Kolkata for providing the necessary facilities. Thanks are also due to the staff of the Western Regional Centre, ZSI, Pune, for their constant encouragement.

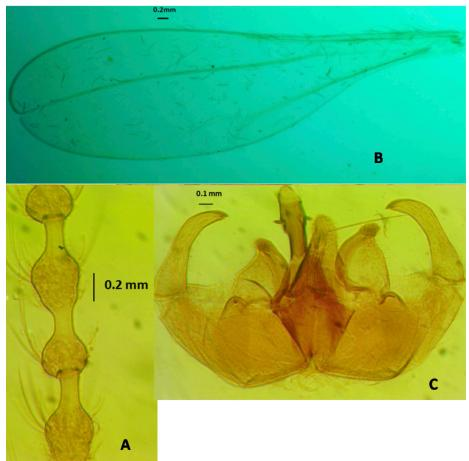


Image 1. Octodiplosis bispina:
A—antennae | B—wing | C—genitalia.
© D. Vasanthakumar.

Skuhrava, M., V. Skuhravy & J.W. Brewer (1984).
Biology of Gall midges, pp. 169–222. In:
Ananthakrishnan, T.N. (ed.). *Biology of Gall Insects*. Oxford & IBH Publishing Co. India, 362pp.
Sharma, R.M. (1987). On a new species of genus *Octodiplosis* Giard (Diptera: Cecidomyiidae)

References

from India. *Geobios new reports* 6: 2–4. **Sharma, R.M. (2009).** Insecta: Diptera: Cecidomyiidae. Zoological Survey of India, Fauna of Tamil Nadu, State Fauna Series 17: 111–113.



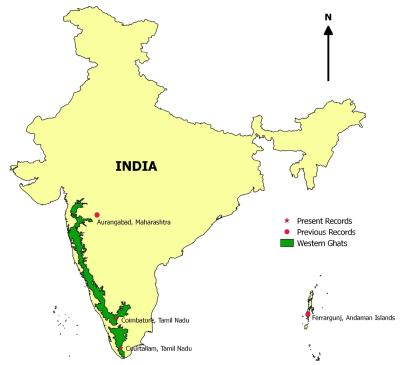


Figure 1. Locality records of Octodiplosis bispina Sharma.





The Journal of Threatened Taxa (JoTT) is dedicated to building evidence for conservation globally by publishing peer-reviewed articles online every month at a reasonably rapid rate at www.threatenedtaxa.org. All articles published in JoTT are registered under Creative Commons Attribution 4.0 International License unless otherwise mentioned. JoTT allows allows unrestricted use, reproduction, and distribution of articles in any medium by providing adequate credit to the author(s) and the source of publication.

ISSN 0974-7907 (Online) | ISSN 0974-7893 (Print)

November 2019 | Vol. 11 | No. 14 | Pages: 14787–14926 Date of Publication: 26 November 2019 (Online & Print) DOI: 10.11609/jott.2019.11.14.14787-14926

www.threatenedtaxa.org

Announcement

The Sally Walker Conservation Fund -- an appeal for support -- P 14787

Communications

Complementary bat (Mammalia: Chiroptera) survey techniques uncover two new country records for Nigeria

– Iroro Tanshi, Anthony Ekata Ogbeibu & Paul Jeremy James Bates, Pp. 14788–14801

Bone fractures in roadkill Northern Tamandua *Tamandua mexicana* (Mammalia: Pilosa: Myrmecophagidae) in Costa Rica

- Randall Arguedas, Elisa C. López & Lizbeth Ovares, Pp. 14802-14807

Barilius torsai (Teleostei: Cypriniformes: Cyprinidae), a new freshwater fish from the Brahmaputra drainage, India

Kavita Kumari, Manas Hoshalli Munivenkatappa, Archana Sinha,
 Simanku Borah & Basanta Kumar Das, Pp. 14808–14815

Butterfly diversity throughout Midnapore urban area in West Bengal, India

– Surjyo Jyoti Biswas, Debarun Patra, Soumyajit Roy, Santosh Kumar Giri, Suman Paul & Asif Hossain, Pp. 14816–14826

Plant and fungi diversity of Devi Pindiyan Valley in Trikuta Hills of northwestern Himalaya, India

– Sajan Thakur, Harish Chander Dutt, Bikarma Singh, Yash Pal Sharma, Nawang Tashi, Rajender Singh Charak, Geeta Sharma, Om Prakash Vidyarthi, Tasir Iqbal, Bishander Singh & Kewal Kumar, Pp. 14827–14844

A checklist of rust fungi from Himachal Pradesh, India

– Ajay Kumar Gautam & Shubhi Avasthi, Pp. 14845–14861

The distribution of blue-green algae (Cyanobacteria) from the paddy fields of Patan and Karad tehsils of Satara District, Maharashtra, India

- Sharada Jagannath Ghadage & Vaneeta Chandrashekhar Karande, Pp. 14862–14869

Short Communications

Cordia diffusa K.C. Jacob, the Kovai Manjack (Boraginaceae): a highly threatened steno-endemic species from Coimbatore City, Tamil Nadu, India – S. Arumugam, K. Sampath Kumar, B. Karthik & V. Ravichandran, Pp. 14870–14875

New distribution records in the orchid flora of Tripura, India

– Arjun Adit, Monika Koul & Rajesh Tandon, Pp. 14876–14885

Notes on the extended distribution of *Humboldtia bourdillonii* (Fabales: Fabaceae), an Endangered tree legume in the Western Ghats, India

- Anoop P. Balan, A.J. Robi & S.V. Predeep, Pp. 14886-14890

Notes

Vertebrate prey handling in the Indian Grey Hornbill *Ocyceros birostris* (Aves: Bucerotiformes: Bucerotidae)

- James A. Fitzsimons, Pp. 14891-14894

Impact of cyclone Fani on the breeding success of sandbar-nesting birds along the Mahanadi River in Odisha, India

- Subrat Debata, Pp. 14895-14898

First record of the micromoth Ethmia lineatonotella (Moore, 1867) (Lepidoptera: Depressariidae: Ethmiinae) from Bhutan

– Jatishwor Singh Irungbam & Meenakshi Jatishwor Irungbam, Pp. 14899–14901

Additional distribution records of the rare Nepal Comma Polygonia c-album agnicula (Moore, 1872) (Insecta: Lepidoptera: Nymphalidae) from Rara National Park, Nepal

– Sanej Prasad Suwal, Biraj Shrestha, Binita Pandey, Bibek Shrestha, Prithivi Lal Nepali, Kaashi Chandra Rokaya & Bimal Raj Shrestha, Pp. 14902–14905

A new distribution record of the gall midge *Octodiplosis bispina* Sharma (Diptera: Cecidomyiidae) from the Western Ghats of Tamil Nadu, India

 – Duraikannu Vasanthakumar, Radheshyam Murlidhar Sharma & Palanisamy Senthilkumar, Pp. 14906–14907

New recruitment of staghorn corals in the Gulf of Mannar the emergence of a resilient coral reef

Koushik Sadhukhan, Ramesh Chatragadda, T. Shanmugaraj & M.V. Ramana Murthy, Pp. 14908–14911

New records of coral diseases in the Persian Gulf

- Parviz Tavakoli-Kolour & Sanaz Hazraty-Kari, Pp. 14912-134913

Crepidium aphyllum (Orchidaceae), a new record from Bhutan

– Kinley Rabgay & Pankaj Kumar, Pp. 14914–14916

Rediscovery, after over a century, of the endemic climbing vine Argyreia lawii (Convolvulaceae) from the Western Ghats of India – Pramod R. Lawand, Rajaram V. Gurav & Vinod B. Shimpale,

Pp. 14917–14920

Linostoma decandrum (Roxb.) Wall. ex Endl. (Thymelaeaceae): an addition to the flora of Andaman Islands, India

– L. Rasingam & K. Karthigeyan, Pp. 14921–14922

On the floral biology and pollination of a rare Twining Liana Sarcolobus carinatus Wall. (Asclepiadoideae: Apocynaceae) in Coringa Mangrove Forest, Andhra Pradesh, India

– A.J. Solomon Raju, Pp. 14923–14926

Publisher & Host







Member

